(Nos. 3956 and 3959) NEW

## **KALETRA™**

(lopinavir/ritonavir) capsules (lopinavir/ritonavir) oral solution

# $R_x$ only

## **DESCRIPTION**

KALETRA (lopinavir/ritonavir) is a co-formulation of lopinavir and ritonavir. Lopinavir is an inhibitor of the HIV protease. As co-formulated in KALETRA, ritonavir inhibits the CYP3A-mediated metabolism of lopinavir, thereby providing increased plasma levels of lopinavir.

Lopinavir is chemically designated as [1S-[1R\*,(R\*), 3R\*, 4R\*]]-N-[4-[[(2,6-dimethylphenoxy)acetyl]amino]-3-hydroxy-5-phenyl-1-(phenylmethyl)pentyl]tetrahydroalpha-(1-methylethyl)-2-oxo-1(2H)-pyrimidineacetamide. Its molecular formula is  $C_{37}H_{48}N_4O_5$ , and its molecular weight is 628.80. Lopinavir has the following structural formula:

Ritonavir is chemically designated as 10-Hydroxy-2-methyl-5-(1-methylethyl)-1- [2-(1-methylethyl)-4-thiazolyl]-3,6-dioxo-8,11-bis(phenylmethyl)-2,4,7,12-tetraazatridecan-13-oic acid, 5-thiazolylmethyl ester, [5S-(5R\*,8R\*,10R\*,11R\*)]. Its molecular formula is  $C_{37}H_{48}N_6O_5S_2$ , and its molecular weight is 720.95. Ritonavir has the following structural formula:

$$H_3C$$
 $CH_3$ 
 $CH_3$ 

Lopinavir is a white to light tan powder. It is freely soluble in methanol and ethanol, soluble in isopropanol and practically insoluble in water.

KALETRA capsules are available for oral administration in a strength of 133.3 mg lopinavir and 33.3 mg ritonavir with the following inactive ingredients: FD&C Yellow No. 6, gelatin, glycerin, oleic acid, polyoxyl 35 castor oil, propylene glycol, sorbitol special, titanium dioxide, and water.

KALETRA oral solution is available for oral administration as 80 mg lopinavir and 20 mg ritonavir per milliliter with the following inactive ingredients: Acesulfame potassium, alcohol, artificial cotton candy flavor, citric acid, glycerin, high fructose corn syrup, Magnasweet-110 flavor, menthol, natural & artificial vanilla flavor, peppermint oil, polyoxyl 40 hydrogenated castor oil, povidone, propylene glycol, saccharin sodium, sodium chloride, sodium citrate, and water.

KALETRA oral solution contains 42.4% alcohol (v/v).

#### **CLINICAL PHARMACOLOGY**

# Microbiology

*Mechanism of action:* Lopinavir, an inhibitor of the HIV protease, prevents cleavage of the Gag-Pol polyprotein, resulting in the production of immature, non-infectious viral particles.

Antiviral activity in vitro: The *in vitro* antiviral activity of lopinavir against laboratory HIV strains and clinical HIV isolates was evaluated in acutely infected lymphoblastic cell lines and peripheral blood lymphocytes, respectively. In the absence of human serum, the mean 50% effective concentration (EC<sub>50</sub>) of lopinavir against five different HIV-1 laboratory strains ranged from 10-27 nM (0.006 – 0.017  $\mu$ g/mL, 1  $\mu$ g/mL = 1.6  $\mu$ M) and ranged from 4-11 nM (0.003 – 0.007  $\mu$ g/mL) against several HIV-1 clinical isolates (n=6). In the presence of 50% human serum, the mean EC<sub>50</sub> of lopinavir against these five laboratory strains ranged from 65 – 289 nM (0.04 – 0.18  $\mu$ g/mL), representing a 7- to 11-fold attenuation. Combination drug activity studies with lopinavir and other protease inhibitors or reverse transcriptase inhibitors have not been completed.

*Resistance:* HIV-1 isolates with reduced susceptibility to lopinavir have been selected *in vitro*. The presence of ritonavir does not appear to influence the selection of lopinavir-resistant viruses *in vitro*.

The selection of resistance to KALETRA in antiretroviral treatment naive patients has not yet been characterized. In Phase II studies of 227 antiretroviral treatment naive and protease inhibitor experienced patients, isolates from 4 of 23 patients with quantifiable (>400 copies/mL) viral RNA following treatment with KALETRA for 12 to 100 weeks displayed significantly reduced susceptibility to lopinavir compared to the corresponding baseline viral isolates. Three of these patients had previously received treatment with a single protease inhibitor (nelfinavir, indinavir, or saquinavir) and one patient had received treatment with multiple protease inhibitors (indinavir, saquinavir and ritonavir). All four of these patients had at least 4 mutations associated with protease inhibitor resistance immediately prior to KALETRA therapy. Following viral rebound, isolates from these patients all contained additional mutations, some of which are recognized to be associated with protease inhibitor resistance. However, there are insufficient data at this time to identify lopinavir-associated mutational patterns in isolates from patients on KALETRA therapy. The assessment of these mutational patterns is under study.

*Cross-resistance - Preclinical Studies:* Varying degrees of cross-resistance have been observed among protease inhibitors. Little information is available on the cross-resistance of viruses that developed decreased susceptibility to lopinavir during KALETRA therapy.

The *in vitro* activity of lopinavir against clinical isolates from patients previously treated with a single protease inhibitor was determined. Isolates that displayed >4-fold reduced susceptibility to nelfinavir (n=13) and saquinavir (n=4), displayed <4-fold reduced susceptibility to lopinavir. Isolates with >4-fold reduced susceptibility to indinavir (n=16) and ritonavir (n=3) displayed a mean of 5.7- and 8.3-fold reduced susceptibility to lopinavir, respectively. Isolates from patients previously treated with two or more protease inhibitors showed greater reductions in susceptibility to lopinavir, as described in the following paragraph.

Clinical Studies - Antiviral activity of KALETRA in patients with previous protease inhibitor therapy. The clinical relevance of reduced in vitro susceptibility to lopinavir has been examined by assessing the virologic response to KALETRA therapy, with respect to baseline viral genotype and phenotype, in 56 NNRTI-naive patients with HIV RNA >1000 copies/mL despite previous therapy with at least two protease inhibitors selected from nelfinavir, indinavir, saquinavir and ritonavir (Study 957). The EC<sub>50</sub> of lopinavir against the 56 baseline viral isolates ranged from 0.5- to 96-fold higher than the EC<sub>50</sub> against wild type HIV. Fifty-five percent of these baseline isolates displayed a >4-fold reduced susceptibility to lopinavir with a mean reduction in lopinavir susceptibility of 27.9-fold.

After 24 weeks of treatment with KALETRA, efavirenz and nucleoside reverse transcriptase inhibitors, plasma HIV RNA ≤400 copies/mL was observed in 93% (27/29) and 65% (15/23) of patients with <10-fold and ≥10-fold reduced susceptibility to lopinavir at baseline, respectively.

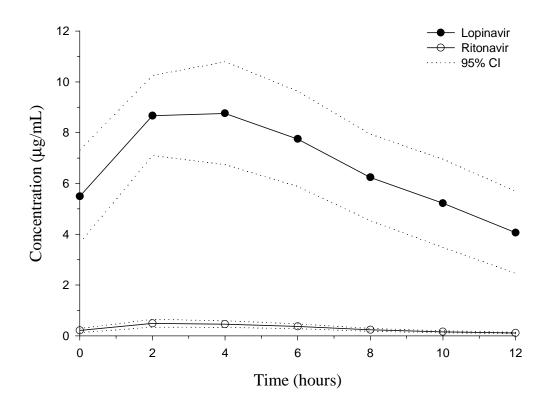
In addition, virologic response was observed in 96% (24/25) of patients whose baseline viral isolates contained up to 5 mutations recognized to be associated with protease inhibitor resistance. Fourteen of those 25 isolates contained mutations at positions 82, 84 and/or 90. Virologic response was observed in 67% (18/27) of patients whose baseline viral isolates contained 6 or more mutations, including those at positions 82, 84 and/or 90 plus multiple other mutations. There are insufficient data at this time to identify lopinavir-associated mutational patterns in isolates from patients on KALETRA therapy. Further studies are needed to assess the association between specific mutational patterns and virologic response rates.

### **Pharmacokinetics**

The pharmacokinetic properties of lopinavir co-administered with ritonavir have been evaluated in healthy adult volunteers and in HIV-infected patients; no substantial differences were observed between the two groups. Lopinavir is essentially completely metabolized by CYP3A. Ritonavir inhibits the metabolism of lopinavir, thereby increasing the plasma levels of lopinavir. Across studies, administration of KALETRA 400/100 mg BID yields mean steady-state lopinavir plasma concentrations 15- to 20-fold higher than those of ritonavir in HIV-infected patients. The plasma levels of ritonavir are less than 7% of those obtained after the ritonavir dose of 600 mg BID. The *in vitro* antiviral EC<sub>50</sub> of lopinavir is approximately 10-fold lower than that of ritonavir. Therefore, the antiviral activity of KALETRA is due to lopinavir.

Figure 1displays the mean steady-state plasma concentrations of lopinavir and ritonavir after KALETRA 400/100 mg BID for 3-4 weeks from a pharmacokinetic study in HIV-infected adult subjects (n=21).

Figure 1
Mean Steady-State Plasma Concentrations with 95% Confidence Intervals (CI) for HIV-Infected Adult Subjects (N = 21)



**Absorption:** In a pharmacokinetic study in HIV-positive subjects (n=21) without meal restrictions, multiple dosing with 400/100 mg KALETRA BID for 3 to 4 weeks produced a mean  $\pm$  SD lopinavir peak plasma concentration ( $C_{max}$ ) of  $9.6\pm4.4~\mu g/mL$ , occurring approximately 4 hours after administration. The mean steady-state trough concentration prior to the morning dose was  $5.5\pm4.0~\mu g/mL$ . Lopinavir AUC over a 12 hour dosing interval averaged  $82.8\pm44.5~\mu g \bullet h/mL$ . The absolute bioavailability of lopinavir coformulated with ritonavir in humans has not been established. Under nonfasting conditions (500 kcal, 25% from fat), lopinavir concentrations were similar following administration of KALETRA co-formulated capsules and liquid. When administered under fasting conditions, both the mean AUC and  $C_{max}$  of lopinavir were 22% lower for the KALETRA liquid relative to the capsule formulation.

Effects of Food on Oral Absorption: Administration of a single 400/100 mg dose of KALETRA capsules with a moderate fat meal (500-682 Kcal, 23 to 25% calories from fat) was associated with a mean increase of 48 and 23% in lopinavir AUC and  $C_{max}$ , respectively, relative to fasting. For KALETRA oral solution, the corresponding increases in lopinavir AUC and  $C_{max}$  were 80 and 54%, respectively. Relative to fasting, administration of KALETRA with a high fat meal (872 Kcal, 56% from fat) increased lopinavir AUC and  $C_{max}$  by 97 and 43%, respectively, for capsules, and 130 and 56%, respectively, for oral solution. To enhance bioavailability and minimize pharmacokinetic variability KALETRA should be taken with food.

**Distribution:** At steady state, lopinavir is approximately 98-99% bound to plasma proteins. Lopinavir binds to both alpha-1-acid glycoprotein (AAG) and albumin; however, it has a higher affinity for AAG. At steady state, lopinavir protein binding remains constant over the range of observed concentrations after 400/100 mg KALETRA BID, and is similar between healthy volunteers and HIV-positive patients.

**Metabolism:** In vitro experiments with human hepatic microsomes indicate that lopinavir primarily undergoes oxidative metabolism. Lopinavir is extensively metabolized by the hepatic cytochrome P450 system, almost exclusively by the CYP3A isozyme. Ritonavir is a potent CYP3A inhibitor which inhibits the metabolism of lopinavir, and therefore increases plasma levels of lopinavir. A <sup>14</sup>C-lopinavir study in humans showed that 89% of the plasma radioactivity after a single 400/100 mg KALETRA dose was due to parent drug. At least 13 lopinavir oxidative metabolites have been identified in man. Ritonavir has been shown to induce metabolic enzymes, resulting in the induction of its own metabolism. Pre-dose lopinavir concentrations decline with time during multiple dosing, stabilizing after approximately 10 to 16 days. **Elimination:** Following a 400/100 mg  $^{14}$ C-lopinavir/ritonavir dose, approximately 10.4  $\pm$ 2.3% and  $82.6 \pm 2.5\%$  of an administered dose of <sup>14</sup>C-lopinavir can be accounted for in urine and feces, respectively, after 8 days. Unchanged lopinavir accounted for approximately 2.2 and 19.8% of the administered dose in urine and feces, respectively. After multiple dosing, less than 3% of the lopinavir dose is excreted unchanged in the urine. The half-life of lopinavir over a 12 hour dosing interval averaged 5-6 hours, and the apparent oral clearance (CL/F) of lopinavir is 6 to 7 L/h.

## **Special Populations:**

Gender, Race and Age: Lopinavir pharmacokinetics have not been studied in elderly patients. No gender related pharmacokinetic differences have been observed in adult patients. No clinically important pharmacokinetic differences due to race have been identified.

<u>Pediatric Patients</u>: The pharmacokinetics of KALETRA 300/75 mg/m<sup>2</sup> BID and 230/57.5 mg/m<sup>2</sup> BID have been studied in a total of 53 pediatric patients, ranging in age from 6 months to 12 years. The 230/57.5 mg/m<sup>2</sup> BID regimen without nevirapine and the 300/75 mg/m<sup>2</sup> BID regimen with nevirapine provided lopinavir plasma concentrations similar to those obtained in adult patients receiving the 400/100 mg BID regimen (without nevirapine).

The lopinavir mean steady-state AUC,  $C_{max}$ , and  $C_{min}$  were  $72.6 \pm 31.1 \, \mu g \bullet h/mL$ ,  $8.2 \pm 2.9$  and  $3.4 \pm 2.1 \, \mu g/mL$ , respectively after KALETRA 230/57.5 mg/m<sup>2</sup> BID without nevirapine (n=12), and were  $85.8 \pm 36.9 \, \mu g \bullet h/mL$ ,  $10.0 \pm 3.3$  and  $3.6 \pm 3.5$ 

μg/mL, respectively after 300/75 mg/m² BID with nevirapine (n=12). The nevirapine regimen was 7 mg/kg BID (3 months to 8 years) or 4 mg/kg BID (>8 years). Renal Insufficiency: Lopinavir pharmacokinetics have not been studied in patients with renal insufficiency; however, since the renal clearance of lopinavir is negligible, a decrease in total body clearance is not expected in patients with renal insufficiency. Hepatic Impairment: Lopinavir is principally metabolized and eliminated by the liver. Although KALETRA has not been studied in patients with hepatic impairment, lopinavir concentrations may be increased in these patients (see PRECAUTIONS). Drug-Drug Interactions: See also CONTRAINDICATIONS, WARNINGS and PRECAUTIONS: Drug Interactions.

KALETRA is an inhibitor of the P450 isoform CYP3A *in vitro*. Coadministration of KALETRA and drugs primarily metabolized by CYP3A may result in increased plasma concentrations of the other drug, which could increase or prolong its therapeutic and adverse effects (see **CONTRAINDICATIONS**).

KALETRA inhibits CYP2D6 *in vitro*, but to a lesser extent than CYP3A. Clinically significant drug interactions with drugs metabolized by CYP2D6 are possible with KALETRA at the recommended dose, but the magnitude is not known. KALETRA does not inhibit CYP2C9, CYP2C19, CYP2E1, CYP2B6 or CYP1A2 at clinically relevant concentrations.

KALETRA has been shown *in vivo* to induce its own metabolism and to increase the biotransformation of some drugs metabolized by cytochrome P450 enzymes and by glucuronidation.

KALETRA is metabolized by CYP3A. Drugs that induce CYP3A activity would be expected to increase the clearance of lopinavir, resulting in lowered plasma concentrations of lopinavir. Although not noted with concurrent ketoconazole, coadministration of KALETRA and other drugs that inhibit CYP3A may increase lopinavir plasma concentrations.

Drug interaction studies were performed with KALETRA and other drugs likely to be co-administered and some drugs commonly used as probes for pharmacokinetic interactions. The effects of co-administration of KALETRA on the AUC,  $C_{max}$  and  $C_{min}$  are summarized in Table 1 (effect of other drugs on lopinavir) and Table 2 (effect of KALETRA on other drugs). The effects of other drugs on ritonavir are not shown since they generally correlate with those observed with lopinavir (if lopinavir concentrations are decreased, ritonavir concentrations are decreased) unless otherwise indicated in the table footnotes. For information regarding clinical recommendations, see Table 6 in **PRECAUTIONS**.

Table 1: Drug Interactions: Pharmacokinetic Parameters for Lopinavir in the Presence of the Co-administered Drug

(See Precautions, Table 6 for Recommended Alterations in Dose or Regimen)

Co-administered				Ratio (with/without co-administered drug) of Lopinavir Pharmacokinetic Parameters (90%			
Drug	administered Drug KALETRA (mg) (mg)		n	CI); No Effect = 1.00		neters (90%	
				C <sub>max</sub>	AUC	C <sub>min</sub>	
Amprenavir <sup>1</sup>	450 BID, 5 d 750 BID, 5 d	400/100 BID, 22 d	12 10	0.89 (0.83, 0.95)	0.85 (0.81, 0.90)	0.81 (0.74, 0.89)	
Atorvastatin	20 QD, 4 d	400/100 BID, 14 d	12	0.90 (0.78, 1.06)	0.90 (0.79, 1.02)	0.92 (0.78, 1.10)	
Efavirenz <sup>2</sup>	600 QHS, 9 d	400/100 BID, 9 d	11, 7*	0.97 (0.78, 1.22)	0.81 (0.64, 1.03)	0.61 (0.38, 0.97)	
Ketoconazole	200 single dose	400/100 BID, 16 d	12	0.89 (0.80, 0.99)	0.87 (0.75, 1.00)	0.75 (0.55, 1.00)	
Nevirapine	200 QD, 14 days; BID, 6 days	400/100 BID, 20 d	5, 9*	0.95 (0.73, 1.25)	0.99 (0.74, 1.32)	1.02 (0.68, 1.53)	
	7 mg/kg or 4 mg/kg QD, 2 wk; BID 1 wk <sup>3</sup>	300/75 mg/m <sup>2</sup> BID, 3 wk	12, 15*	0.86 (0.64, 1.16)	0.78 (0.56, 1.09)	0.45 (0.25, 0.81)	
Pravastatin	20 QD, 4 d	400/100 BID, 14 d	12	0.98 (0.89, 1.08)	0.95 (0.85, 1.05)	0.88 (0.77, 1.02)	
Rifabutin	150 QD, 10 d	400/100 BID, 20 d	14	1.08 (0.97, 1.19)	1.17 (1.04, 1.31)	1.20 (0.96, 1.65)	
Rifampin	600 QD, 10 d	400/100 BID, 20 d	22	0.45 (0.40, 0.51)	0.25 (0.21, 0.29)	0.01 (0.01, 0.02)	
Ritonavir <sup>4</sup>	100 BID, 3-4 wk	400/100 BID, 3-4 wk	8, 21*	1.28 (0.94, 1.76)	1.46 (1.04, 2.06)	2.16 (1.29, 3.62)	

All interaction studies conducted in healthy, HIV-negative subjects unless otherwise indicated.

<sup>&</sup>lt;sup>1</sup> Composite effect of amprenavir 450 and 750 mg Q12h regimens on lopinavir pharmacokinetics.

<sup>&</sup>lt;sup>2</sup> The pharmacokinetics of ritonavir are unaffected by concurrent efavirenz.

<sup>3</sup> Study conducted in HIV-positive pediatric subjects ranging in age from 6 months to 12 years.

<sup>4</sup> Study conducted in HIV-positive adult subjects.

<sup>\*</sup> Parallel group design; n for KALETRA + co-administered drug, n for KALETRA alone.

Table 2: Drug Interactions: Pharmacokinetic Parameters for Co-administered Drug in the Presence of KALETRA

(See Precautions, Table 6 for Recommended Alterations in Dose or Regimen)

(,0 -1	autions, rable o for					•
Co-administered Drug	Dose of Co- administered Drug (mg)	Dose of KALETRA (mg)	n		hout KALETRA) rug Pharmacokin Effect = 1.00	
				C <sub>max</sub>	AUC	C <sub>min</sub>
Amprenavir	450 BID, 5 d	400/100 BID, 22 d	12 10	See text belo	w for discussion of	
	750 BID, 5 d					
Atorvastatin	20 QD, 4 d	400/100 BID, 14 d	12	4.67 (3.35, 6.51)	5.88 (4.69, 7.37)	2.28 (1.91, 2.71)
Efavirenz	600 QHS, 9 d	400/100 BID, 9 d	11, 12*	0.91 (0.72, 1.15)	0.84 (0.62, 1.15)	0.84 (0.58, 1.20)
Ethinyl Estradiol	35 μg QD, 21 d (Ortho Novum <sup>®</sup> )	400/100 BID, 14 d	12	0.59 (0.52, 0.66)	0.58 (0.54, 0.62)	0.42 (0.36, 0.49)
Indinavir	600 single dose	400/100 BID, 10 d	11	See text below for discussion of interaction		
Ketoconazole	200 single dose	400/100 BID, 16 d	12	1.13 (0.91, 1.40)	3.04 (2.44, 3.79)	N/A
Methadone	5 single dose	400/100 BID, 10 d	11	0.55 (0.48, 0.64)	0.47 (0.42, 0.53)	N/A
Nevirapine	200 QD, 14 d; BID, 6 d	400/100 BID, 20 d	5, 6*	1.05 (0.72, 1.52)	1.08 (0.72, 1.64)	1.15 (0.71, 1.86)
Norethindrone	1 QD, 21 d (Ortho Novum <sup>®</sup> )	400/100 BID, 14 d	12	0.84 (0.75, 0.94)	0.83 (0.73, 0.94)	0.68 (0.54, 0.85)
Pravastatin	20 QD, 4 d	400/100 BID, 14 d	12	1.26 (0.87, 1.83)	1.33 (0.91, 1.94)	N/A
Rifabutin	300 QD, 10 d; 150 QD, 10 d	400/100 BID, 10 d	12	2.12 (1.89, 2.38)	3.03 (2.79, 3.30)	4.90 (3.18, 5.76)
25-0-desacetyl rifabutin				23.6 (13.7, 25.3)	47.5 (29.3, 51.8)	94.9 (74.0, 122)
Rifabutin + 25-O-desacetyl rifabutin <sup>1</sup>				3.46 (3.07, 3.91)	5.73 (5.08, 6.46)	9.53 (7.56, 12.01)
Saquinavir	800 single dose	400/100 BID, 10 d	11	See text below	w for discussion of	of interaction.

All interaction studies conducted in healthy, HIV-negative subjects unless otherwise indicated.

<sup>&</sup>lt;sup>1</sup> Effect on the dose-normalized sum of rifabutin parent and 25-O-desacetyl rifabutin active metabolite.

<sup>\*</sup> Parallel group design; n for KALETRA + co-administered drug, n for co-administered drug alone. N/A =not available.

Effect of KALETRA on other Protease Inhibitors (PIs): The pharmacokinetics of single-dose indinavir and saquinavir, and multiple-dose amprenavir obtained in healthy subjects after at least 10 days of KALETRA 400/100 mg BID were compared to historical data in HIV-infected subjects (refer to Table 2 for information on study design and doses). Because of the limitations in the study design and the use of comparisons between healthy and HIV infected subjects, it is not possible to recommend definitive dosing recommendations. However, based on these comparisons, amprenavir 750 mg BID and indinavir 600 mg BID, when co-administered with KALETRA 400/100 mg BID, may produce a similar AUC, lower C<sub>max</sub>, and higher C<sub>min</sub> compared to their respective established clinical dosing regimens. Saquinavir 800 mg BID, when coadministered with KALETRA 400/100 mg BID, may produce a similar AUC and higher C<sub>min</sub> to its respective established clinical dosing regimen (no comparative information regarding  $C_{max}$ ). The clinical significance of the lower  $C_{max}$  and higher  $C_{min}$  is unknown. Appropriate doses of amprenavir, indinavir and saguinavir in combination with KALETRA with respect to safety and efficacy have not been established (see **PRECAUTIONS** – Table 6).

### INDICATIONS AND USAGE

KALETRA is indicated in combination with other antiretroviral agents for the treatment of HIV-infection. This indication is based on analyses of plasma HIV RNA levels and CD4 cell counts in a controlled study of KALETRA of 24 weeks duration and in smaller uncontrolled dose-ranging studies of KALETRA of 72 weeks duration. At present, there are no results from controlled trials evaluating the effect of KALETRA on clinical progression of HIV.

## **Description of Clinical Studies**

## **Patients Without Prior Antiretroviral Therapy**

<u>Study 863: KALETRA BID + stavudine + lamivudine compared to nelfinavir TID + stavudine + lamivudine</u>

Study 863 is an ongoing, randomized, double-blind, multicenter trial comparing treatment with KALETRA (400/100 mg BID) plus stavudine and lamivudine versus nelfinavir (750 mg TID) plus stavudine and lamivudine in 653 antiretroviral treatment naive patients. Patients had a mean age of 38 years (range: 19 to 84), 57% were Caucasian, and 80% were male. Mean baseline CD4 cell count was 259 cells/mm<sup>3</sup> (range: 2 to 949 cells/mm<sup>3</sup>) and mean baseline plasma HIV-1 RNA was 4.9 log<sub>10</sub> copies/mL (range: 2.6 to 6.8 log<sub>10</sub> copies/mL).

The percent of patients with HIV RNA <400 copies/mL and outcomes of patients through 24 weeks are summarized in Figure 2 and Table 3, respectively.

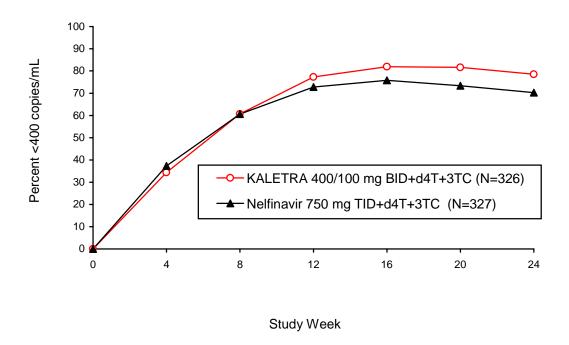


Figure 2: Virologic Response Through 24 Weeks (Study 863)

Table 3: Outcomes of Randomized Treatment Through Week 24 - (Study 863)

Outcome	KALETRA (400/100mg BID) + d4T + 3TC N=326	NELFINAVIR (750mg TID) + d4T + 3TC N=327
HIV RNA <400 copies/mL	79%	70%
HIV RNA >400 copies/mL	8%	16%
Discontinued due to KALETRA or nelfinavir adverse		
event*	2%	2%
Discontinued due to other adverse event*	2%	1%
Other**	8%	7%
Missing HIV RNA Level	2%	2%

<sup>\*</sup>Includes laboratory abnormalities leading to discontinuation

In the KALETRA arm, the proportion <400 copies/mL for patients with baseline HIV RNA >100,000 copies/mL (78%) was similar to that for patients with baseline HIV RNA <100,000 copies/mL (81%).

Through 24 weeks of therapy, the proportion of patients with HIV RNA <50 copies/mL was 65% in the KALETRA arm and 60% in the nelfinavir arm.

Through 24 weeks of therapy, the mean increase from baseline in CD4 cell count was 154 cells/mm<sup>3</sup> for the KALETRA arm and 150 cells/mm<sup>3</sup> for the nelfinavir arm.

Four patients in the KALETRA arm and 6 patients in the nelfinavir arm experienced a new CDC Class C event following at least one week of treatment, including 3 patients in each arm who achieved HIV RNA <400 copies/mL at 24 weeks.

<sup>\*\*</sup>Lost to follow up, noncompliance, or consent withdrawn

## Study 720: KALETRA BID + stavudine + lamivudine

Study 720 is an ongoing, randomized, blinded, multicenter trial evaluating treatment with KALETRA at three dose levels (Group I: 200/100 mg BID and 400/100 mg BID; Group II: 400/100 mg BID and 400/200 mg BID) plus lamivudine (150 mg BID) and stavudine (40 mg BID) in 100 patients. All patients were converted to open-label KALETRA at the 400/100 mg BID dose between weeks 48 and 72 of the study. Patients had a mean age of 35 years (range: 21 to 59), 70% were Caucasian, and 96% were male. Mean baseline CD4 cell count was 338 cells/mm³ (range: 3 to 918 cells/mm³) and mean baseline plasma HIV-1 RNA was 4.9 log<sub>10</sub> copies/mL (range: 3.3 to 6.3 log<sub>10</sub> copies/mL).

Through 72 weeks of treatment, the proportion of patients with HIV RNA < 400 (<50) copies/mL was 80% (78%) and the mean increase from baseline in CD4 cell count was 256 cells/mm<sup>3</sup> for the 51 patients originally randomized to the 400/100 mg dose of KALETRA. At 72 weeks, 13 patients (13%) had discontinued the study for any reason. Four discontinuations (4%) were secondary to adverse events or laboratory abnormalities, and one of these discontinuations (1%) was attributed to a KALETRA adverse event.

# **Patients with Prior Antiretroviral Therapy**

Study 765: KALETRA BID + nevirapine + NRTIs

Study 765 is an ongoing, randomized, blinded, multicenter trial evaluating treatment with KALETRA at two dose levels (400/100 mg BID and 400/200 mg BID) plus nevirapine (200 mg BID) and two NRTIs in 70 single protease inhibitor experienced, non-nucleoside reverse transcriptase inhibitor (NNRTI) naive patients. Patients had a mean age of 40 years (range 22-66), were 73% Caucasian, and were 90% male. Mean baseline CD4 cell count was 372 cells/mm³ (range 72 to 807 cells/ $\mu$ L) and mean baseline plasma HIV-1 RNA was 4.0 log<sub>10</sub> copies/mL (range 2.9 to 5.8 log<sub>10</sub> copies/mL).

Through 72 weeks of treatment, the proportion of patients with HIV RNA < 400 (<50) copies/mL was 75% (58%) and the mean increase from baseline in CD4 cell count was 174 cells/mm<sup>3</sup> for the 36 patients receiving the 400/100 mg dose of KALETRA. At 72 weeks, 13 patients (19%) had discontinued the study for any reason. Six discontinuations (9%) were secondary to adverse events or laboratory abnormalities, and three of these discontinuations (4%) were attributed to KALETRA adverse events.

## **CONTRAINDICATIONS**

KALETRA is contraindicated in patients with known hypersensitivity to any of its ingredients, including ritonavir.

Co-administration of KALETRA is contraindicated with drugs that are highly dependent on CYP3A or CYP2D6 for clearance and for which elevated plasma concentrations are associated with serious and/or life-threatening events. These drugs are listed in Table 4.

Ta	ble	4:	Drugs	That	Are	Contra	aind	icated	With	KAL	ETRA

Drug Class	Drugs Within Class That Are Contraindicated With		
	KALETRA		
Antiarrhythmics Flecainide, Propafenone			
Antihistamines	Astemizole, Terfenadine		
Ergot Derivatives	Dihydroergotamine, Ergonovine, Ergotamine,		
	Methylergonovine		
GI motility agent	Cisapride		
Neuroleptic	Pimozide		
Sedative/hypnotics	Midazolam, Triazolam		

#### WARNINGS

**ALERT: Find out about drugs that should not be taken with KALETRA.** This statement is included on the product's bottle label.

## **Drug Interactions**

KALETRA is an inhibitor of the P450 isoform CYP3A. Co-administration of KALETRA and drugs primarily metabolized by CYP3A or CYP2D6 may result in increased plasma concentrations of the other drug that could increase or prolong its therapeutic and adverse effects (see Pharmacokinetics: Drug-Drug Interactions, CONTRAINDICATIONS – Table 4: Drugs That Are Contraindicated With KALETRA, PRECAUTIONS – Table 5: Drugs That Should Not Be Coadministered With KALETRA and Table 6: Established and Other Potentially Significant Drug Interactions).

Particular caution should be used when prescribing sildenafil in patients receiving KALETRA. Co-administration of KALETRA with sildenafil is expected to substantially increase sildenafil concentrations and may result in an increase in sildenafil-associated adverse events including hypotension, syncope, visual changes and prolonged erection (see **PRECAUTIONS: Drug Interactions** and the complete prescribing information for sildenafil.)

Concomitant use of KALETRA with lovastatin or simvastatin is not recommended. Caution should be exercised if HIV protease inhibitors, including KALETRA, are used concurrently with other HMG-CoA reductase inhibitors that are also metabolized by the CYP3A4 pathway (e.g., atorvastatin or cerivastatin). The risk of myopathy, including rhabdomyolysis may be increased when HIV protease inhibitors, including KALETRA, are used in combination with these drugs.

Concomitant use of KALETRA and St. John's wort (hypericum perforatum), or products containing St. John's wort, is not recommended. Co-administration of protease inhibitors, including KALETRA, with St. John's wort is expected to substantially decrease protease inhibitor concentrations and may result in sub-optimal levels of lopinavir and lead to loss of virologic response and possible resistance to lopinavir or to the class of protease inhibitors.

### **Pancreatitis**

Pancreatitis has been observed in patients receiving KALETRA therapy, including those who developed marked triglyceride elevations. In some cases, fatalities have been observed. Although a causal relationship to KALETRA has not been established, marked triglyceride elevations is a risk factor for development of pancreatitis (see

**PRECAUTIONS** – Lipid Elevations). Patients with advanced HIV disease may be at

increased risk of elevated triglycerides and pancreatitis, and patients with a history of pancreatitis may be at increased risk for recurrence during KALETRA therapy.

Pancreatitis should be considered if clinical symptoms (nausea, vomiting, abdominal pain) or abnormalities in laboratory values (such as increased serum lipase or amylase values) suggestive of pancreatitis should occur. Patients who exhibit these signs or symptoms should be evaluated and KALETRA and/or other antiretroviral therapy should be suspended as clinically appropriate. Diabetes Mellitus/Hyperglycemia

New onset diabetes mellitus, exacerbation of pre-existing diabetes mellitus, and hyperglycemia have been reported during postmarketing surveillance in HIV-infected patients receiving protease inhibitor therapy. Some patients required either initiation or dose adjustments of insulin or oral hypoglycemic agents for treatment of these events. In some cases, diabetic ketoacidosis has occurred. In those patients who discontinued protease inhibitor therapy, hyperglycemia persisted in some cases. Because these events have been reported voluntarily during clinical practice, estimates of frequency cannot be made and a causal relationship between protease inhibitor therapy and these events has not been established.

#### **PRECAUTIONS**

# **Hepatic Impairment and Toxicity**

KALETRA is principally metabolized by the liver; therefore, caution should be exercised when administering this drug to patients with hepatic impairment, because lopinavir concentrations may be increased. Patients with underlying hepatitis B or C or marked elevations in transaminases prior to treatment may be at increased risk for developing further transaminase elevations.

### Resistance/Cross-resistance

Various degrees of cross-resistance among protease inhibitors have been observed. The effect of KALETRA therapy on the efficacy of subsequently administered protease inhibitors is under investigation (see **MICROBIOLOGY**).

## Hemophilia

There have been reports of increased bleeding, including spontaneous skin hematomas and hemarthrosis, in patients with hemophilia type A and B treated with protease inhibitors. In some patients additional factor VIII was given. In more than half of the reported cases, treatment with protease inhibitors was continued or reintroduced. A causal relationship between protease inhibitor therapy and these events has not been established.

#### Fat Redistribution

Redistribution/accumulation of body fat including central obesity, dorsocervical fat enlargement (buffalo hump), peripheral wasting, breast enlargement, and "cushingoid appearance" have been observed in patients receiving antiretroviral therapy. The mechanism and long-term consequences of these events are currently unknown. A causal relationship has not been established.

## **Lipid Elevations**

Treatment with KALETRA has resulted in large increases in the concentration of total cholesterol and triglycerides (see **ADVERSE REACTIONS** – Table 8). Triglyceride and cholesterol testing should be performed prior to initiating KALETRA therapy and at

periodic intervals during therapy. Lipid disorders should be managed as clinically appropriate. See **PRECAUTIONS Table 6: Established and Other Potentially Significant Drug Interactions** for additional information on potential drug interactions with KALETRA and HMG-CoA reductase inhibitors.

#### **Information for Patients**

A statement to patients and health care providers is included on the product's bottle label: "ALERT: Find out about drugs that should NOT be taken with KALETRA." A Patient Package Insert (PPI) for KALETRA is available for patient information.

Patients should be told that sustained decreases in plasma HIV RNA have been associated with a reduced risk of progression to AIDS and death. Patients should remain under the care of a physician while using KALETRA. Patients should be advised to take KALETRA and other concomitant antiretroviral therapy every day as prescribed. KALETRA must always be used in combination with other antiretroviral drugs. Patients should not alter the dose or discontinue therapy without consulting with their doctor. If a dose of KALETRA is missed patients should take the dose as soon as possible and then return to their normal schedule. However, if a dose is skipped the patient should not double the next dose.

Patients should be informed that KALETRA is not a cure for HIV infection and that they may continue to develop opportunistic infections and other complications associated with HIV disease. The long-term effects of KALETRA are unknown at this time. Patients should be told that there are currently no data demonstrating that therapy with KALETRA can reduce the risk of transmitting HIV to others through sexual contact.

KALETRA may interact with some drugs; therefore, patients should be advised to report to their doctor the use of any other prescription, non-prescription medication or herbal products, particularly St. John's wort.

Patients taking didanosine should take didanosine one hour before or two hours after KALETRA.

Patients receiving sildenafil should be advised that they may be at an increased risk of sildenafil-associated adverse events including hypotension, visual changes, and sustained erection, and should promptly report any symptoms to their doctor.

Patients receiving estrogen-based hormonal contraceptives should be instructed that additional or alternate contraceptive measures should be used during therapy with KALETRA.

KALETRA should be taken with food to enhance absorption.

Patients should be informed that redistribution or accumulation of body fat may occur in patients receiving antiretroviral therapy including protease inhibitors and that the cause and long-term health effects of these conditions are not known at this time.

## **Drug Interactions**

KALETRA is an inhibitor of CYP3A (cytochrome P450 3A) both *in vitro* and *in vivo*. Co-administration of KALETRA and drugs primarily metabolized by CYP3A (e.g., dihydropyridine calcium channel blockers, HMG-CoA reductase inhibitors, immunosuppressants and sildenafil) may result in increased plasma concentrations of the other drugs that could increase or prolong their therapeutic and adverse effects (see **Table 6: Established and Other Potentially Significant Drug Interactions**). Agents that are extensively metabolized by CYP3A and have high first pass metabolism appear to be the

most susceptible to large increases in AUC (>3-fold) when co-administered with KALETRA.

KALETRA inhibits CYP2D6 *in vitro*, but to a lesser extent than CYP3A. Clinically significant drug interactions with drugs metabolized by CYP2D6 are possible with KALETRA at the recommended dose, but the magnitude is not known. KALETRA does not inhibit CYP2C9, CYP2C19, CYP2E1, CYP2B6 or CYP1A2 at clinically relevant concentrations.

KALETRA has been shown *in vivo* to induce its own metabolism and to increase the biotransformation of some drugs metabolized by cytochrome P450 enzymes and by glucuronidation.

KALETRA is metabolized by CYP3A. Co-administration of KALETRA and drugs that induce CYP3A may decrease lopinavir plasma concentrations and reduce its therapeutic effect (see **Table 6: Established and Other Potentially Significant Drug Interactions**). Although not noted with concurrent ketoconazole, co-administration of KALETRA and other drugs that inhibit CYP3A may increase lopinavir plasma concentrations.

Drugs that are contraindicated and not recommended for co-administration with KALETRA are included in **Table 5: Drugs That Should Not Be Co-administered With KALETRA**. These recommendations are based on either drug interaction studies or predicted interactions due to the expected magnitude of interaction and potential for serious events or loss of efficacy.

Table 5: Drugs That Should Not Be Co-administered With KALETRA

Drug Class: Drug Name	Clinical Comment			
Antiarrhythmics:	CONTRAINDICATED due to potential for serious and/or life threatening			
flecainide, propafenone	reactions such as cardiac arrhythmias.			
Antihistamines:	CONTRAINDICATED due to potential for serious and/or life-threatening			
astemizole, terfenadine	reactions such as cardiac arrhythmias.			
Antimycobacterial:	May lead to loss of virologic response and possible resistance to KALETRA			
rifampin	or to the class of protease inhibitors or other co-administered antiretroviral			
_	agents.			
Ergot Derivatives:	CONTRAINDICATED due to potential for serious and/or life-threatening			
dihydroergotamine,	reactions such as acute ergot toxicity characterized by peripheral vasospasm			
ergonovine, ergotamine,	and ischemia of the extremities and other tissues.			
methylergonovine				
GI Motility Agent:	CONTRAINDICATED due to potential for serious and/or life-threatening			
cisapride	reactions such as cardiac arrhythmias.			
Herbal Products:	May lead to loss of virologic response and possible resistance to KALETRA			
St. John's wort (hypericum	or to the class of protease inhibitors.			
perforatum)				
HMG-CoA Reductase	Potential for serious reactions such as risk of myopathy including			
Inhibitors:	rhabdomyolysis.			
lovastatin, simvastatin				
Neuroleptic:	CONTRAINDICATED due to the potential for serious and/or life-			
pimozide	threatening reactions such as cardiac arrhythmias.			
Sedative/Hypnotics:	CONTRAINDICATED due to potential for serious and/or life-threatening			
midazolam, triazolam	reactions such as prolonged or increased sedation or respiratory depression.			

# Table 6: Established and Other Potentially Significant Drug Interactions: Alteration in Dose or Regimen May Be Recommended Based on Drug Interaction Studies or Predicted Interaction

(See CLINICAL PHARMACOLOGY for Magnitude of Interaction, Tables 1 and 2)

Concomitant Drug	Effect on	Clinical Comment
Class: Drug Name	<b>Concentration of</b>	
	lopinavir or	
	Concomitant Drug	
	HIV-Antiviral	Agents
Non-nucleoside	↓ Lopinavir	A dose increase of KALETRA to 533/133 mg
Reverse	Lopinavii	(4 capsules or 6.5 mL) twice daily taken with
Transcriptase		food should be considered when used in
Inhibitors:		combination with efavirenz or nevirapine in
efavirenz*,		patients where reduced susceptibility to
nevirapine*		
nevirapine.		lopinavir is clinically suspected (by treatment
		history or laboratory evidence) (see <b>DOSAGE</b>
		AND ADMINISTRATION).
		NOTE: Efavirenz and nevirapine induce the
		activity of CYP3A and thus have the potential
		to decrease plasma concentrations of other
		protease inhibitors when used in combination
		with KALETRA.
Non-nucleoside	↑ Lopinavir	Appropriate doses of the combination with
Reverse		respect to safety and efficacy have not been
Transcriptase		established.
Inhibitor: delavirdine		
Nucleoside Reverse		It is recommended that didanosine be
Transcriptase		administered on an empty stomach; therefore,
Inhibitor:		didanosine should be given one hour before or
didanosine		two hours after KALETRA (given with food).
HIV-Protease	↑ Amprenavir (Similar	Appropriate doses of the combination with
Inhibitors:	$AUC$ , $\downarrow C_{max}$ , $\uparrow C_{min}$ )	respect to safety and efficacy have not been
amprenavir*,	↑ Indinavir (Similar	established (see CLINICAL
indinavir*,	AUC, $\downarrow C_{\text{max}}$ , $\uparrow C_{\text{min}}$ )	PHARMACOLOGY: Table 2 and Effect of
saquinavir*	↑ Saquinavir (Similar	KALETRA on other Protease Inhibitors (PIs)).
•		` "
HIV-Protease	$AUC, \uparrow C_{min}$	Appropriate desce of additional nitemating in
Inhibitor:	↑ Lopinavir	Appropriate doses of additional ritonavir in
		combination with KALETRA with respect to
ritonavir*	Other Ace	safety and efficacy have not been established.
Antiarrhythmics:	Other Age	
•	↑ Antiarrhythmics	Caution is warranted and therapeutic concentration monitoring is recommended for
amiodarone, bepridil,		
lidocaine (systemic),		antiarrhythmics when co-administered with
and quinidine		KALETRA, if available.
Anticoagulant:		Concentrations of warfarin may be affected. It
warfarin		is recommended that INR (international
A 1	1	normalized ratio) be monitored.
Anticonvulsants:	↓ Lopinavir	Use with caution. KALETRA may be less
carbamazepine,		effective due to decreased lopinavir plasma
phenobarbital,		concentrations in patients taking these agents
phenytoin		concomitantly.
Anti-infective:	↑ Clarithromycin	For patients with renal impairment, the
clarithromycin		following dosage adjustments should be
		considered:

		1 age 17 61 30
Antifungals: ketoconazole*, itraconazole	↑ Ketoconazole ↑ Itraconazole	<ul> <li>For patients with CL<sub>CR</sub> 30 to 60 mL/min the dose of clarithromycin should be reduced by 50%.</li> <li>For patients with CL<sub>CR</sub> &lt;30 mL/min the dose of clarithromycin should be decreased by 75%.</li> <li>No dose adjustment for patients with normal renal function is necessary.</li> <li>High doses of ketoconazole or itraconazole (&gt;200 mg/day) are not recommended.</li> </ul>
Antimycobacterial: rifabutin*	↑ Rifabutin and rifabutin metabolite	Dosage reduction of rifabutin by at least 75% of the usual dose of 300 mg/day is recommended (i.e., a maximum dose of 150 mg every other day or three times per week). Increased monitoring for adverse events is warranted in patients receiving the combination. Further dosage reduction of rifabutin may be necessary.
Antiparasitic: atovaquone Calcium Channel Blockers, Dihydropyridine: e.g., felodipine, nifedipine, nicardipine		Clinical significance is unknown; however, increase in atovaquone doses may be needed.  Caution is warranted and clinical monitoring of patients is recommended.
Corticosteroid: Dexamethasone	↓ Lopinavir	Use with caution. KALETRA may be less effective due to decreased lopinavir plasma concentrations in patients taking these agents concomitantly.
Disulfiram/metronid- azole		KALETRA oral solution contains alcohol, which can produce disulfiram-like reactions when co-administered with disulfiram or other drugs that produce this reaction (e.g., metronidazole).
Erectile Dysfunction Agent: sildenafil	↑ Sildenafil	Use with caution at reduced doses of 25 mg every 48 hours with increased monitoring for adverse events.
HMG-CoA Reductase Inhibitors: atorvastatin*, cerivastatin	↑ Atorvastatin ↑ Cerivastatin	Use lowest possible dose of atorvastatin or cerivastatin with careful monitoring, or consider other HMG-CoA reductase inhibitors such as pravastatin or fluvastatin in combination with KALETRA.
Immunosuppresants: cyclosporine, tacrolimus, rapamycin	↑ Immunosuppressants	Therapeutic concentration monitoring is recommended for immunosuppressant agents when co-administered with KALETRA.
Narcotic Analgesic: Methadone*	↓ Methadone	Dosage of methadone may need to be increased when co-administered with KALETRA.
Oral Contraceptive: ethinyl estradiol*	↓ Ethinyl estradiol	Alternative or additional contraceptive measures should be used when estrogen-based oral contraceptives and KALETRA are coadministered.

\* See CLINICAL PHARMACOLGY for Magnitude of Interaction, Tables 1 and 2

## **Other Drugs:**

Drug interaction studies reveal no clinically significant interaction between KALETRA and pravastatin, stavudine or lamivudine.

Based on known metabolic profiles, clinically significant drug interactions are not expected between KALETRA and fluvastatin, dapsone, trimethoprim/sulfamethoxazole, azithromycin, erythromycin, or fluconazole.

Zidovudine and Abacavir: KALETRA induces glucuronidation; therefore, KALETRA has the potential to reduce zidovudine and abacavir plasma concentrations. The clinical significance of this potential interaction is unknown.

# Carcinogenesis, Mutagenesis and Impairment of Fertility

Long-term carcinogenicity studies of KALETRA in animal systems have not been completed.

Carcinogenicity studies in mice and rats have been carried out on ritonavir. In male mice, at levels of 50, 100 or 200 mg/kg/day, there was a dose dependent increase in the incidence of both adenomas and combined adenomas and carcinomas in the liver. Based on AUC measurements, the exposure at the high dose was approximately 4-fold for males that of the exposure in humans with the recommended therapeutic dose (400/100 mg KALETRA BID). There were no carcinogenic effects seen in females at the dosages tested. The exposure at the high dose was approximately 9-fold for the females that of the exposure in humans. In rats dosed at levels of 7, 15 or 30 mg/kg/day there were no carcinogenic effects. In this study, the exposure at the high dose was approximately 0.7-fold that of the exposure in humans with the 400/100 mg KALETRA BID regimen. Based on the exposures achieved in the animal studies, the significance of the observed effects is not known. However, neither lopinavir nor ritonavir was found to be mutagenic or clastogenic in a battery of *in vitro* and *in vivo* assays including the Ames bacterial reverse mutation assay using S. typhimurium and E. coli, the mouse lymphoma assay, the mouse micronucleus test and chromosomal aberration assays in human lymphocytes.

Lopinavir in combination with ritonavir at a 2:1 ratio produced no effects on fertility in male and female rats at levels of 10/5, 30/15 or 100/50 mg/kg/day. Based on AUC measurements, the exposures in rats at the high doses were approximately 0.7-fold for lopinavir and 1.8-fold for ritonavir of the exposures in humans at the recommended therapeutic dose (400/100 mg BID).

## Pregnancy

Pregnancy Category C: No treatment-related malformations were observed when lopinavir in combination with ritonavir was administered to pregnant rats or rabbits. Embryonic and fetal developmental toxicities (early resorption, decreased fetal viability, decreased fetal body weight, increased incidence of skeletal variations and skeletal ossification delays) occurred in rats at a maternally toxic dosage (100/50 mg/kg/day). Based on AUC measurements, the drug exposures in rats at 100/50 mg/kg/day were approximately 0.7-fold for lopinavir and 1.8-fold for ritonavir for males and females that of the exposures in humans at the recommended therapeutic dose (400/100 mg BID). In a peri- and postnatal study in rats, a developmental toxicity (a decrease in survival in pups between birth and postnatal day 21) occurred at 40/20 mg/kg/day and greater.

No embryonic and fetal developmental toxicities were observed in rabbits at a maternally toxic dosage (80/40 mg/kg/day). Based on AUC measurements, the drug exposures in rabbits at 80/40 mg/kg/day were approximately 0.6-fold for lopinavir and 1.0-fold for ritonavir that of the exposures in humans at the recommended therapeutic dose (400/100 mg BID). There are, however, no adequate and well-controlled studies in pregnant women. KALETRA should be used during pregnancy only if the potential benefit justifies the potential risk to the fetus.

Antiretroviral Pregnancy Registry: To monitor maternal-fetal outcomes of pregnant women exposed to KALETRA, an Antiretroviral Pregnancy Registry has been established. Physicians are encouraged to register patients by calling 1-800-258-4263. Nursing Mothers: The Centers for Disease Control and Prevention recommend that HIV-infected mothers not breast-feed their infants to avoid risking postnatal transmission of HIV. Studies in rats have demonstrated that lopinavir is secreted in milk. It is not known whether lopinavir is secreted in human milk. Because of both the potential for HIV transmission and the potential for serious adverse reactions in nursing infants, mothers should be instructed not to breast-feed if they are receiving KALETRA.

### **Geriatric Use**

**Pediatric Use** 

Clinical studies of KALETRA did not include sufficient numbers of subjects aged 65 and over to determine whether they respond differently from younger subjects. In general, appropriate caution should be exercised in the administration and monitoring of KALETRA in elderly patients reflecting the greater frequency of decreased hepatic, renal, or cardiac function, and of concomitant disease or other drug therapy.

The safety and pharmacokinetic profiles of KALETRA in pediatric patients below the age of 6 months have not been established. In HIV-infected patients age 6 months to 12 years, the adverse event profile seen during a clinical trial was similar to that for adult patients. The evaluation of the antiviral activity of KALETRA in pediatric patients in clinical trials is ongoing.

Study 940 is an ongoing open-label, multicenter trial evaluating the pharmacokinetic profile, tolerability, safety and efficacy of KALETRA oral solution containing lopinavir 80 mg/mL and ritonavir 20 mg/mL in 100 antiretroviral naive (44%) and experienced (56%) pediatric patients. All patients were non-nucleoside reverse transcriptase inhibitor naive. Patients were randomized to either 230 mg lopinavir/57.5 mg ritonavir per m² or 300 mg lopinavir/75 mg ritonavir per m². Naive patients also received lamivudine and stavudine. Experienced patients received nevirapine plus up to two nucleoside reverse transcriptase inhibitors.

Safety, efficacy and pharmacokinetic profiles of the two dose regimens were assessed after three weeks of therapy in each patient. After analysis of these data, all patients were continued on the 300 mg lopinavir/75 mg ritonavir per m² dose. Patients had a mean age of 5 years (range 6 months to 12 years) with 14% less than 2 years. Mean baseline CD4 cell count was 838 cells/mm³ and mean baseline plasma HIV-1 RNA was 4.7 log<sub>10</sub> copies/mL.

Through 24 weeks of therapy, the proportion of patients with HIV RNA < 400 copies/mL was 82% for antiretroviral naive patients and 66% for antiretroviral experienced patients. The mean increase from baseline in CD4 cell count was 328

cells/mm<sup>3</sup> for antiretroviral naive and 335 cells/mm<sup>3</sup> for antiretroviral experienced patients treated through 24 weeks. At 24 weeks, one patient (1%) had prematurely discontinued the study. This discontinuation was secondary to an HIV-related event in an antiretroviral experienced patient that was not attributed to a KALETRA adverse event.

Dose selection for patients 6 months to 12 years of age was based on the following results. The  $230/57.5 \text{ mg/m}^2 \text{ BID}$  regimen without nevirapine and the  $300/75 \text{ mg/m}^2 \text{ BID}$  regimen with nevirapine provided lopinavir plasma concentrations similar to those obtained in adult patients receiving the 400/100 mg BID regimen (without nevirapine).

## **ADVERSE REACTIONS**

#### **Adults:**

**Treatment-Emergent Adverse Events:** KALETRA has been studied in 612 patients as combination therapy in Phase I/II and Phase III clinical trials. The most common adverse event associated with KALETRA therapy was diarrhea, which was generally of mild to moderate severity. Rates of discontinuation of randomized therapy due to adverse events were 2.8% in KALETRA and 3.1% in nelfinavir treated patients in Study 863.

Drug related clinical adverse events of moderate or severe intensity in  $\geq 2\%$  of patients treated with combination therapy including KALETRA for up to 24 weeks (Phase III) and for up to 72 weeks (Phase I/II) are presented in Table 7. For other information regarding observed or potentially serious adverse events, please see **WARNINGS** and **PRECAUTIONS**.

Table 7: Percentage of Patients with Treatment-Emergent<sup>1</sup> Adverse Events of Moderate or Severe Intensity Reported in  $\geq 2\%$  of Adult Patients

	An	tiretroviral Naive Patients	3	Protease Inhibitor Experienced Patients	
	Study 863 (	24 Weeks)	Study 720 (72 Weeks)	Phase I/II and Phase III	
	KALETRA 400/100 mg TID + d4T + 3TC (N=326)	Nelfinavir 750 mg TID + d4T + 3TC (N=327)	KALETRA BID <sup>2</sup> + d4T + 3TC (N= 84)	KALETRA BID³ + nevirapine + NRTIs (N= 186)	
Body as a Whole					
Abdominal Pain	3.1%	2.4%	4.8%	1.1%	
Asthenia	3.4%	2.8%	7.1%	5.4%	
Headache	2.5%	1.8%	7.1%	1.6%	
Pain	0.3%	0.0%	2.4%	1.6%	
Digestive System					
Abnormal Stools	0.0%	0.3%	6.0%	1.6%	
Diarrhea	13.8%	14.4%	23.8%	15.1%	
Nausea	6.4%	4.0%	15.5%	2.2%	
Vomiting	2.1%	2.4%	4.8%	1.6%	
Nervous System					
Insomnia	1.5%	1.2%	2.4%	1.1%	
Skin and Appendages					
Rash	0.6%	1.2%	3.6%	2.0%	

Includes adverse events of possible, probable or unknown relationship to study drug.

Includes adverse event data from dose group I (400/100 mg BID only [N=16]) and dose group II (400/100 mg BID [N=35]) and 400/200 mg BID [N=36]). Within dosing groups, moderate to severe nausea of probable/possible relationship to KALETRA occurred at a higher rate in the 400/200 mg dose arm compared to the 400/100 mg dose arm in group II.

Includes adverse event data from patients receiving 400/100 mg BID, 400/200 mg BID, and 533/133 mg BID for 16-72 weeks. All 186 patients received KALETRA in combination with NRTIs and either nevirapine or efavirenz.

Treatment-emergent adverse events occurring in less than 2% of adult patients receiving KALETRA in all phase II/III clinical trials and considered at least possibly related or of unknown relationship to treatment with KALETRA and of at least moderate intensity are listed below by body system.

*Body as a Whole:* Back pain, chest pain, chest pain substernal, chills, drug interaction, drug level increased, face edema, fever, flu syndrome, malaise, and viral infection.

*Cardiovascular System:* Deep vein thrombosis, hypertension, palpitation, thrombophlebitis, and vasculitis.

*Digestive System:* Anorexia, cholecystitis, constipation, dry mouth, dyspepsia, dysphagia, enterocolitis, eructation, esophagitis, fecal incontinence, flatulence, gastritis, gastroenteritis, gastrointestinal disorder, hemorrhagic colitis, increased appetite, pancreatitis, sialadenitis, stomatitis, and ulcerative stomatitis.

Endocrine System: Cushing's syndrome and hypothyroidism.

Hemic and Lymphatic System: Anemia, leukopenia, and lymphadenopathy.

*Metabolic and Nutritional Disorders:* Avitaminosis, dehydration, edema, glucose tolerance decreased, lactic acidosis, obesity, peripheral edema, and weight loss.

Musculoskeletal System: Arthralgia, arthrosis and myalgia.

*Nervous System*: Abnormal dreams, agitation, amnesia, anxiety, ataxia, confusion, depression, dizziness, dyskinesia, emotional lability, encephalopathy, hypertonia, libido decreased, nervousness, neuropathy, paresthesia, peripheral neuritis, somnolence, thinking abnormal, and tremor.

Respiratory System: Bronchitis, dyspnea, lung edema, and sinusitis.

*Skin and Appendages:* Acne, alopecia, dry skin, exfoliative dermatitis, furunculosis, maculopapular rash, nail disorder, pruritis, skin benign neoplasm, skin discoloration, and sweating.

Special Senses: Abnormal vision, eye disorder, otitis media, taste perversion, and tinnitus.

*Urogenital System:* Abnormal ejaculation, gynecomastia, hypogonadism male, kidney calculus, and urine abnormality.

**Laboratory Abnormalities:** The percentages of adult patients treated with combination therapy including KALETRA with Grade 3-4 laboratory abnormalities are presented in Table 8.

Table 8: Grade 3-4 Laboratory Abnormalities Reported in > 2% of Adult Patients

Variable	Limit <sup>1</sup>	<u> </u>	ntiretroviral Naive Patier		Antiretroviral Experienced Patients
, unitable	Zamie		(24 Weeks)	Study 720 (72 Weeks)	Phase I/II and Phase III
		KALETRA 400/100 mg BID + d4T + 3TC (N=326)	Nelfinavir 750 mg TID + d4T + 3TC (N=327)	KALETRA BID <sup>2</sup> + d4T + 3TC (N=84)	KALETRA BID <sup>3</sup> + NNRTI + NRTIs (N=186)
Chemistry	High				
Glucose	>250 mg/dL	1.6%	0.6%	2.4%	4.4%
Uric Acid	>12 mg/dL	1.3%	0.3%	3.6%	0.5%
SGOT/AST	>180 U/L	0.3%	2.2%	9.5%	4.4%
SGPT/ALT	>215 U/L	1.0%	2.2%	8.3%	6.6%
GGT	>300 U/L	N/A	N/A	3.6%	24.6%4
Total Cholesterol	>300 mg/dL	6.7%	2.8%	14.3%	25.7%
Triglycerides	>750 mg/dL	5.1%	0.9%	10.7%	26.2%
Amylase	>2 x ULN	1.9%	1.9%	4.8%	3.3%

Chemistry	Low				
Inorganic Phosphorus	<1.5 mg/dL	0.0%	0.0%	0.0%	2.2%
Hematology	Low				
Neutrophils	$0.75 \times 10^9/L$	0.6%	1.6%	2.4%	2.7%

ULN = upper limit of the normal range; N/A = Not Applicable.

- Includes clinical laboratory data from dose group I (400/100 mg BID only [N=16]) and dose group II (400/100 mg BID [N=35] and 400/200 mg BID [N=36]).
- Includes clinical laboratory data from patients receiving 400/100 mg BID, 400/200 mg BID, and 533/133 mg BID for 16-72 weeks. All 186 patients received KALETRA in combination with NRTIs and either nevirapine or efavirenz.
- 4 GGT was only measured in 69 patients receiving 400/100 mg BID or 400/200 mg BID in combination with nevirapine.

#### **Pediatrics:**

**Treatment-Emergent Adverse Events:** KALETRA has been studied in 100 pediatric patients 6 months to 12 years of age. The adverse event profile seen during a clinical trial was similar to that for adult patients.

Rash (2%) was the only drug-related clinical adverse event of moderate or severe intensity in  $\geq$  2% of pediatric patients treated with combination therapy including KALETRA (300/75 mg/m²) for up to 24 weeks (Study 940). This includes adverse events of at least possible, probable or unknown relationship to study drug.

**Laboratory Abnormalities:** The percentages of pediatric patients treated with combination therapy including KALETRA with Grade 3-4 laboratory abnormalities are presented in Table 9.

**Table 9: Grade 3-4 Laboratory Abnormalities Reported in ≥ 2% Pediatric Patients** 

i atory ribitorimanties reporte	
Limit <sup>1</sup>	KALETRA BID <sup>2</sup> + RTIs
	(N=100)
High	
> 2.9 x ULN	3.0%
> 180 U/L	7.0%
>215 U/L	4.0%
> 300 mg/dL	2.0%
> 2.5 x ULN	4.0%
Low	
< 130 mEq/L	3.0%
Low	
$< 50 \times 10^9 / L$	4.0%
$< 0.40 \times 10^9 / L$	2.0%
	Limit <sup>1</sup> High  > 2.9 x ULN  > 180 U/L  > 215 U/L  > 300 mg/dL  > 2.5 x ULN  Low  < 130 mEq/L  Low  < 50 x 10 <sup>9</sup> /L

<sup>&</sup>lt;sup>1</sup> ULN = upper limit of the normal range.

#### **OVERDOSAGE**

KALETRA oral solution contains 42.4% alcohol (v/v). Accidental ingestion of the product by a young child could result in significant alcohol-related toxicity and could approach the potential lethal dose of alcohol.

Human experience of acute overdosage with KALETRA is limited. Treatment of overdose with KALETRA should consist of general supportive measures including monitoring of vital signs and observation of the clinical status of the patient. There is no specific antidote for overdose with KALETRA. If indicated, elimination of unabsorbed drug should be achieved by emesis or gastric lavage. Administration of activated charcoal may also be used to aid in removal of unabsorbed drug. Since KALETRA is highly protein bound, dialysis is unlikely to be beneficial in significant removal of the drug.

<sup>&</sup>lt;sup>2</sup> Includes clinical laboratory data from the 230/57.5 mg per m<sup>2</sup> (N=49) and 300/75 mg per m<sup>2</sup> (N=51) dose arms.

## **DOSAGE AND ADMINISTRATION**

#### **Adults**

The recommended dosage of KALETRA is 400/100 mg (3 capsules or 5.0 mL) twice daily taken with food.

<u>Concomitant therapy</u>: Efavirenz or nevirapine: A dose increase of KALETRA to 533/133 mg (4 capsules or 6.5 mL) twice daily taken with food should be considered when used in combination with efavirenz or nevirapine in treatment experienced patients where reduced susceptibility to lopinavir is clinically suspected (by treatment history or laboratory evidence) (see **CLINICAL PHARMACOLOGY – Drug Interactions** and/or **PRECAUTIONS** – Table 6).

#### **Pediatric Patients**

In children 6 months to 12 years of age, the recommended dosage of KALETRA oral solution is 12/3 mg/kg for those 7 to <15 kg and 10/2.5 mg/kg for those 15 to 40 kg (approximately equivalent to 230/57.5 mg/m²) twice daily taken with food, up to a maximum dose of 400/100 mg in children >40 kg (5.0 mL or 3 capsules) twice daily. The following table contains dosing guidelines for KALETRA oral solution based on body weight.

Weight (kg)	Dose (mg/kg)*	Volume of oral solution BID (80 mg lopinavir/20 mg ritonavir per mL)
Without nevirapine or efavirenz		
7 to <15kg	12 mg/kg BID	
7 to 10 kg		1.25 mL
>10 to <15 kg		1.75 mL
15 to 40 kg	10 mg/kg BID	
15 to 20 kg		2.25 mL
>20 to 25 kg		2.5 mL
>25 to 30 kg		3.0 mL
>30 to 40 kg		3.5 mL
>40 kg	Adult dose	5 mL (or 3 capsules)

<sup>\*</sup> Dosing based on the lopinavir component of lopinavir/ritonavir solution (80 mg/20 mg per mL). Note: Use adult dosage recommendation for children >12 years of age.

Concomitant therapy: Efavirenz or nevirapine: A dose increase of KALETRA oral solution to 13/3.25 mg/kg for those 7 to <15 kg and 11/2.75 mg/kg for those 15 to 50 kg (approximately equivalent to 300/75 mg/m²) twice daily taken with food, up to a maximum dose of 533/133 mg in children >50 kg twice daily should be considered when used in combination with efavirenz or nevirapine in treatment experienced children 6 months to 12 years of age in which reduced susceptibility to lopinavir is clinically suspected (by treatment history or laboratory evidence). The following table contains dosing guidelines for KALETRA oral solution based on body weight, when used in combination with efavirenz or nevirapine in children (see **CLINICAL** 

PHARMACOLOGY – Drug Interactions and/or PRECAUTIONS – Table 6).

Weight	Dose (mg/kg)*	Volume of oral solution BID
(kg)		(80 mg lopinavir/20 mg ritonavir per mL)

With nevirapine or efavirenz		
7 to <15 kg	13 mg/kg BID	
7 to 10 kg		1.5 mL
>10 to <15 kg		2.0 mL
15 to 50 kg	11 mg/kg BID	
15 to 20 kg		2.5 mL
>20 to 25 kg		3.25 mL
>25 to 30 kg		4.0 mL
>30 to 40 kg		4.5 mL
>40 to 50 kg		5.0 mL (or 3 capsules)
>50 kg	Adult dose	6.5 mL (or 4 capsules)

<sup>\*</sup> Dosing based on the lopinavir component of lopinavir/ritonavir solution (80 mg/20 mg per mL). Note: Use adult dosage recommendation for children >12 years of age.

#### **HOW SUPPLIED**


Recommended storage: Store KALETRA soft gelatin capsules at 36°F - 46°F (2°C - 8°C) until dispensed. Avoid exposure to excessive heat. For patient use, refrigerated KALETRA capsules remain stable until the expiration date printed on the label. If stored at room temperature up to 77°F (25°C), capsules should be used within 2 months.

KALETRA (lopinavir/ritonavir) oral solution is a light yellow to orange colored liquid supplied in amber-colored multiple-dose bottles containing 400 mg lopinavir/100 mg ritonavir per 5 mL (80 mg lopinavir/20 mg ritonavir per mL) packaged with a marked dosing cup in the following size:

160 mL bottle.....(**NDC** 0074-3956-46)

Recommended storage: Store KALETRA oral solution at 36°F - 46°F (2°C - 8°C) until dispensed. Avoid exposure to excessive heat. For patient use, refrigerated KALETRA oral solution remains stable until the expiration date printed on the label. If stored at room temperature up to 77°F (25°C), oral solution should be used within 2 months.

Revised: NEW



# **KALETRA**<sup>TM</sup>

(lopinavir/ritonavir) capsules