#### MEDICATION GUIDE

2 PEG-Intron TM (Peginterferon alfa-2b)

**Powder for Injection** 

Read this Medication Guide carefully before you start taking PEG-Intron (**Peg In-tron**) or PEG-Intron/REBETOL (**REB-eh-tole**) combination therapy. Read the Medication Guide each time you refill your prescription because there may be new information. The information in this Medication Guide does not take the place of talking with your doctor.

If you are taking PEG-Intron/REBETOL combination therapy, also read the Medication Guide for REBETOL (ribavirin, USP) Capsules.

# What is the most important information I should know about PEG-Intron and PEG-Intron/REBETOL combination therapy?

PEG-Intron is a treatment for some people who are infected with hepatitis C virus. However, PEG-Intron and PEG-Intron/REBETOL combination therapy can have serious side effects that may cause death in rare cases. Before you decide to start treatment, you should talk to your doctor about the possible benefits and side effects of PEG-Intron or PEG-Intron/REBETOL combination therapy. If you begin treatment you will need to see your doctor regularly for medical examinations and lab tests to make sure your treatment is working and to check for side effects.

REBETOL capsules may cause birth defects and/or death of an unborn child. If you are pregnant, you or your male partner must not take PEG-Intron/REBETOL combination therapy. You must not become pregnant while either you or your partner are being treated with the combination PEG-Intron/REBETOL therapy, or for 6 months after stopping therapy. Men and women should use birth control while taking the combination therapy and for 6 months afterwards. If you or your partner are being treated and you become pregnant either during treatment or within 6 months of stopping treatment, call your doctor right away.

If you are taking PEG-Intron or PEG-Intron/REBETOL you should call your doctor immediately if you develop any of these symptoms:

New or worsening mental health problems such as thoughts about killing or hurting yourself or others, trouble breathing, chest pain, severe stomach or lower back pain, bloody diarrhea or bloody bowel movements, high fever, bruising, bleeding, or decreased vision.

The most serious possible side effects of PEG-Intron and PEG-Intron/REBETOL include:

Problems with Pregnancy. Combination PEG-Intron/REBETOL therapy can cause death, serious birth defects, or other harm to your unborn child. <u>If you are a woman of childbearing age you must have negative pregnancy tests immediately before beginning treatment</u>, during treatment and for 6 months after you have stopped

PAGE 2 SECTION 2. LABELING

therapy. Female patients must use two effective forms of birth control during treatment and for the 6 months after treatment is completed. Male patients should use a condom. You must use birth control even if you believe that you are not fertile or that your fertility is low. You should talk to your doctor about birth control for you and your partner.

51 52 53

54

55 56

57

58

59

60

47

48

49

50

Mental health problems and suicide. PEG-Intron and PEG-Intron/REBETOL therapies may cause patients to develop mood or behavioral problems. These can include irritability (getting easily upset) and depression (feeling low, feeling bad about vourself, or feeling hopeless). Some patients may have aggressive behavior. Former drug addicts may fall back into drug addiction or overdose. Some patients think about hurting or killing themselves or other people and some have killed (suicide) or hurt themselves or others. You must tell your doctor if you are being treated for a mental illness or had treatment in the past for any mental illness, including depression and suicidal behavior. You should tell your doctor if you have ever been addicted to drugs or alcohol.

61 62 63

**Heart problems.** Some patients taking PEG-Intron or PEG-Intron/REBETOL may develop problems with their heart, including low blood pressure, fast heart rate, and very rarely, heart attacks. Tell your doctor if you have had any heart problems in the past.

65 66 67

68

69

64

**Blood problems.** PEG-Intron and PEG-Intron/REBETOL therapies commonly lower two types of blood cells (white blood cells and platelets). In some patients, these blood counts may fall to dangerously low levels. If your blood counts become very low, this could lead to infections or bleeding.

70 71 72

73

74

REBETOL therapy causes a decrease in the number of red blood cells you have (anemia). This can be dangerous, especially for patients who already have heart or circulatory Talk with your doctor before taking combination PEG-(cardiovascular) problems. Intron/REBETOL therapy if you have or have ever had any cardiovascular problems.

75 76 77

**Body organ problems.** Certain symptoms like severe stomach pain may mean that your internal organs are being damaged.

78 79 80

For other possible side effects, see "What are the possible side effects of PEG-Intron and PEG-Intron/REBETOL" in this Medication Guide.

82 83

84

85

86

87

88

89

81

### What is PEG-Intron and PEG-Intron/REBETOL combination therapy?

PEG-Intron is a drug used to treat adults who have a lasting (chronic) infection with hepatitis C virus and who show signs that the virus is damaging the liver. PEG-Intron/REBETOL combination therapy consists of two medications also used to treat hepatitis C infection. Patients with hepatitis C have the virus in their blood and in their liver. PEG-Intron reduces the amount of virus in the body and helps the body's immune system fight the virus. REBETOL is a drug that helps to fight the viral infection but does not work when used by itself to treat chronic hepatitis C.

90 91

92 It is not known if PEG-Intron or PEG-Intron/REBETOL can cure hepatitis C (permanently 93 eliminate the virus) or if it can prevent liver failure or liver cancer that is caused by hepatitis 94 C infection.

95 96

It is also not known if PEG-Intron or PEG-Intron/REBETOL combination therapy will prevent one infected person from infecting another person with hepatitis C.

97 98 99

100

101

## Who should not take PEG-Intron or PEG-Intron/REBETOL therapy?

Do not take PEG-Intron or PEG-Intron/REBETOL therapy if you:

are pregnant, planning to get pregnant during treatment or during the 6 months after treatment, or breast feeding

102 103 104

105

are a male patient with a female sexual partner who is pregnant or plans to become pregnant at any time while you are being treated with REBETOL or during the 6 months after your treatment has ended.

106 107 108

 have hepatitis caused by your immune system attacking your liver (autoimmune hepatitis) or unstable liver disease

109 110 111

112

 had an allergic reaction to another alpha interferon or are allergic to any of the ingredients in PEG-Intron or REBETOL Capsules. (See ingredients listed at the end of this Medication Guide).

113 114 115

Do not take PEG-Intron/REBETOL combination therapy if you have abnormal red blood cells such as sickle-cell anemia or thalassemia major.

116 117 118

119

# If you have any of the following conditions or serious medical problems, discuss them with your doctor before taking PEG-Intron or PEG-Intron/REBETOL:

- 120 depression or anxiety
- 121 sleep problems
- 122 high blood pressure
- 123 previous heart attack, or other heart problems
- 124 liver problems (other than hepatitis C infection)
- 125 any kind of autoimmune disease (where the body's immune system attacks the body's 126 own cells), such as psoriasis, systemic lupus erythematosus, rheumatoid arthritis
- 127 thyroid problems
- 128 diabetes
- 129 • colitis (inflammation of the bowels)
- 130 cancer
- 131 hepatitis B infection
- 132 • HIV infection
- 133 • kidney problems
- 134 bleeding problems
- alcoholism 135
- 136 drug abuse or addiction



• body organ transplant and are taking medicine that keeps your body from rejecting your transplant (suppresses your immune system).

### How should I take PEG-Intron or PEG-Intron/REBETOL?

Your doctor will decide whether you will take PEG-Intron alone or the combination of PEG-Intron/REBETOL, as well as the correct dose (based on your weight). PEG-Intron and PEG-Intron/REBETOL are given for one year. Take your prescribed dose of PEG-Intron once a week, on the same day of each week and at approximately the same time. Take the medicine for the full year and do not take more than the prescribed dose. REBETOL Capsules should be taken with food. When you take REBETOL with food, more of the medicine (70% more on average) is taken up by your body. You should take REBETOL the same way every day (twice a day with food) to keep the medicine in your body at a steady level. This will help your doctor to decide how your treatment is working and how to change the number of REBETOL capsules you take if you have side effects from REBETOL. Be sure to read the Medication Guide for REBETOL (ribavirin, USP) for complete instructions on how to take the REBETOL capsules.

You should be completely comfortable with how to prepare PEG-Intron; how to measure the dose you take; and how to inject yourself before you use PEG-Intron for the first time. Your health care provider will train you in the proper techniques for doing this. See the section "How do I prepare and inject the PEG-Intron dose" below for written instructions.

If you miss a dose of PEG-Intron, take the missed dose as soon as possible during the same day or the next day, then continue on your regular dosing schedule. If several days go by after you miss a dose, check with your doctor about what to do. Do not double the next dose or take more than one dose a week without talking to your doctor. Call your doctor right away if you take more than your prescribed PEG-Intron dose. Your doctor may wish to examine you more closely, and take blood for testing.

If you miss a dose of REBETOL, take the missed dose as soon as possible during the same day. If an entire day has gone by, check with your doctor about what to do. Do not double the next dose.

You must get regular blood tests to help your doctor check how the treatment is working and to check for side effects.

Tell your doctor if you are taking or planning to take other prescription or non-prescription medicines, including vitamin and mineral supplements and herbal medicines.

### What should I avoid while taking PEG-Intron or PEG-Intron/REBETOL therapies?

- If you are pregnant do not start taking PEG-Intron/REBETOL combination therapy.
- Avoid becoming pregnant while taking PEG-Intron or PEG-Intron/REBETOL. PEG-Intron and PEG-Intron/REBETOL may harm your unborn child (death or serious birth defects) or cause you to lose your baby (miscarry). If you or your partner become pregnant during treatment or during the 6 months after treatment with PEG-

Intron/REBETOL combination therapy, immediately report the pregnancy to your doctor. You or your doctor should call (800) 727-7064. By calling this number, information about you and/or partner will be added to a pregnancy registry that will be used to help you and your doctor make decisions about your treatment for Hepatitis in the future. You, your partner and/or your physician will be asked to provide follow-up information on the outcome of the pregnancy.

• Do not breastfeed your baby while taking PEG-Intron.

# What are the possible side effects of PEG-Intron and PEG-Intron/REBETOL combination therapy?

Possible, serious side effects include:

Mental health problems including suicide, blood problems, heart problems, body organ problems. See "What is the most important information I should know about PEG-Intron and PEG-Intron/REBETOL combination therapy?"

**Other body organ problems**. A few patients have lung problems (such as pneumonia or inflammation of the lung tissue), inflammation of the kidney, and eye disorders.

**New or worsening autoimmune disease.** Some patients taking PEG-Intron or PEG-Intron/REBETOL develop autoimmune diseases (a condition where the body's immune cells attack other cells or organs in the body), including rheumatoid arthritis, systemic lupus erythematosus, and psoriasis. In some patients who already have an autoimmune disease, the disease worsens on PEG-Intron and PEG-Intron/REBETOL combination therapy.

### Common but less serious side effects include:

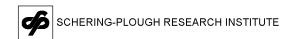
**Flu-like symptoms.** Most patients who take PEG-Intron or PEG-Intron/REBETOL have "flu-like" symptoms (headache, muscle aches, tiredness and fever). Some of these symptoms (fever, headache) usually lessen after the first few weeks of therapy. You can reduce some of these symptoms by injecting your PEG-Intron dose at bedtime. Over-the-counter pain and fever reducers, such as acetaminophen or ibuprofen, can be used to prevent or reduce the fever and headache.

**Extreme fatigue (tiredness).** Many patients become extremely tired while on PEG-Intron or PEG-Intron/REBETOL combination therapy.

**Appetite problems.** Nausea, loss of appetite, and weight loss, occur commonly.

Thyroid problems. Some patients develop changes in the function of their thyroid. Symptoms of thyroid changes include the inability to concentrate, feeling cold or hot all the time, a change in your weight and changes to your skin.

Blood sugar problems. Some patients develop problems with the way their body controls their blood sugar and may develop high blood sugar or diabetes.



229230

**Skin reactions**. Redness, swelling, and itching are common at the site of injection. If after several days these symptoms do not disappear contact your doctor. You may get a rash during therapy. If this occurs, your doctor may recommend medicine to treat the rash.

232233234

231

**Hair thinning**. Hair thinning is common during PEG-Intron and PEG-Intron/REBETOL treatment. Hair loss stops and hair growth returns after therapy is stopped.

235236237

These are not all of the side effects of PEG-Intron or PEG-Intron/REBETOL combination therapy. Your doctor or pharmacist can give you a more complete list.

238239240

241

242

243

244

245

### How do I prepare and inject the PEG-Intron Dose?

Before you inject PEG-Intron, the powder must be mixed with **0.7 mL** of the supplied DILUENT for PEG-Intron, Sterile Water for Injection (diluent). You should carefully follow the directions given to you by your doctor. After you have mixed the diluent and powder, and the solution is completely dissolved, it should be clear, colorless and without particles. Do not use it if you see particles or the color is not correct; call your doctor, nurse, or pharmacist.

246247

The vial of mixed PEG-Intron should be used immediately, so DO NOT prepare more than one vial at a time.

250 251

### **Preparing the PEG-Intron solution**

252253

1. Check the date printed on the PEG-Intron carton to make sure that the expiration date has not passed.

254255256

2. Wash your hands thoroughly with soap and water, rinse and towel dry.

257258

259

260

261

3. The supplies you will need are provided in the PEG-Intron package; you should place them on a clean work area. The PEG-Intron package contains a vial of PEG-Intron powder, a 5-mL vial of DILUENT, 2 disposable syringes, and alcohol swabs. These syringes have a needle already attached that cannot be removed and are for single use only.

262263264

265266

The disposable syringe provided has a clear plastic safety sleeve that is pulled over the needle after use for disposal. Figure A indicates the safety sleeve as well as the other parts referred to in these instructions. The safety sleeve should be tight against the flange for use and moved over the needle only when ready for disposal, as instructed in step 18.

267268

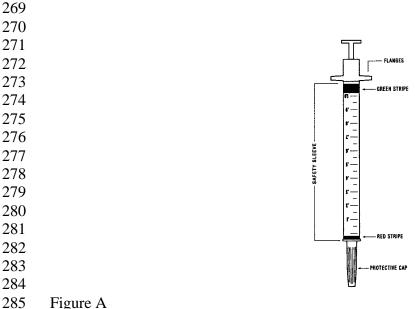


Figure A

286 287

288

289 290

291

292 293

294

295

296

297

298

299

300

301

302

303

- 4.Remove the protective wrapper from ONE of the syringes provided and use for the following steps 5-7.
- 5. Remove the protective plastic cap from the tops of both the supplied DILUENT and the PEG-Intron vials. Clean the rubber stopper on the top of both vials with an alcohol swab.
- 6. Remove the protective cap from the needle and fill the syringe with air by pulling the plunger to 0.7 mL (Figure B). Hold the DILUENT vial upright. Do not touch the cleaned top of the vial with your hands. (Figure C). Insert the needle through the rubber stopper of the DILUENT vial, and inject the air in the syringe into the vial (Figure D). Turn the vial upside down and make sure the tip of the needle is in the liquid. Withdraw only 0.7 mL of **DILUENT** by pulling the plunger back to exactly 0.7 mL (Figure E). The marks on the side of the syringe indicate the amount of DILUENT to withdraw. Remove the needle from the vial (Figure F). Discard the remaining DILUENT.

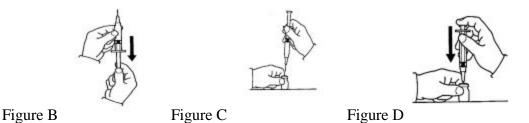




Figure E

Figure F

7. Insert the needle through the rubber stopper of the PEG-Intron vial, and place the needle tip against the glass wall of the vial (Figure G). Slowly inject the 0.7 mL DILUENT, so that it runs down the glass. To prevent producing bubbles, DO NOT AIM THE STREAM AT THE WHITE POWDER in the bottom of the vial. Remove the needle from the vial, pull the safety guard over the needle, and dispose as instructed in step 18 below. A new syringe will be used for injection of the medication.

Swirl the vial with a gentle circular motion (Figure H), until the PEG-Intron powder is completely dissolved. If the solution is cold, warm the vial by gently rolling it between your hands. If air bubbles do form, wait until the solution has settled and all bubbles have risen to the top of the solution and disappeared before withdrawing your dose from the vial.



Figure G Figure H

8. When the PEG-Intron powder is completely dissolved it will be clear, colorless and without particles. Do not use it if you see particles or the color is not correct; call your doctor, nurse, or pharmacist.

9. The solution of PEG-Intron contains no preservatives and should be used immediately.

10. After the PEG-Intron powder is dissolved, clean the vial's rubber stopper with an alcohol swab again.

11. Take the second syringe provided and unwrap it. You will use it to give yourself the injection. Remove the protective cap from the needle and fill the syringe with air by pulling the plunger to the number (**mL**) that corresponds to your prescribed dose (Figure J). Hold the PEG-Intron vial upright. DO NOT touch the cleaned top of the vial with your hands (Figure K). Insert the needle into the vial containing the PEG-Intron solution and inject the air into the vial. (Figure L).





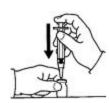


Figure J

Figure K

Figure L

12. Turn the PEG-Intron vial upside down. Be sure the tip of needle is in the Peg-Intron solution. While holding the vial and syringe with one hand slowly pull the plunger back to withdraw into the syringe the exact amount of PEG-Intron your doctor told you to use (Figure M).

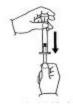


Figure M

13. Remove the needle from the vial (Figure N) and check for air bubbles in the syringe. If you see any bubbles, hold the syringe with the needle pointing up and tap the syringe gently until the bubbles rise. Then push the plunger in slowly until the bubbles disappear.



Figure N

### **Injecting the PEG-Intron Dose**

- 14. Selecting the Site for Injection.
- The best sites for giving yourself an injection are those areas with a layer of fat between the skin and muscle, like your thigh, the outer surface of your upper arm, and abdomen.



372 Do not inject yourself in the area near your navel or waistline. If you are very thin, you 373 should only use the thigh or outer surface of the arm for injection.

374 375

Do not inject PEG-Intron solution in the same place all the time. You should change your injection site each time in a regular pattern.

376 377 378

379

380

15. Clean the skin where the injection is to be given with an alcohol swab, and wait for the area to dry. Remove the protective cap from the needle. Make sure the safety sleeve of the syringe is pushed firmly against the syringe flange so that the needle is fully exposed (see Figure A.).

381 382 383

384 385

386

387 388

389

390

391

16. With one hand, pinch a 2-inch fold of loose skin. With your other hand, pick up the syringe and hold it like a pencil. Position the bevel of the needle facing up and insert the needle approximately ¼ inch into the pinched skin at approximately a 45 to 90 degree angle with a quick dart-like thrust. After the needle is in, remove the hand that you used to pinch your skin and use it to hold the syringe barrel. Pull the plunger of the syringe back very slightly. If blood comes into the syringe, the needle has entered a blood vessel. **Do not inject.** Withdraw the needle and discard the syringe as outlined in step 18. Repeat the above steps with a new vial to prepare a new syringe and inject the medicine at a new site. If no blood is present in the syringe, inject the medicine by gently pressing the plunger all the way down the syringe barrel.

392 393 394

17. Hold an alcohol swab near the needle and pull the needle straight out of the skin. Press the alcohol swab over the injection site for several seconds. Do not massage the injection site. If there is bleeding, cover it with a bandage.

396 397

395

398 18. After use, firmly grasp the safety sleeve and pull over the exposed needle until you hear 399 a click, and the green stripe on the safety sleeve covers the red stripe on the needle (Figure 400 O). Discard the syringe and needle after each use in the Sharp's container supplied to you. 401 The full container should be disposed of according to the directions provided by your doctor

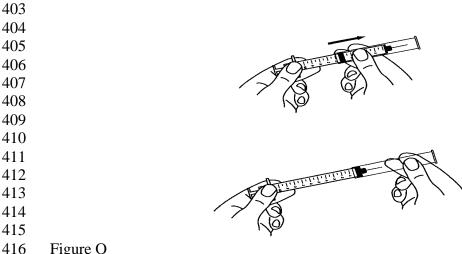


Figure O

417 418

419

420 421 422

423 424

425

426 427

428

429

430

431

432

433 434

435

436

437

442

19. After 2 hours, check the injection site for redness, swelling, or tenderness. If you have a skin reaction and it doesn't clear up in a few days, contact your doctor or nurse.

### **Storing PEG-Intron**

PEG-Intron Powder should be stored at room temperature (25 ° C, 77°F); avoid exposure to heat. After mixing, the PEG-Intron solution should be used immediately but may be stored in the refrigerator up to 24 hours. The solution contains no preservatives. Do not freeze.

### **General advice about prescription medicines:**

Medicines are sometimes prescribed for purposes other than those listed in a Medication Guide. If you have any concerns about PEG-Intron, ask your doctor. Your doctor or pharmacist can give you information about PEG-Intron that was written for health care professionals. Do not use PEG-Intron for a condition for which it was not prescribed. Do not share this medication with other people.

Ingredients:

PEG-Intron: pegylated interferon alfa-2b, dibasic sodium phosphate, monobasic sodium phosphate, sucrose, and polysorbate 80.

438 If you are taking PEG-Intron/REBETOL combination therapy, also read the Medication Guide for REBETOL (ribavirin, USP) Capsules. 439

440 441 This Medication Guide has been approved by the U.S. Food and Drug Administration.

443 Manufactured by: Schering Corporation, Kenilworth, NJ 07033 USA

444 Revised: **DATE**