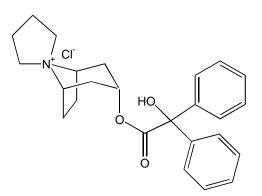
SANCTURA[®] (trospium chloride) 20 mg tablets

DESCRIPTION

SANCTURA[®] (trospium chloride) is a quaternary ammonium compound with the chemical name of spiro[8azoniabicyclo[3,2,1]octane-8,1'-pyrrolidinium]-3-[(hydroxydiphenyl-acetyl)-oxy]chloride(1 α , 3 β , 5 α)-(9Cl). The empirical formula of trospium chloride is C₂₅H₃₀ClNO₃ and its molecular weight is 427.97. The structural formula of trospium chloride is represented below:



Trospium chloride is a fine, colorless to slightly yellow, crystalline solid. The compound's solubility in water is approximately 1 g/2 mL.

Each **SANCTURA**[®] tablet contains 20 mg of trospium chloride and is to be given orally. Each tablet also contains the following inactive ingredients: sucrose, wheat starch, microcrystalline cellulose, talc, lactose monohydrate, calcium carbonate, titanium dioxide, stearic acid, croscarmellose sodium, povidone, polyethylene glycol 8000, colloidal silicon dioxide, ferric oxide, carboxymethylcellulose sodium, white wax, magnesium stearate, and carnauba wax.

CLINICAL PHARMACOLOGY

SANCTURA® is an antispasmodic, antimuscarinic agent.

Trospium chloride antagonizes the effect of acetylcholine on muscarinic receptors in cholinergically innervated organs. Its parasympatholytic action reduces the tonus of smooth muscle in the bladder. Receptor assays showed that trospium chloride has negligible affinity for nicotinic receptors as compared to muscarinic receptors at concentrations obtained from therapeutic doses.

Pharmacodynamics

Placebo-controlled studies employing urodynamic variables were conducted in patients with conditions characterized by involuntary detrusor contractions. The results demonstrate that **SANCTURA**[®] increases maximum cystometric bladder capacity and volume at first detrusor contraction.

Pharmacokinetics

Absorption: After oral administration, less than 10% of the dose is absorbed. Mean absolute bioavailability of a 20 mg dose is 9.6% (range: 4.0-16.1%). Peak plasma concentrations (C_{max}) occur between 5 to 6 hours post-dose. Mean C_{max} increases greater than dose-proportionally; a 3-fold and 4-fold increase in C_{max} was observed for dose increases from 20 mg to 40 mg and from 20 mg to 60 mg, respectively. AUC exhibits dose linearity for single doses up to 60 mg. **SANCTURA**[®] exhibits diurnal variability in exposure with a decrease in C_{max} and AUC of up to 59% and 33%, respectively, for evening relative to morning doses.

Effect of Food: Administration with a high fat meal resulted in reduced absorption, with AUC and C_{max} values 70-80% lower than those obtained when **SANCTURA**[®] was administered while fasting. Therefore, it is recommended that **SANCTURA**[®] should be taken at least one hour prior to meals or on an empty stomach. (See DOSAGE AND ADMINISTRATION and PRECAUTIONS: Information for Patients).

Distribution: Protein binding ranged from 50 to 85% when therapeutic concentration levels (0.5-50 ng/mL) were incubated with human serum *in vitro*.

The ³H-trospium chloride ratio of plasma to whole blood was 1.6:1. This ratio indicates that the majority of ³H-trospium chloride is distributed in plasma. The apparent volume of distribution for a 20 mg oral dose is 395 (± 140) liters.

Metabolism: The metabolic pathway of trospium in humans has not been fully defined. Of the 10% of the dose absorbed, metabolites account for approximately 40% of the excreted dose following oral administration. The major metabolic pathway is hypothesized as ester hydrolysis with subsequent conjugation of benzylic acid to form azoniaspironortropanol with glucuronic acid. Cytochrome P450 is not expected to contribute significantly to the elimination of trospium. Data taken from *in vitro* human liver microsomes investigating the inhibitory effect of trospium on seven cytochrome P450 isoenzyme substrates (CYP1A2, 2A6, 2C9, 2C19, 2D6, 2E1, and 3A4) suggest a lack of inhibition at clinically relevant concentrations of trospium.

Excretion: The plasma half-life for **SANCTURA**[®] following oral administration is approximately 20 hours. After administration of oral ¹⁴C-trospium chloride, the majority of the dose (85.2%) was recovered in feces and a smaller amount (5.8% of the dose) was recovered in urine; 60% of the radioactivity excreted in urine was unchanged trospium.

The mean renal clearance for trospium (29.07 L/hour) is 4-fold higher than average glomerular filtration rate, indicating that active tubular secretion is a major route of elimination for trospium. There may be competition for elimination with other compounds that are also renally eliminated (See PRECAUTIONS: Drug Interactions).

A summary of mean (± standard deviation) pharmacokinetic parameters for a single 20 mg dose of **SANCTURA**[®] is provided in Table 1.

Table 1. Mean (± SD) Pharmacokinetic Parameter Estimates for a Single 20 mg SANCTURA [®] Dose in Healthy Volunteers.				
C _{max}		T _{max}	t _{1/2}	
(ng/mL)	(ng/mL•hr)	(hr)	(hr)	
3.5 ± 4.0	36.4 ± 21.8	5.3 ± 1.2	18.3 ± 3.2	

The mean plasma concentration-time (+ SD) profile for **SANCTURA®** is shown in Figure 1.

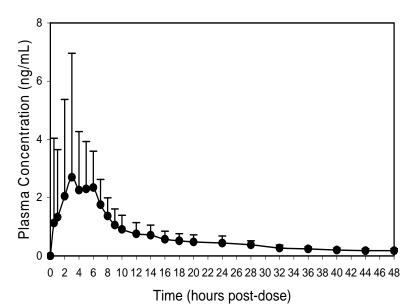


Figure 1. Mean (+ SD) Concentration-Time Profile for a Single 20 mg Oral Dose of SANCTURA[®] in Healthy Volunteers.

Pharmacokinetics in Special Populations

Age: Age did not appear to significantly affect the pharmacokinetics of **SANCTURA**[®], however, increased anticholinergic side effects unrelated to drug exposure were observed in patients ≥75 years of age. (See PRECAUTIONS: Geriatric Use and DOSAGE AND ADMINISTRATION).

Pediatric: The pharmacokinetics of **SANCTURA[®]** were not evaluated in pediatric patients.

Gender: Studies comparing the pharmacokinetics in different genders had conflicting results. When a single 40 mg **SANCTURA**[®] dose was administered to 16 elderly subjects, exposure was 45% lower in elderly females compared to elderly males. When 20 mg **SANCTURA**[®] was dosed BID for 4 days to 6 elderly males and 6 elderly females (60 to 75 years), AUC and C_{max} were 26% and 68% higher, respectively, in females without hormone replacement therapy than in males.

Race: Pharmacokinetic differences due to race have not been studied.

Renal Insufficiency: Severe renal impairment significantly altered the disposition of **SANCTURA**[®]. A 4.5-fold and 2-fold increase in mean AUC_{0-∞} and C_{max}, respectively, and the appearance of an additional elimination phase with a long half-life (~33 hr) was detected in patients with severe renal insufficiency (CLcr < 30 mL/min) compared with healthy, nearly age-matched subjects. The different pharmacokinetic behavior of **SANCTURA**[®] in patients with severe renal insufficiency necessitates adjustment of dosage frequency. The pharmacokinetics of **SANCTURA**[®] have not been studied in people with moderate or mild renal impairment (CLcr ranging from 30-80 mL/min). (See PRECAUTIONS: General and DOSAGE AND ADMINISTRATION).

Hepatic Insufficiency: There is no information regarding the effect of moderate to severe hepatic impairment on exposure to **SANCTURA**[®]. Caution should be used when administering **SANCTURA**[®] to patients with moderate and severe hepatic dysfunction. (See PRECAUTIONS: General).

Drug-Drug Interactions

SANCTURA[®] is metabolized by ester hydrolysis and excreted by the kidneys by a combination of tubular secretion and glomerular filtration. Based on *in vitro* data, no clinically relevant interactions with the metabolism of trospium are expected. However, some drugs which are actively secreted may interact with trospium by competing for renal tubular secretion. (See PRECAUTIONS: Drug Interactions).

Concomitant use of **SANCTURA®** and digoxin did not affect the pharmacokinetics of either drug.

Electrophysiology

The effect of 20 mg BID and up to 100 mg BID **SANCTURA**[®] on QT interval was evaluated in a single-blind, randomized, placebo and active (moxifloxacin 400 mg QD) controlled 5-day parallel trial in 170 male and female healthy volunteer subjects aged 18 to 45 years. The QT interval was measured over a 24-hour period at steady state. The 100 mg BID dose of **SANCTURA**[®] was chosen because this achieves the C_{max} expected in severe renal impairment. **SANCTURA**[®] was not associated with an increase in individual corrected (QTcl) or Fridericia corrected (QTcF) QT interval at any time during steady state measurement, while moxifloxacin was associated with a 6.4 msec increase in QTcF.

In this study, asymptomatic, non-specific T wave inversions were observed more often in subjects receiving **SANCTURA**[®] than in subjects receiving moxifloxacin or placebo following five days of treatment. This finding was not observed during routine safety monitoring in 2 other placebo-controlled clinical trials in 591 **SANCTURA**[®]-treated overactive bladder patients (See CLINICAL STUDIES). The clinical significance of T wave inversion in this study is unknown. **SANCTURA**[®] is associated with an increase in heart rate that correlates with increasing plasma concentrations. In the study described above, **SANCTURA**[®] demonstrated a mean increase in heart rate compared to placebo of 9.1 bpm for the 20 mg dose and of 18.0 bpm for the 100 mg dose. In the two U.S. placebo-controlled trials in patients with overactive bladder, the mean increase in heart rate compared to placebo in Study 1 was observed to be 3.0 bpm and in Study 2 was 4.0 bpm.

CLINICAL STUDIES

SANCTURA[®] was evaluated for the treatment of patients with overactive bladder who had symptoms of urinary frequency, urgency, and urge incontinence in two U.S. 12-week, placebo-controlled studies and one 9-month open label extension.

Study 1 was a randomized, double-blind, placebo-controlled, parallel-group study in 523 patients. A total of 262 patients received **SANCTURA**[®] 20 mg twice daily and 261 patients received placebo. The majority of patients were Caucasian (85%) and female (74%) with a mean age of 61 years (range: 21 to 90 years). Entry criteria required that patients have urge or mixed incontinence (with a predominance of urge), urge incontinence episodes of at least 7 per week, and greater than 70 micturitions per week. The patient's medical history and urinary diary during the treatment-free baseline confirmed the diagnosis. Reductions in urinary frequency, urge incontinence episodes and urinary void volume for placebo and **SANCTURA**[®] treatment groups are summarized in Table 2 and Figures 2 and 3.

Efficacy endpoint	Placebo N=256	SANCTURA [®] N=253	P-value
Urinary frequency/24 hours ^{a,*}			
Mean baseline	12.9	12.7	
Mean change from baseline	-1.3 (0.2)	-2.4 (0.2)	<0.001
Urge incontinence episodes/week ^{b,*}			
Mean baseline	30.1	27.3	
Mean change from baseline	-13.9 (1.2)	-15.4 (1.1)	0.012
Urinary void volume/toilet void (mL) a,c			
Mean baseline	156.6	155.1	
Mean change from baseline	7.7 (3.1)	32.1 (3.1)	<0.001

^a Treatment differences assessed by analysis of variance for ITT:LOCF data set.

^b Treatment differences assessed by ranked analysis of variance for ITT:LOCF data set.

^C Placebo N=253, **SANCTURA®** N=248.

* Denotes co-primary endpoint

ITT=intent-to-treat, LOCF=last observation carried forward.

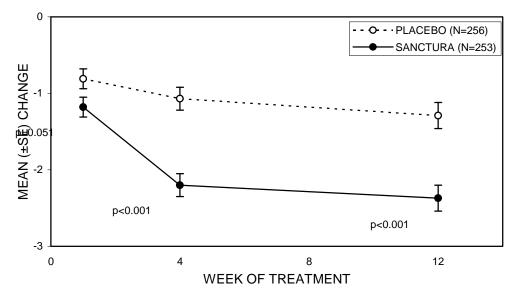


Figure 2 – Mean Change from Baseline in Urinary Frequency/24 Hours, by Visit: Study 1

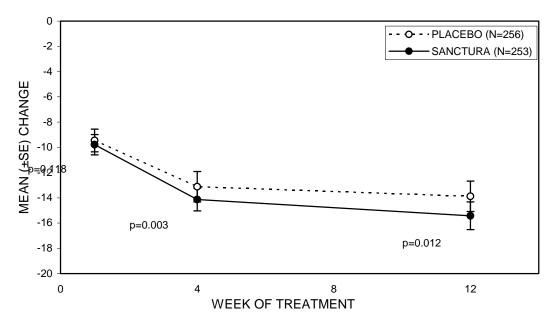


Figure 3 – Mean Change from Baseline in Urge Incontinence/Week, by Visit: Study 1

Study 2 was nearly identical in design to Study 1. A total of 329 patients received **SANCTURA**[®] 20 mg twice daily and 329 patients received placebo. The majority of patients were Caucasian (88%) and female (82%) with a mean age of 61 years (range: 19 to 94 years). Entry criteria were identical to Study 1. Reductions in urinary frequency, urge incontinence episodes, and urinary void volume for placebo and **SANCTURA**[®] treatment groups are summarized in Table 3 and Figures 4 and 5.

Efficacy endpoint	Placebo N=325	SANCTURA [®] N=323	P-value
Urinary frequency/24 hours ^{a,*}			
Mean baseline	13.2	12.9	
Mean change from baseline	-1.8 (0.2)	-2.7 (0.2)	<0.001
Urge incontinence episodes/week ^b			
Mean baseline	27.3	26.9	
Mean change from baseline	-12.1(1.0)	-16.1(1.0)	<0.001
Urinary void volume/toilet void (mL) ^{a, c}			
Mean baseline	154.6	154.8	
Mean change from baseline	9.4 (2.8)	35.6 (2.8)	<0.001
^a Treatment differences assessed by analysis of variance for	ITT:LOCF data set.		
^b Treatment differences assessed by ranked analysis of varia		a set.	
^C Placebo N=320, SANCTURA ® N=319.			
* Denotes primary endpoint			
ITT=intent-to-treat, LOCF=last observation carried forward.			

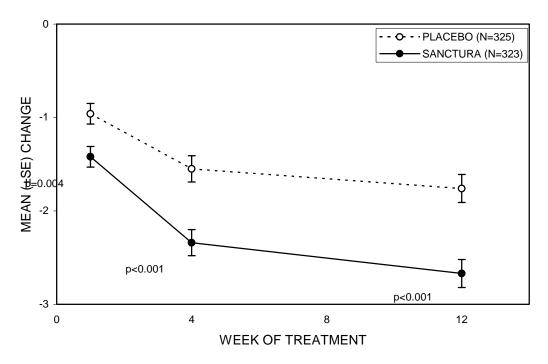


Figure 4 – Mean Change from Baseline in Urinary Frequency/24 Hours, by Visit: Study 2

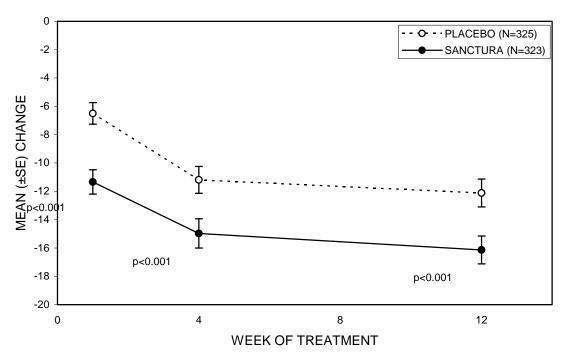


Figure 5 – Mean Change from Baseline in Urge Incontinence/Week, by Visit: Study 2

INDICATIONS AND USAGE

SANCTURA[®] is indicated for the treatment of overactive bladder with symptoms of urge urinary incontinence, urgency, and urinary frequency.

CONTRAINDICATIONS

SANCTURA[®] is contraindicated in patients with urinary retention, gastric retention, or uncontrolled narrow-angle glaucoma and in patients who are at risk for these conditions. **SANCTURA**[®] is also contraindicated in patients who have demonstrated hypersensitivity to the drug or its ingredients.

PRECAUTIONS General

Risk of Urinary Retention: SANCTURA[®] should be administered with caution to patients with clinically significant bladder outflow obstruction because of the risk of urinary retention.

Decreased Gastrointestinal Motility: SANCTURA[®] should be administered with caution to patients with gastrointestinal obstructive disorders because of the risk of gastric retention (See CONTRAINDICATIONS). **SANCTURA[®]**, like other anticholinergic drugs, may decrease gastrointestinal motility and should be used with caution in patients with conditions such as ulcerative colitis, intestinal atony and myasthenia gravis.

Controlled Narrow-angle Glaucoma: In patients being treated for narrow-angle glaucoma, **SANCTURA**[®] should only be used if the potential benefits outweigh the risks and in that circumstance only with careful monitoring.

Patients with Renal Insufficiency: Dose modification is recommended in patients with severe renal insufficiency (CLcr < 30 mL/min). In such patients, **SANCTURA**[®] should be administered as 20 mg once a day at bedtime (See DOSAGE AND ADMINISTRATION).

Patients with Hepatic Impairment: Caution should be used when administering **SANCTURA**[®] in patients with moderate or severe hepatic dysfunction (See CLINICAL PHARMACOLOGY: Pharmacokinetics in Special Populations).

Information for Patients

Patients should be informed that anticholinergic agents, such as **SANCTURA**[®], may produce clinically significant adverse effects related to anticholinergic pharmacological activity. For example, heat prostration (fever and heat stroke due to decreased sweating) can occur when anticholinergics such as **SANCTURA**[®] are used in a hot environment. Because anticholinergics such as **SANCTURA**[®] may also produce dizziness or blurred vision, patients should be advised to exercise caution. Patients should be informed that alcohol may enhance the drowsiness caused by anticholinergic agents.

SANCTURA[®] should be taken 1 hour prior to meals or on an empty stomach. If a dose is skipped, patients are advised to take their next dose 1 hour prior to their next meal.

Drug Interactions

The concomitant use of **SANCTURA**[®] with other anticholinergic agents that produce dry mouth, constipation, and other anticholinergic pharmacological effects may increase the frequency and/or severity of such effects. Anticholinergic agents may potentially alter the absorption of some concomitantly administered drugs due to anticholinergic effects on gastrointestinal motility.

Drugs Eliminated by Active Tubular Secretion: Although demonstrated in a drug-drug interaction study not to affect the pharmacokinetics of digoxin, **SANCTURA**[®] has the potential for pharmacokinetic interactions with other drugs that are eliminated by active tubular secretion (e.g. procainamide, pancuronium, morphine, vancomycin, metformin and tenofovir). Coadministration of **SANCTURA**[®] with these drugs may increase the serum concentration of **SANCTURA**[®] and/or the coadministered drug due to competition for this elimination pathway. Careful patient monitoring is recommended in patients receiving such drugs (See CLINICAL PHARMACOLOGY: Excretion, and CLINICAL PHARMACOLOGY: Drug-Drug Interactions).

Drug-Laboratory-Test Interactions

Interactions between **SANCTURA**[®] and laboratory tests have not been studied.

Carcinogenesis, Mutagenesis, Impairment of Fertility

Carcinogenicity studies with trospium chloride were conducted in mice and rats. A 78-week carcinogenicity study in mice and a 104-week carcinogenicity study in rats were conducted at doses of 2, 20, and 200 mg/kg/day. No evidence of a carcinogenic effect was found in either mice or rats. The 200 mg/kg/day dose in the mouse and rat represents

approximately 25 and 60 times, respectively, the human dose based on body surface area. At 200 mg/kg/day in the mouse and rat after 4 weeks the AUC was 34 and 753 ng•h/mL, respectively. The exposure in the rat is 8.6-fold higher than the AUC following 40 mg daily exposure in healthy young or elderly subjects (88 ng•h/mL).

Trospium chloride was not mutagenic in tests for detection of gene mutations in bacteria (Ames test) and mammalian cells (L5178Y mouse lymphoma and CHO cells) or in vivo in the rat micronucleus test.

No evidence of impaired fertility was observed in rats administered doses up to 200 mg/kg/day (about 10 multiples of the expected clinical exposure via AUC).

Pregnancy: Teratogenic Effects

Pregnancy Category C: Trospium chloride has been shown to cause maternal toxicity in rats and a decrease in fetal survival in rats administered approximately 10 times the expected clinical exposure (AUC). The no-effect levels for maternal and fetal toxicity were approximately equivalent to the expected clinical exposure in rats, and about 5-6 times the expected clinical exposure in rats. No malformations or developmental delays were observed. There are no adequate and well controlled studies in pregnant women. **SANCTURA**[®] should be used during pregnancy only if the potential benefit justifies the potential risk to the fetus.

Nursing Mothers

Trospium chloride (2 mg/kg PO and 50 μ g/kg IV) was excreted, to a limited extent (<1%), into the milk of lactating rats. The activity observed in the milk was primarily from the parent compound. It is not known whether this drug is excreted in human milk. Because many drugs are excreted in human milk, caution should be exercised when **SANCTURA**[®] is administered to a nursing woman. **SANCTURA**[®] should be used during lactation only if the potential benefit justifies the potential risk to the newborn.

Pediatric Use

The safety and effectiveness of **SANCTURA**[®] in pediatric patients have not been established.

Geriatric Use

Of the 591 patients with overactive bladder who received treatment with **SANCTURA**[®] in the two U.S., placebo-controlled, efficacy and safety studies, 249 patients (42%) were 65 years of age and older. Eighty-eight **SANCTURA**[®]-treated patients (15%) were \geq 75 years of age.

In these 2 studies, the incidence of commonly reported anticholinergic adverse events in patients treated with **SANCTURA**[®] (including dry mouth, constipation, dyspepsia, UTI, and urinary retention) was higher in patients 75 years of age and older as compared to younger patients. This effect may be related to an enhanced sensitivity to anticholinergic agents in this patient population (See CLINICAL PHARMACOLOGY: Pharmacokinetics in Special Populations and DOSAGE AND ADMINISTRATION). Therefore, based upon tolerability, the dose frequency of **SANCTURA**[®] may be reduced to 20 mg once daily in patients 75 years of age and older.

ADVERSE REACTIONS

The safety of **SANCTURA[®]** was evaluated in Phase 2 and 3 controlled clinical trials in a total of 2975 patients, who were treated with **SANCTURA[®]** (N=1673), placebo (N=1056) or active control medications (N=246). Of this total, 1181 patients participated in two, 12-week, Phase 3, U.S., efficacy and safety studies and a 9-month open-label extension. Of this total, 591 patients received **SANCTURA[®]** 20 mg twice daily. In all controlled trials combined, 232 and 208 patients received treatment with **SANCTURA[®]** for at least 24 and 52 weeks, respectively.

In all placebo-controlled trials combined, the incidence of serious adverse events was 2.9% among patients receiving **SANCTURA**[®] 20 mg BID and 1.5% among patients receiving placebo. Of these, 0.2% and 0.3% were judged to be at least possibly related to treatment with **SANCTURA**[®] or placebo, respectively, by the investigator.

Table 4 lists treatment emergent adverse events from the combined 12-week U.S. safety and efficacy trials that were judged to be at least possibly related to treatment with **SANCTURA**[®] by the investigator, were reported by at least 1% of patients, and were reported more frequently in the **SANCTURA**[®] group than in the placebo group. The two most common adverse events reported by patients receiving **SANCTURA**[®] 20 mg BID were dry mouth and constipation. The single most frequently reported adverse event for **SANCTURA**[®], dry mouth, occurred in 20.1% of

SANCTURA[®] treated patients and 5.8% of patients receiving placebo. In the two Phase 3 U.S. studies, dry mouth led to discontinuation in 1.9% of patients treated with **SANCTURA**[®] 20 mg BID. For the patients who reported dry mouth, most had their first occurrence of the event within the first month of treatment.

Table 4. Incidence (%) of adverse events judged at least possibly related to treatment with SANCTURA[®], reported in \geq 1% of all patients treated with SANCTURA[®] and more frequent with SANCTURA[®] (20 mg BID) than placebo in Studies 1 and 2 combined.

Adverse Event	Placebo (N=590)	SANCTURA [®] 20 mg BID (N= 591)
Gastrointestinal disorders		
Dry mouth	34 (5.8)	119 (20.1)
Constipation	27 (4.6)	57 (9.6)
Abdominal pain upper	7 (1.2)	9 (1.5)
Constipation aggravated	5 (0.8)	8 (1.4)
Dyspepsia	2 (0.3)	7 (1.2)
Flatulence	5 (0.8)	7 (1.2)
Nervous system disorders		
Headache	12 (2.0)	25 (4.2)
General Disorders		
Fatigue	8 (1.4)	11 (1.9)
Renal and Urinary Disorders		
Urinary retention	2 (0.3)	7 (1.2)
Eye Disorders		
Dry eyes NOS	2 (0.3)	7 (1.2)
Abbreviations: BID=twice daily, NOS=not otherwi	se specified.	

Other adverse events from the Phase 3, U.S., placebo-controlled trials judged possibly related to treatment with **SANCTURA[®]** by the investigator, occurring in ≥0.5% of **SANCTURA[®]**-treated patients, and more common with **SANCTURA[®]** than placebo are: tachycardia NOS, vision blurred, abdominal distension, vomiting NOS, dysgeusia, dry throat, and dry skin.

During controlled clinical studies, one event of angioneurotic edema was reported.

Postmarketing Surveillance

Additional spontaneous adverse events, regardless of relationship to drug, reported from marketing experience with trospium chloride include: Gastrointestinal – gastritis; Cardiovascular – palpitations, supraventricular tachycardia, chest pain, syncope, "hypertensive crisis"; Immunological – Stevens-Johnson syndrome, anaphylactic reaction; Nervous System – vision abnormal, hallucinations and delirium; Musculoskeletal – rhabdomyolysis; General – rash.

OVERDOSAGE

Management of Overdosage

Overdosage with **SANCTURA**[®] may result in severe anticholinergic effects. Treatment should be provided according to symptoms and supportive. In the event of overdosage, ECG monitoring is recommended.

A 7-month-old baby experienced tachycardia and mydriasis after administration of a single dose of trospium 10 mg given by a sibling. The baby's weight was reported as 5 kg. Following admission into the hospital and about 1 hour after ingestion of the trospium, medicinal charcoal was administered for detoxification. While hospitalized, the baby experienced mydriasis and tachycardia up to 230 bpm. Therapeutic intervention was not deemed necessary. The baby was discharged as completely recovered the following day.

DOSAGE AND ADMINISTRATION

The recommended dose is 20 mg twice daily. **SANCTURA**[®] should be dosed at least one hour before meals or given on an empty stomach.

Dosage modification is recommended in the following patient populations:

- For patients with severe renal impairment (CLcr < 30 mL/min), the recommended dose is 20 mg once daily at bedtime (See PRECAUTIONS: General).
- In geriatric patients ≥75 years of age, dose may be titrated down to 20 mg once daily based upon tolerability (See PRECAUTIONS: Geriatric Use).

HOW SUPPLIED

SANCTURA[®] tablets 20 mg (brownish yellow, biconvex, glossy coated tablets printed with black ink) are supplied as follows:

60 count HDPE bottle - NDC 0023-3513-60

Store at controlled room temperature 20° to 25°C (68° to 77°F) (see USP).

Rx only

Manufactured for:

Allergan, Inc. Irvine, CA 92612

Manufactured by:

Madaus GmbH Troisdorf, Germany

Address Medical Inquiries to: 1-800-433-8871

Revised: 11/2008

750-02193R5 72157US10X