HIGHLIGHTS OF PRESCRIBING INFORMATION

These highlights do not include all the information needed to use NESINA safely and effectively. See full prescribing information for NESINA.

NESINA (alogliptin) tablets Initial U.S. Approval: 2013

-----INDICATIONS AND USAGE------

NESINA is a dipeptidyl peptidase-4 (DPP-4) inhibitor indicated as an adjunct to diet and exercise to improve glycemic control in adults with type 2 diabetes mellitus. (1.1, 14)

Limitation of Use: Not for treatment of type 1 diabetes or diabetic ketoacidosis. (1.2)

-----DOSAGE AND ADMINISTRATION------

- The recommended dose in patients with normal renal function or mild renal impairment is 25 mg once daily. (2.1)
- Can be taken with or without food. (2.1)
- Adjust dose if moderate or severe renal impairment or end-stage renal disease (ESRD). (2.2)

Degree of Renal Impairment	Creatinine Clearance (mL/min)	Recommended Dosing
Moderate	≥30 to <60	12.5 mg once daily
Severe/ESRD	<30	6.25 mg once daily

-----DOSAGE FORMS AND STRENGTHS------DOSAGE FORMS AND STRENGTHS------

Tablets: 25 mg, 12.5 mg and 6.25 mg (3)

-----CONTRAINDICATIONS------

History of a serious hypersensitivity reaction to alogliptin-containing products, such as anaphylaxis, angioedema or severe cutaneous adverse reactions. (4)

FULL PRESCRIBING INFORMATION: CONTENTS*

1 INDICATIONS AND USAGE

Monotherapy and Combination Therapy
 Limitation of Use

DOSAGE AND ADMINISTRATION

- 2.1 Recommended Dosing
- 2.2 Patients with Renal Impairment
- DOSAGE FORMS AND STRENGTHS

4 CONTRAINDICATIONS

2

3

- 5 WARNINGS AND PRECAUTIONS
 - 5.1 Pancreatitis
 - 5.2 Hypersensitivity Reactions
 - 5.3 Hepatic Effects
 - 5.4 Use with Medications Known to Cause Hypoglycemia
 - 5.5 Macrovascular Outcomes

6 ADVERSE REACTIONS

- 6.1 Clinical Studies Experience
- 6.2 Postmarketing Experience

7 DRUG INTERACTIONS

8 USE IN SPECIFIC POPULATIONS

- 8.1 Pregnancy
- 8.3 Nursing Mothers

------WARNINGS AND PRECAUTIONS------

- Acute pancreatitis: There have been postmarketing reports of acute pancreatitis. If pancreatitis is suspected, promptly discontinue NESINA. (5.1)
- Hypersensitivity: There have been postmarketing reports of serious hypersensitivity reactions in patients treated with NESINA such as anaphylaxis, angioedema and severe cutaneous adverse reactions. In such cases, promptly discontinue NESINA, assess for other potential causes, institute appropriate monitoring and treatment, and initiate alternative treatment for diabetes. (5.2)
- Hepatic effects: Postmarketing reports of hepatic failure, sometimes fatal. Causality cannot be excluded. If liver injury is detected, promptly interrupt NESINA and assess patient for probable cause, then treat cause if possible, to resolution or stabilization. Do not restart NESINA if liver injury is confirmed and no alternative etiology can be found. (5.3)
- Hypoglycemia: When an insulin secretagogue (e.g. sulfonylurea) or insulin is used in combination with NESINA, a lower dose of the insulin secretagogue or insulin may be required to minimize the risk of hypoglycemia. (5.4)
- Macrovascular outcomes: There have been no clinical studies establishing conclusive evidence of macrovascular risk reduction with NESINA or any other antidiabetic drug. (5.5)

-----ADVERSE REACTIONS------

Common adverse reactions (reported in \geq 4% of patients treated with NESINA 25 mg and more frequently than in patients who received placebo) are: nasopharyngitis, headache, and upper respiratory tract infection. (6.1)

To report SUSPECTED ADVERSE REACTIONS, contact Takeda Pharmaceuticals at 1-877-TAKEDA-7 (1-877-825-3327) or FDA at 1-800-FDA-1088 or www.fda.gov/medwatch.

See 17 for PATIENT COUNSELING INFORMATION and Medication Guide

Revised: 01/2013

- 8.4 Pediatric Use
- 8.5 Geriatric Use
- 8.6 Hepatic Impairment

10 OVERDOSAGE

- 11 DESCRIPTION
- 12 CLINICAL PHARMACOLOGY
 - 12.1 Mechanism of Action
 - 12.2 Pharmacodynamics
 - 12.3 Pharmacokinetics
- 13 NONCLINICAL TOXICOLOGY

13.1 Carcinogenesis, Mutagenesis, Impairment of Fertility

- 14 CLINICAL STUDIES
 - 14.1 Patients with Inadequate Glycemic Control on Diet and Exercise
 - 14.2 Combination Therapy
- 16 HOW SUPPLIED/STORAGE AND HANDLING
- 17 PATIENT COUNSELING INFORMATION 17.1 Instructions
- * Sections or subsections omitted from the full prescribing information are not listed

1 FULL PRESCRIBING INFORMATION

2 1 INDICATIONS AND USAGE

3 **1.1** Monotherapy and Combination Therapy

- NESINA is indicated as an adjunct to diet and exercise to improve glycemic control in 4
- adults with type 2 diabetes mellitus in multiple clinical settings [see Clinical Studies 5 6 (14)].

7 1.2 Limitation of Use

- NESINA should not be used in patients with type 1 diabetes mellitus or for the treatment 8
- of diabetic ketoacidosis, as it would not be effective in these settings. 9

10 2 DOSAGE AND ADMINISTRATION

11 2.1 Recommended Dosing

- The recommended dose of NESINA is 25 mg once daily. 12
- 13 NESINA may be taken with or without food.

14 2.2 Patients with Renal Impairment

- 15 No dose adjustment of NESINA is necessary for patients with mild renal impairment
- (creatinine clearance [CrCl] ≥60 mL/min). 16
- 17 The dose of NESINA is 12.5 mg once daily for patients with moderate renal impairment (CrCl \geq 30 to <60 mL/min). 18
- 19 The dose of NESINA is 6.25 mg once daily for patients with severe renal impairment
- (CrCl ≥15 to <30 mL/min) or with end-stage renal disease (ESRD) (CrCl <15 mL/min or 20

requiring hemodialysis). NESINA may be administered without regard to the timing of 21

- dialysis. NESINA has not been studied in patients undergoing peritoneal dialysis [see 22
- Clinical Pharmacology (12.3)]. 23
- 24 Because there is a need for dose adjustment based upon renal function, assessment of
- 25 renal function is recommended prior to initiation of NESINA therapy and periodically thereafter. 26

27 3 DOSAGE FORMS AND STRENGTHS

- 28 25 mg tablets are light red, oval, biconvex, film-coated, with "TAK ALG-25" printed • on one side. 29
- 30 12.5 mg tablets are yellow, oval, biconvex, film-coated, with "TAK ALG-12.5" printed on one side. 31
- 6.25 mg tablets are light pink, oval, biconvex, film-coated, with "TAK ALG-6.25" 32 33 printed on one side.

34 4 CONTRAINDICATIONS

History of a serious hypersensitivity reaction to alogliptin-containing products, such as 35

anaphylaxis, angioedema or severe cutaneous adverse reactions. 36

37 5 WARNINGS AND PRECAUTIONS

38 5.1 Pancreatitis

There have been postmarketing reports of acute pancreatitis in patients taking NESINA. After initiation of NESINA, patients should be observed carefully for signs and symptoms of pancreatitis. If pancreatitis is suspected, NESINA should promptly be discontinued and appropriate management should be initiated. It is unknown whether patients with a history of pancreatitis are at increased risk for the development of pancreatitis while using NESINA.

45 **5.2 Hypersensitivity Reactions**

46 There have been postmarketing reports of serious hypersensitivity reactions in patients treated with NESINA. These reactions include anaphylaxis, angioedema, and severe 47 48 cutaneous adverse reactions including Stevens-Johnson syndrome. If a serious 49 hypersensitivity reaction is suspected, discontinue NESINA, assess for other potential 50 causes for the event, and institute alternative treatment for diabetes [see Adverse 51 *Reactions (6.2)].* Use caution in a patient with a history of angioedema with another 52 DPP-4 inhibitor because it is unknown whether such patients will be predisposed to 53 angioedema with NESINA.

54 5.3 Hepatic Effects

55 There have been postmarketing reports of fatal and non-fatal hepatic failure in patients 56 taking NESINA, although some of the reports contain insufficient information necessary 57 to establish the probable cause *[see Adverse Reactions (6.2)]*. In randomized controlled 58 studies, serum alanine aminotransferase (ALT) elevations greater than three times the 59 upper limit of normal (ULN) were observed: 1.3% in alogliptin-treated patients and 1.5% 60 in all comparator-treated patients.

Patients with type 2 diabetes may have fatty liver disease which may cause liver test
abnormalities, and they may also have other forms of liver disease, many of which can
be treated or managed. Therefore, obtaining a liver test panel and assessing the patient
before initiating NESINA therapy is recommended. In patients with abnormal liver tests,
NESINA should be initiated with caution.

Measure liver tests promptly in patients who report symptoms that may indicate liver injury, including fatigue, anorexia, right upper abdominal discomfort, dark urine or jaundice. In this clinical context, if the patient is found to have clinically significant liver enzyme elevations and if abnormal liver tests persist or worsen, NESINA should be interrupted and investigation done to establish the probable cause. NESINA should not be restarted in these patients without another explanation for the liver test abnormalities.

73 **5.4** Use with Medications Known to Cause Hypoglycemia

- 14 Insulin and insulin secretagogues, such as sulfonylureas, are known to cause
- 75 hypoglycemia. Therefore, a lower dose of insulin or insulin secretagogue may be
- required to minimize the risk of hypoglycemia when used in combination with NESINA.

77 **5.5 Macrovascular Outcomes**

- 78 There have been no clinical studies establishing conclusive evidence of macrovascular
- risk reduction with NESINA or any other antidiabetic drug.

80 6 ADVERSE REACTIONS

81 6.1 Clinical Studies Experience

Because clinical trials are conducted under widely varying conditions, adverse reaction rates observed in the clinical trials of a drug cannot be directly compared to rates in the clinical trials of another drug and may not reflect the rates observed in clinical practice.

85 Approximately 8500 patients with type 2 diabetes have been treated with NESINA in 14 86 randomized, double-blind, controlled clinical trials with approximately 2900 subjects 87 randomized to placebo and approximately 2200 to an active comparator. The mean exposure to NESINA was 40 weeks with more than 2400 subjects treated for more than 88 89 one year. Among these patients, 63% had a history of hypertension, 51% had a history 90 of dyslipidemia, 25% had a history of myocardial infarction, 8% had a history of unstable 91 angina, and 7% had a history of congestive heart failure. The mean duration of diabetes was 7 years, the mean body mass index (BMI) was 31 kg/m² (51% of patients had a 92 93 BMI \geq 30 kg/m²), and the mean age was 57 years (24% of patients \geq 65 years of age).

⁹⁴ Two placebo-controlled monotherapy trials of 12 and 26 weeks of duration were

95 conducted in patients treated with NESINA 12.5 mg daily, NESINA 25 mg daily and

96 placebo. Four placebo-controlled add-on combination therapy trials of 26 weeks

97 duration were also conducted: with metformin, with a sulfonylurea, with a

98 thiazolidinedione, and with insulin.

99 Five placebo-controlled trials of 16 weeks up through two years in duration were

- 100 conducted in combination with metformin, in combination with pioglitazone and with 101 pioglitazone added to a background of metformin therapy.
- Three active-controlled trials of 52 weeks in duration were conducted in patients treated
 with pioglitazone and metformin, in combination with metformin and as monotherapy
 compared to glipizide.

In a pooled analysis of these 14 controlled clinical trials, the overall incidence of adverse
events was 66% in patients treated with NESINA 25 mg compared to 62% with placebo
and 70% with active comparator. Overall discontinuation of therapy due to adverse
events was 4.7% with NESINA 25 mg compared to 4.5% with placebo or 6.2% with
active comparator.

- Adverse reactions reported in \geq 4% of patients treated with NESINA 25 mg and more
- 111 frequently than in patients who received placebo are summarized in *Table 1*.
- 112

113

Table 1. Adverse Reactions Reported in ≥4% Patients Treated with NESINA 25 mg and More Frequently Than in Patients Given Placebo in Pooled Studies						
	Number of Patients (%) NESINA Placebo Active 25 mg Comparator					
	N=5902	N=2926	N=2257			
Nasopharyngitis	257 (4.4)	89 (3.0)	113 (5.0)			
Headache	247 (4.2)	72 (2.5)	121 (5.4)			
Upper respiratory tract infection	247 (4.2)	61 (2.1)	113 (5.0)			

114 Pancreatitis

In the clinical trial program, pancreatitis was reported in 11 of 5902 (0.2%) patients
 receiving NESINA 25 mg daily compared to 5 of 5183 (<0.1%) patients receiving all
 comparators.

118 Hypersensitivity Reactions

In a pooled analysis, the overall incidence of hypersensitivity reactions was 0.6%
 with NESINA 25 mg compared to 0.8% with all comparators. A single event of serum
 sickness was reported in a patient treated with NESINA 25 mg.

122 Hypoglycemia

Hypoglycemic events were documented based upon a blood glucose value and/orclinical signs and symptoms of hypoglycemia.

125 In the monotherapy study, the incidence of hypoglycemia was 1.5% in patients

treated with NESINA compared to 1.6% with placebo. The use of NESINA as add-on

127 therapy to glyburide or insulin did not increase the incidence of hypoglycemia

compared to placebo. In a monotherapy study comparing NESINA to a sulfonylurea

- in elderly patients, the incidence of hypoglycemia was 5.4% with NESINA compared
- to 26% with glipizide *(Table 2)*.

131

Studies when NESINA was Metformin, Pioglitazone, or	Used as Add-on Therap	nd Active-Controlled y to Glyburide, Insulin,
Add-on to Glyburide (26 Weeks)	NESINA 25 mg + Glyburide	Placebo + Glyburide
	N=198	N=99
Overall (%)	19 (9.6)	11 (11.1)
Severe (%) [†]	0	1 (1)
Add-on to Insulin (+/- Metformin) (26 Weeks)	NESINA 25 mg + Insulin (+/- Metformin)	Placebo + Insulin (+/- Metformin)
	N=129	N=129
Overall (%)	35 (27)	31 (24)
Severe (%) [†]	1 (0.8)	2 (1.6)
Add-on to Metformin (26 Weeks)	NESINA 25 mg + Metformin	Placebo + Metformin
	N=207	N=104
Overall (%)	0	3 (2.9)
Severe (%) [†]	0	0
Add-on to Pioglitazone (± Metformin or Sulfonylurea) (26 Weeks)	NESINA 25 mg + Pioglitazone	Placebo + Pioglitazone
	N=199	N=97
Overall (%)	14 (7.0)	5 (5.2)
Severe (%) [†]	0	1 (1)
Compared to Glipizide (52 Weeks)	NESINA 25 mg	Glipizide
	N=222	N=219
Overall (%)	12 (5.4)	57 (26)
Severe (%) [†]	0	3 (1.4)
Add on to Metformin (26 Weeks)	NESINA 25 mg	Metformin 500 mg twice daily
	N=112	N=109

Page 7 of 30

Overall (%)	2 (1.8)	2 (1.8)
Severe (%) [†]	0	0
Add on to Metformin Compared to Glipizide (52 Weeks)	NESINA 25 mg + Metformin	Glipizide + Metformin
	N=877	N=869
Overall (%)	12 (1.4)	207 (23.8)
Severe (%) [†]	0	4 (0.5)

*Adverse reactions of hypoglycemia were based on all reports of symptomatic and asymptomatic hypoglycemia; a concurrent glucose measurement was not required; intent-to-treat population.

[†]Severe events of hypoglycemia were defined as those events requiring medical assistance or exhibiting depressed level or loss of consciousness or seizure.

132 Vital Signs

133 No clinically meaningful changes in vital signs or in electrocardiograms were observed 134 in patients treated with NESINA.

135 Laboratory Tests

136 No clinically meaningful changes in hematology, serum chemistry, or urinalysis were 137 observed in patients treated with NESINA.

138 **6.2 Postmarketing Experience**

- 139 The following adverse reactions have been identified during the postmarketing use of
- 140 NESINA outside the United States. Because these reactions are reported voluntarily
- 141 from a population of uncertain size, it is not always possible to reliably estimate their
- 142 frequency or establish a causal relationship to drug exposure.
- 143 Hypersensitivity reactions including anaphylaxis, angioedema, rash, urticaria, and
- severe cutaneous adverse reactions including Stevens-Johnson syndrome; hepatic
- 145 enzyme elevations; fulminant hepatic failure; and acute pancreatitis.

1467**DRUG INTERACTIONS**

- 147 NESINA is primarily renally excreted. Cytochrome (CYP) P450-related metabolism is
- negligible. No significant drug-drug interactions were observed with the CYP-substrates
- or inhibitors tested, or with renally excreted drugs [see Clinical Pharmacology (12.3)].

150 8 USE IN SPECIFIC POPULATIONS

151 8.1 Pregnancy

152 Pregnancy Category B

- 153 No adequate or well-controlled studies in pregnant women have been conducted with
- 154 NESINA. Based on animal data, NESINA is not predicted to increase the risk of
- developmental abnormalities. Because animal reproduction studies are not always

- 156 predictive of human risk and exposure, NESINA, like other antidiabetic medications,
- 157 should be used during pregnancy only if clearly needed.
- 158 Alogliptin administered to pregnant rabbits and rats during the period of organogenesis
- 159 was not teratogenic at doses of up to 200 and 500 mg/kg, or 149-times and 180-times, 160 respectively, the clinical dose based on plasma drug exposure (AUC).
- 161 Doses of alogliptin up to 250 mg/kg (approximately 95-times clinical exposure based on
- AUC) given to pregnant rats from gestation day 6 to lactation day 20 did not harm the
- 163 developing embryo or adversely affect growth and development of offspring.
- 164 Placental transfer of alogliptin into the fetus was observed following oral dosing to 165 pregnant rats.

166 **8.3 Nursing Mothers**

- Alogliptin is secreted in the milk of lactating rats in a 2:1 ratio to plasma. It is not known whether alogliptin is excreted in human milk. Because many drugs are excreted in human milk, caution should be exercised when NESINA is administered to a nursing
- woman.

171 **8.4 Pediatric Use**

172 Safety and effectiveness of NESINA in pediatric patients have not been established.

173 8.5 Geriatric Use

Of the total number of patients (N=8507) in clinical safety and efficacy studies treated
with NESINA, 2064 (24.3%) patients were 65 years and older and 341 (4%) patients
were 75 years and older. No overall differences in safety or effectiveness were
observed between patients 65 years and over and younger patients. While this clinical
experience has not identified differences in responses between the elderly and younger
patients, greater sensitivity of some older individuals cannot be ruled out.

180 8.6 Hepatic Impairment

- No dose adjustments are required in patients with mild to moderate hepatic impairment
 (Child-Pugh Grade A and B) based on insignificant change in systemic exposures (e.g.,
 AUC) compared to subjects with normal hepatic function in a pharmacokinetic study.
 NESINA has not been studied in patients with severe hepatic impairment (Child-Pugh
 Grade C). Use caution when administering NESINA to patients with liver disease [see
- 186 Warnings and Precautions (5.3)].

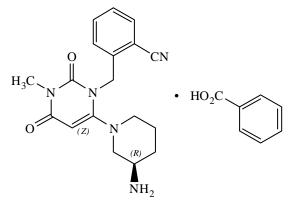
187 **10 OVERDOSAGE**

- 188 The highest doses of NESINA administered in clinical trials were single doses of 800
- 189 mg to healthy subjects and doses of 400 mg once daily for 14 days to patients with type
- 190 2 diabetes (equivalent to 32 times and 16 times the maximum recommended clinical
- 191 dose of 25 mg, respectively). No serious adverse events were observed at these doses.
- 192 In the event of an overdose, it is reasonable to institute the necessary clinical monitoring
- and supportive therapy as dictated by the patient's clinical status. Per clinical judgment,
- it may be reasonable to initiate removal of unabsorbed material from the gastrointestinaltract.

- Alogliptin is minimally dialyzable; over a 3-hour hemodialysis session, approximately 7%
- 197 of the drug was removed. Therefore, hemodialysis is unlikely to be beneficial in an
- 198 overdose situation. It is not known if NESINA is dialyzable by peritoneal dialysis.

199 **11 DESCRIPTION**

- 200 NESINA tablets contain the active ingredient alogliptin, which is a selective, orally-
- 201 bioavailable inhibitor of the enzymatic activity of dipeptidyl peptidase-4 (DPP-4).
- 202 Chemically, alogliptin is prepared as a benzoate salt, which is identified as 2-({6-[(3*R*)-3-
- aminopiperidin-1-yl]-3-methyl-2,4-dioxo-3,4-dihydropyrimidin-1(2H)-
- 204 yl}methyl)benzonitrile monobenzoate. It has a molecular formula of $C_{18}H_{21}N_5O_2 \cdot C_7H_6O_2$
- and a molecular weight of 461.51 daltons. The structural formula is:



206

Alogliptin benzoate is a white to off-white, crystalline powder containing one asymmetric carbon in the aminopiperidine moiety. It is soluble in dimethylsulfoxide, sparingly soluble in water and methanol, slightly soluble in ethanol, and very slightly soluble in octanol and isopropyl acetate.

Each NESINA tablet contains 34 mg, 17 mg, or 8.5 mg alogliptin benzoate which is equivalent to 25 mg, 12.5 mg, or 6.25 mg, respectively, of alogliptin and the following inactive ingredients: mannitol, microcrystalline cellulose, hydroxypropyl cellulose, croscarmellose sodium, and magnesium stearate. In addition, the film-coating contains the following inactive ingredients: hypromellose, titanium dioxide, ferric oxide (red or yellow), and polyethylene glycol, and is marked with printing ink (Gray F1).

217 12 CLINICAL PHARMACOLOGY

218 **12.1 Mechanism of Action**

219 Increased concentrations of the incretin hormones such as glucagon-like peptide-1

(GLP-1) and glucose-dependent insulinotropic polypeptide (GIP) are released into the

- 221 bloodstream from the small intestine in response to meals. These hormones cause
- insulin release from the pancreatic beta cells in a glucose-dependent manner but are
- inactivated by the DPP-4 enzyme within minutes. GLP-1 also lowers glucagon secretion
- from pancreatic alpha cells, reducing hepatic glucose production. In patients with type 2
- diabetes, concentrations of GLP-1 are reduced but the insulin response to GLP-1 is
- preserved. Alogliptin is a DPP-4 inhibitor that slows the inactivation of the incretin
- 227 hormones, thereby increasing their bloodstream concentrations and reducing fasting
- and postprandial glucose concentrations in a glucose-dependent manner in patients

with type 2 diabetes mellitus. Alogliptin selectively binds to and inhibits DPP-4 but not
 DPP-8 or DPP-9 activity *in vitro* at concentrations approximating therapeutic exposures.

231 **12.2 Pharmacodynamics**

- Single-dose administration of NESINA to healthy subjects resulted in a peak inhibition of DPP-4 within 2 to 3 hours after dosing. The peak inhibition of DPP-4 exceeded 93% across doses of 12.5 mg to 800 mg. Inhibition of DPP-4 remained above 80% at 24 hours for doses greater than or equal to 25 mg. Peak and total exposure over 24 hours to active GLP-1 were 3- to 4-fold greater with NESINA (at doses of 25 to 200 mg) than
- placebo. In a 16-week, double-blind, placebo-controlled study, NESINA 25 mg
 demonstrated decreases in postprandial glucagon while increasing postprandial active
- GLP-1 levels compared to placebo over an 8-hour period following a standardized
- meal. It is unclear how these findings relate to changes in overall glycemic control in
- 241 patients with type 2 diabetes mellitus. In this study, NESINA 25 mg demonstrated
- decreases in 2-hour postprandial glucose compared to placebo (-30 mg/dL versus 17
- 243 mg/dL, respectively).
- 244 Multiple-dose administration of alogliptin to patients with type 2 diabetes also resulted in
- a peak inhibition of DPP-4 within 1 to 2 hours and exceeded 93% across all doses (25
- ²⁴⁶ mg, 100 mg, and 400 mg) after a single dose and after 14 days of once-daily dosing. At
- these doses of NESINA, inhibition of DPP-4 remained above 81% at 24 hours after 14days of dosing.

249 Cardiac Electrophysiology

In a randomized, placebo-controlled, 4-arm, parallel-group study, 257 subjects were
administered either alogliptin 50 mg, alogliptin 400 mg, moxifloxacin 400 mg, or placebo
once-daily for a total of 7 days. No increase in QTc was observed with either dose of
alogliptin. At the 400 mg dose, peak alogliptin plasma concentrations were 19-fold
higher than the peak concentrations following the maximum recommended clinical dose
of 25 mg.

256 **12.3 Pharmacokinetics**

- 257 The pharmacokinetics of NESINA has been studied in healthy subjects and in patients
- with type 2 diabetes. After administration of single, oral doses up to 800 mg in healthy subjects, the peak plasma alogliptin concentration (median T_{max}) occurred 1 to 2 hours
- after dosing. At the maximum recommended clinical dose of 25 mg, NESINA was
- eliminated with a mean terminal half-life $(T_{1/2})$ of approximately 21 hours.
- After multiple-dose administration up to 400 mg for 14 days in patients with type 2
- diabetes, accumulation of alogliptin was minimal with an increase in total (i.e., AUC) and
- peak (i.e., C_{max}) alogliptin exposures of 34% and 9%, respectively. Total and peak
- exposure to alogliptin increased proportionally across single doses and multiple doses
- of alogliptin ranging from 25 mg to 400 mg. The inter-subject coefficient of variation for alogliptin AUC was 17%. The pharmacokinetics of NESINA was also shown to be
- alogliptin AUC was 17%. The pharmacokinetics of NESINA was also
 similar in healthy subjects and in patients with type 2 diabetes.

269 **Absorption**

- 270 The absolute bioavailability of NESINA is approximately 100%. Administration of
- 271 NESINA with a high-fat meal results in no significant change in total and peak exposure
- to alogliptin. NESINA may therefore be administered with or without food.

273 **Distribution**

- Following a single, 12.5 mg intravenous infusion of alogliptin to healthy subjects, the
- volume of distribution during the terminal phase was 417 L, indicating that the drug iswell distributed into tissues.
- Alogliptin is 20% bound to plasma proteins.

278 Metabolism

- Alogliptin does not undergo extensive metabolism and 60% to 71% of the dose is excreted as unchanged drug in the urine.
- 281 Two minor metabolites were detected following administration of an oral dose of
- 282 [¹⁴C] alogliptin, *N*-demethylated, M-I (<1% of the parent compound), and *N*-acetylated
- alogliptin, M-II (<6% of the parent compound). M-I is an active metabolite and is an
- inhibitor of DPP-4 similar to the parent molecule; M-II does not display any inhibitory
- activity towards DPP-4 or other DPP-related enzymes. *In vitro* data indicate that
- 286 CYP2D6 and CYP3A4 contribute to the limited metabolism of alogliptin.
- Alogliptin exists predominantly as the (R)-enantiomer (>99%) and undergoes little or no chiral conversion *in vivo* to the (S)-enantiomer. The (S)-enantiomer is not detectable at the 25 mg dose.

290 Excretion

The primary route of elimination of [¹⁴C] alogliptin-derived radioactivity occurs via renal excretion (76%) with 13% recovered in the feces, achieving a total recovery of 89% of the administered radioactive dose. The renal clearance of alogliptin (9.6 L/hr) indicates some active renal tubular secretion and systemic clearance was 14.0 L/hr.

295 Specific Populations

296 Renal Impairment

- A single-dose, open-label study was conducted to evaluate the pharmacokinetics of alogliptin 50 mg in patients with chronic renal impairment compared with healthy subjects.
- 300 In patients with mild renal impairment (creatinine clearance (CrCl) ≥60 to <90 mL/min),
- 301 an approximate 1.2-fold increase in plasma AUC of alogliptin was observed. Because
- 302 increases of this magnitude are not considered clinically relevant, dose adjustment for
- 303 patients with mild renal impairment is not recommended.
- 304 In patients with moderate renal impairment (CrCl ≥30 to <60 mL/min), an approximate
- 305 2-fold increase in plasma AUC of alogliptin was observed. To maintain similar systemic
- 306 exposures of NESINA to those with normal renal function, the recommended dose is
- 307 12.5 mg once daily in patients with moderate renal impairment.
- 308 In patients with severe renal impairment (CrCl ≥15 to <30 mL/min) and end-stage renal
- 309 disease (CrCl <15 mL/min or requiring dialysis), an approximate 3- and 4-fold increase
- in plasma AUC of alogliptin were observed, respectively. Dialysis removed
- 311 approximately 7% of the drug during a 3-hour dialysis session. NESINA may be
- administered without regard to the timing of the dialysis. To maintain similar systemic
- 313 exposures of NESINA to those with normal renal function, the recommended dose is

6.25 mg once daily in patients with severe renal impairment, as well as in patients with end-stage renal disease requiring dialysis.

316 Hepatic Impairment

- 317 Total exposure to alogliptin was approximately 10% lower and peak exposure was
- 318 approximately 8% lower in patients with moderate hepatic impairment (Child-Pugh
- Grade B) compared to healthy subjects. The magnitude of these reductions is not
- 320 considered to be clinically meaningful. Patients with severe hepatic impairment (Child-
- 321 Pugh Grade C) have not been studied. Use caution when administering NESINA to
- 322 patients with liver disease [see Use in Specific Populations (8.6) and Warnings and
- 323 *Precautions (5.3)*].

324 **Gender**

No dose adjustment of NESINA is necessary based on gender. Gender did not have any clinically meaningful effect on the pharmacokinetics of alogliptin.

327 Geriatric

- 328 No dose adjustment of NESINA is necessary based on age. Age did not have any
- 329 clinically meaningful effect on the pharmacokinetics of alogliptin.

330 Pediatric

331 Studies characterizing the pharmacokinetics of alogliptin in pediatric patients have not 332 been performed.

333 **Race**

- 334 No dose adjustment of NESINA is necessary based on race. Race (White, Black, and
- Asian) did not have any clinically meaningful effect on the pharmacokinetics of
- alogliptin.

337 **Drug Interactions**

338 In Vitro Assessment of Drug Interactions

- 339 In vitro studies indicate that alogliptin is neither an inducer of CYP1A2, CYP2B6,
- 340 CYP2C9, CYP2C19, and CYP3A4, nor an inhibitor of CYP1A2, CYP2C8, CYP2C9,
- 341 CYP2C19, CYP3A4 and CYP2D6 at clinically relevant concentrations.

342 In Vivo Assessment of Drug Interactions

343 Effects of Alogliptin on the Pharmacokinetics of Other Drugs

- 344 In clinical studies, alogliptin did not meaningfully increase the systemic exposure to the
- following drugs that are metabolized by CYP isozymes or excreted unchanged in urine
- 346 (Figure 1). No dose adjustment of NESINA is recommended based on results of the
- 347 described pharmacokinetic studies.

Page 13 of 30

348 Figure 1. Effect of Alogliptin on the Pharmacokinetic Exposure to Other Drugs

ALOGLIPTIN	Coadministrated Drug	PK		Ratio and 90% Cl	Recommendation
Renally Excreted: ALOGLIPTIN 100 mg Once daily for 6 days	METFORMIN 1000 mg Twice daily for 6 days	AUC Cmax			No dose adjustment
ALOGLIPTIN 100 mg Once daily for 6 days	CIMETIDINE 400 mg Once daily for 8 days	AUC Cmax			No dose adjustment
CYP1A2 Substrate: ALOGLIPTIN 25 mg	(R)-WARFARIN*	AUC			No doce editoriane
Once daily for 7 days	Once daily for 7 days	Cmax			No dose adjustment
ALOGLIPTIN 100 mg Once daily for 7 days	CAFFEINE 200 mg** Single Dose	AUC Cmax	ļ		No dose adjustment
CYP2C8 Substrate:					
ALOGLIPTIN 25 mg Once daily for 12 days	PIOGLITAZONE 45 mg Once daily for 12 days	AUC Cmax			No dose adjustment
CYP2C9 Substrate:					
ALOGLIPTIN 25 mg Once daily for 8 days	GLYBURIDE 5 mg Single Dose	AUC Cmax			No dose adjustment
ALOGLIPTIN 25 mg Once daily for 7 days	(S)-WARFARIN* Once daily for 7 days	AUC Cmax	ļ		No dose adjustment
ALOGLIPTIN 100 mg Once daily for 7 days	TOLBUTAMIDE 500 mg** Single Dose	AUC Cmax	ļ		No dose adjustment
CYP2D6 Substrate:					
ALOGLIPTIN 100 mg Once daily for 7 days	DEXTROMETHORPHAN 30 mg** Single Dose	AUC Cmax			No dose adjustment
CYP3A4 Substrate:					
ALOGLIPTIN 25 mg Once daily for 7 days	ATORVASTATIN 80 mg Once daily for 7 days	AUC Cmax	į		No dose adjustment
ALOGLIPTIN 25 mg Once daily for 21 days	ETHINYL ESTRADIOL 35 mcg Once daily for 21 days	AUC Cmax	ļ		No dose adjustment
ALOGLIPTIN 25 mg Once daily for 21 days	NORETHINDRONE 1 mg Once daily for 21 days	AUC Cmax	ļ		No dose adjustment
ALOGLIPTIN 100 mg Once daily for 7 days	MIDAZOLAM 4 mg** Single Dose	AUC Cmax	ļ		No dose adjustment
Pgp Substrate:			į.		
ALOGLIPTIN 25 mg Once daily for 10 days	DIGOXIN 0.2 mg Once daily for 10 days	AUC Cmax			No dose adjustment
ALOGLIPTIN 100 mg Once daily for 7 days	FEXOFENADINE 80 mg** Single Dose	AUC Cmax			No dose adjustment
		0	.6 0.8	1.0 1.2 1.4 1.6	
			Ratio of A	Alogliptin + Other Drug vs Other Drug	

349

350 351 *warfarin was given once daily at a stable dose in the range of 1 mg to 10 mg. Alogliptin had no significant effect on the prothrombin time (PT) or International Normalized Ratio (INR).

- 352 353 **caffeine (1A2 substrate), tolbutamide (2C9 substrate), dextromethorphan (2D6 substrate), midazolam (3A4
- substrate), and fexofenadine (P-gp substrate) were administered as a cocktail.

354 Effects of Other Drugs on the Pharmacokinetics of Alogliptin

There are no clinically meaningful changes in the pharmacokinetics of alogliptin when 355

- NESINA is administered concomitantly with the drugs described below (Figure 2). 356
- 357

Page 14 of 30

Coadministrated Drug	ALOGLIPTIN	PK	Ratio and 90% CI	Recommendation
Renally Excreted: METFORMIN 1000 mg BID Twice daily for 6 days	ALOGLIPTIN 100 mg Once daily for 6 days	AUC Cmax		No dose adjustment No dose adjustment
CIMETIDINE 400 mg Once daily for 6 days	ALOGLIPTIN 100 mg Once daily for 6 days	AUC Cmax		No dose adjustment No dose adjustment
CYP2C8/9 Inhibitor: GEMFIBROZIL 600 mg Twice daily for 7 days	ALOGLIPTIN 25 mg Single Dose	AUC Cmax		No dose adjustment No dose adjustment
CYP2C8 Substrate: PIOGLITAZONE 45 mg Once daily for 12 days	ALOGLIPTIN 25 mg Once daily for 12 days	AUC Cmax		No dose adjustment No dose adjustment
CYP2C9 Inhibitor: FLUCONAZOLE 200 mg Once daily for 7 days	ALOGLIPTIN 25 mg Single Dose	AUC Cmax		No dose adjustment No dose adjustment
CYP3A4 Inhibitor: KETOCONAZOLE 400 mg Once daily for 7 days	ALOGLIPTIN 25 mg Single Dose	AUC Cmax		No dose adjustment No dose adjustment
ATORVASTATIN 80 mg Once daily for 7 days	ALOGLIPTIN 25 mg Once daily for 7 days	AUC Cmax		No dose adjustment No dose adjustment
Pgp Inhibitor: CYCLOSPORINE 600 mg Single Dose	ALOGLIPTIN 25 mg Single Dose	AUC Cmax		No dose adjustment No dose adjustment
Pgp Substrate: DIGOXIN 0.2 mg Once daily for 10 days	ALOGLIPTIN 25 mg Once daily for 10 days	AUC Cmax		No dose adjustment No dose adjustment
		0.6	0.8 1.0 1.2 1.4	1.6
			Ratio of Alogliptin + Other Drug vs Aloglipt	in

358 Figure 2. Effect of Other Drugs on the Pharmacokinetic Exposure of Alogliptin

359

360

361 13 NONCLINICAL TOXICOLOGY

362 **13.1 Carcinogenesis, Mutagenesis, Impairment of Fertility**

Rats were administered oral doses of 75, 400, and 800 mg/kg alogliptin for 2 years. No 363 drug-related tumors were observed up to 75 mg/kg or approximately 32 times the 364 maximum recommended clinical dose of 25 mg, based on AUC exposure. At higher 365 doses (approximately 308 times the maximum recommended clinical dose of 25 mg), a 366 367 combination of thyroid C-cell adenomas and carcinomas increased in male but not female rats. No drug-related tumors were observed in mice after administration of 50, 368 369 150, or 300 mg/kg alogliptin for 2 years, or up to approximately 51-times the maximum recommended clinical dose of 25 mg, based on AUC exposure. 370

Alogliptin was not mutagenic or clastogenic, with and without metabolic activation, in the Ames test with *S. typhimurium* and *E. coli* or the cytogenetic assay in mouse lymphoma cells. Alogliptin was negative in the *in vivo* mouse micronucleus study.

- In a fertility study in rats, alogliptin had no adverse effects on early embryonic
- development, mating, or fertility, at doses up to 500 mg/kg, or approximately 172-times the clinical dose based on plasma drug exposure (AUC).
- 376 the childen dose based on plasma drug exposure

377 14 CLINICAL STUDIES

- 378 NESINA has been studied as monotherapy and in combination with metformin, a
- 379 sulfonylurea, a thiazolidinedione (either alone or in combination with metformin or a
- sulfonylurea), and insulin (either alone or in combination with metformin).

- 381 A total of 8673 patients with type 2 diabetes were randomized in 10 double-blind,
- 382 placebo- or active-controlled clinical safety and efficacy studies conducted to evaluate
- the effects of NESINA on glycemic control. The racial distribution of patients exposed to
- 384 study medication was 68% Caucasian, 15% Asian, 7% Black, and 9% other racial
- 385 groups. The ethnic distribution was 30% Hispanic. Patients had an overall mean age of
- 386 55 years (range 21 to 80 years).
- 387 In patients with type 2 diabetes, treatment with NESINA produced clinically meaningful
- 388 and statistically significant improvements in A1C compared to placebo. As is typical for
- trials of agents to treat type 2 diabetes, the mean reduction in A1C with NESINA
- appears to be related to the degree of A1C elevation at baseline.
- 391 NESINA had similar changes from baseline in serum lipids compared to placebo.

14.1 Patients with Inadequate Glycemic Control on Diet and Exercise

A total of 1768 patients with type 2 diabetes participated in three double-blind studies to

evaluate the efficacy and safety of NESINA in patients with inadequate glycemic control
 on diet and exercise. All three studies had a 4-week, single-blind, placebo run-in period

followed by a 26-week randomized treatment period. Patients who failed to meet pre-

- 397 specified hyperglycemic goals during the 26-week treatment periods received glycemic
- 398 rescue therapy.
- In a 26-week, double-blind, placebo-controlled study, a total of 329 patients (mean
- 400 baseline A1C = 8%) were randomized to receive NESINA 12.5 mg, NESINA 25 mg, or
- 401 placebo once daily. Treatment with NESINA 25 mg resulted in statistically significant
- 402 improvements from baseline in A1C and fasting plasma glucose (FPG) compared to
- 403 placebo at Week 26 *(Table 3)*. A total of 8% of patients receiving NESINA 25 mg and
- 404 30% of those receiving placebo required glycemic rescue therapy.
- 405 Improvements in A1C were not affected by gender, age, or baseline BMI.
- 406 The mean change in body weight with NESINA was similar to placebo.

	NESINA 25 mg	Placebo
A1C (%)	N=128	N=63
Baseline (mean)	7.9	8.0
Change from baseline (adjusted mean [†])	-0.6	0
Difference from placebo (adjusted mean [†] with 95% confidence interval)	-0.6 [‡] (-0.8, -0.3)	_
% of patients (n/N) achieving A1C ≤7%	44% (58/131) [‡]	23% (15/64)
Fasting Plasma Glucose (mg/dL)	N=129	N=64
Baseline (mean)	172	173
Change from baseline (adjusted mean [†])	-16	11
Difference from placebo (adjusted mean [†] with 95% confidence interval)	-28 [‡] (-40, -15)	_

^{*}Intent-to-treat population using last observation on study.

[†]Least squares means adjusted for treatment, baseline value, geographic region, and duration of _diabetes.

[‡]p<0.01 compared to placebo.

407 In a 26-week, double-blind, active-controlled study, a total of 655 patients (mean

408 baseline A1C = 8.8%) were randomized to receive NESINA 25 mg alone, pioglitazone

409 30 mg alone, NESINA 12.5 mg with pioglitazone 30 mg, or NESINA 25 mg with

410 pioglitazone 30 mg once daily. Coadministration of NESINA 25 mg with pioglitazone 30

411 mg resulted in statistically significant improvements from baseline in A1C and FPG

412 compared to NESINA 25 mg alone and to pioglitazone 30 mg alone (Table 4). A total of

413 3% of patients receiving NESINA 25 mg coadministered with pioglitazone 30 mg, 11%

414 of those receiving NESINA 25 mg alone, and 6% of those receiving pioglitazone 30 mg

415 alone required glycemic rescue.

416 Improvements in A1C were not affected by gender, age, or baseline BMI.

417 The mean increase in body weight was similar between pioglitazone alone and NESINA

418 when coadministered with pioglitazone.

	NESINA	Pioglitazone	NESINA 25 mg
	25 mg	30 mg	+ Pioglitazone 30 mg
A1C (%)	N=160	N=153	N=158
Baseline (mean)	8.8	8.8	8.8
Change from baseline (adjusted mean [†])	-1.0	-1.2	-1.7
Difference from NESINA 25 mg (adjusted mean [†] with 95% confidence interval)	_	_	-0.8 [‡] (-1.0, -0.5)
Difference from pioglitazone 30 mg (adjusted mean [†] with 95% confidence interval)	_	_	-0.6 [‡] (-0.8, -0.3)
% of patients (n/N) achieving A1C ≤7%	24% (40/164)	34% (55/163)	63% (103/164) [‡]
Fasting Plasma Glucose (mg/dL)	N=162	N=157	N=162
Baseline (mean)	189	189	185
Change from baseline (adjusted mean [†])	-26	-37	-50
Difference from NESINA 25 mg (adjusted mean [†] with 95%confidence interval)	—	_	-24 [‡] (-34, -15)
Difference from pioglitazone 30 mg (adjusted mean [†] with 95%confidence interval)	_	_	-13 [‡] (-22, -4)

*Intent-to-treat population using last observation carried forward.

[†]Least squares means adjusted for treatment, geographic region, and baseline value. [‡]p<0.01 compared to NESINA 25 mg or pioglitazone 30 mg.

419

420 In a 26-week, double-blind, placebo-controlled study, a total of 784 patients 421 inadequately controlled on diet and exercise alone (mean baseline A1C = 8.4%) were 422 randomized to 1 of 7 treatment groups: placebo; metformin HCI 500 mg or metformin 423 HCI 1000 mg twice daily, NESINA 12.5 mg twice daily, or NESINA 25 mg daily; NESINA 424 12.5 mg in combination with metformin HCI 500 mg or metformin HCI 1000 mg twice 425 daily. Both coadministration treatment arms (NESINA 12.5 mg + metformin HCI 500 mg and NESINA 12.5 mg + metformin HCI 1000 mg) resulted in statistically significant 426 427 improvements in A1C and FPG when compared with their respective individual 428 alogliptin and metformin component regimens (Table 5). Coadministration treatment 429 arms demonstrated improvements in 2-hour postprandial glucose (PPG) compared to NESINA alone or metformin alone (Table 5). A total of 12.3% of patients receiving 430 431 NESINA 12.5 mg + metformin HCI 500 mg, 2.6% of patients receiving NESINA 12.5 mg 432 + metformin HCI 1000 mg, 17.3% of patients receiving NESINA 12.5 mg, 22.9% of 433 patients receiving metformin HCI 500 mg, 10.8% of patients receiving metformin HCI 1000 mg and 38.7% of patients receiving placebo required glycemic rescue. 434 435 Improvements in A1C were not affected by gender, age, race, or baseline BMI. The 436 mean decrease in body weight was similar between metformin alone and NESINA when

- 437 coadministered with metformin.
- 438

Page 19 of 30

439

	Placebo	NESINA 12.5 mg twice daily	Metformin HCI 500 mg twice daily	Metformin HCI 1000 mg twice daily	NESINA 12.5 mg + Metformin HCI 500 mg twice daily	NESINA 12.5 mg + Metformin HCI 1000 mg twice daily
A1C (%)*	N=102	N=104	N=103	N=108	N=102	N=111
Baseline (mean)	8.5	8.4	8.5	8.4	8.5	8.4
Change from baseline (adjusted mean [†])	0.1	-0.6	-0.7	-1.1	-1.2	-1.6
Difference from metformin (adjusted mean [†] with 95% confidence interval)	-	-	-	-	-0.6 [‡] (-0.9, -0.3)	-0.4 [‡] (-0.7, -0.2)
Difference from NESINA (adjusted mean [†] with 95% confidence interval)	-	-	-	-	-0.7 [‡] (-1.0, -0.4)	-1.0 [‡] (-1.3, -0.7)
% Patients (n/N) achieving A1C <7% [§]	4% (4/102)	20% (21/104)	27% (28/103)	34% (37/108)	47% [‡] (48/102)	59% [‡] (66/111)
FPG (mg/dL)*	N=105	N=106	N=106	N=110	N=106	N=112
Baseline (mean)	187	177	180	181	176	185
Change from baseline (adjusted mean [†])	12	-10	-12	-32	-32	-46
Difference from metformin (adjusted mean [†] with 95% confidence interval)	-	-	-	-	-20 [‡] (-33, -8)	-14 [‡] (-26, -2)
Difference from NESINA (adjusted mean [†] with 95% confidence interval)	-	-	-	-	-22 [‡] (-35, -10)	-36 [‡] (-49, -24)
2-Hour PPG (mg/dL) [¶]	N=26	N=34	N=28	N=37	N=31	N=37
Baseline (mean)	263	272	247	266	261	268
Change from baseline (adjusted mean [†])	-21	-43	-49	-54	-68	-86 [‡]
Difference from metformin adjusted mean [†] with 95% confidence interval)	-	-	-	-	-19 (-49, 11)	-32 [‡] (-58, -5)
Difference from NESINA (adjusted mean [†] with 95% confidence interval)	-	-	-	-	-25 (-53, -3)	-43 [‡] (-70, -16)

*Intent-to-treat population using last observation on study prior to discontinuation of double-blind study medication or sulfonylurea rescue therapy for patients needing rescue.

†Least squares means adjusted for treatment, geographic region and baseline value.

‡ p<0.05 when compared to metformin and NESINA alone.

§Compared using logistic regression.

¶ Intent-to-treat population using data available at Week 26.

440

441 **14.2 Combination Therapy**

442 Add-On Therapy to Metformin

A total of 2081 patients with type 2 diabetes participated in two 26-week double-blind,
placebo-controlled studies to evaluate the efficacy and safety of NESINA as add-on
therapy to metformin. In both studies, patients were inadequately controlled on
metformin at a dose of at least 1500 mg per day or at the maximum tolerated dose. All
patients entered a 4-week, single-blind, placebo run-in period prior to randomization.
Patients who failed to meet pre-specified hyperglycemic goals during the 26-week

- 449 treatment periods received glycemic rescue therapy.
- 450 In the first 26-week, placebo-controlled study, a total of 527 patients already on
- 451 metformin (mean baseline A1C = 8%) were randomized to receive NESINA 12.5 mg,
- 452 NESINA 25 mg, or placebo. Patients were maintained on a stable dose of metformin
- 453 (median dose = 1700 mg) during the treatment period. NESINA 25 mg in combination
- 454 with metformin resulted in statistically significant improvements from baseline in A1C
- 455 and FPG at Week 26, when compared to placebo (*Table 6*). A total of 8% of patients
- 456 receiving NESINA 25 mg and 24% of patients receiving placebo required glycemic
- 457 rescue.
- Improvements in A1C were not affected by gender, age, baseline BMI, or baselinemetformin dose.
- 460 The mean decrease in body weight was similar between NESINA and placebo when
- 461 given in combination with metformin.

Page 21 of 30

	NESINA 25 mg + Metformin	Placebo + Metformin
A1C (%)	N=203	N=103
Baseline (mean)	7.9	8.0
Change from baseline (adjusted mean [†])	-0.6	-0.1
Difference from placebo (adjusted mean [†] with 95% confidence interval)	-0.5 [‡] (-0.7, -0.3)	_
% of patients (n/N) achieving A1C ≤7%	44% (92/207) [‡]	18% (19/104)
asting Plasma Glucose mg/dL)	N=204	N=104
Baseline (mean)	172	180
Change from baseline (adjusted mean [†])	-17	0
Difference from placebo (adjusted mean [†] with 95%confidence interval)	-17 [‡] (-26, -9)	_

*Intent-to-treat population using last observation on study.

[†]Least squares means adjusted for treatment, baseline value, geographic region, and baseline metformin dose.

[‡]p<0.001 compared to placebo.

In the second 26-week double-blind, placebo-controlled study, a total of 1554 patients 463 already on metformin (mean baseline A1C = 8.5%) were randomized to one of 12 464 465 double-blind treatment groups: placebo; 12.5 mg or 25 mg of NESINA alone; 15 mg, 30 mg, or 45 mg of pioglitazone alone; or 12.5 mg or 25 mg of NESINA in combination with 466 15 mg, 30 mg, or 45 mg of pioglitazone. Patients were maintained on a stable dose of 467 468 metformin (median dose = 1700 mg) during the treatment period. Coadministration of NESINA and pioglitazone provided statistically significant improvements in A1C and 469 470 FPG compared to placebo, to NESINA alone, or to pioglitazone alone when added to background metformin therapy (Table 7, Figure 3). In addition, improvements from 471 baseline A1C were comparable between NESINA alone and pioglitazone alone (15 mg, 472 30 mg, and 45 mg) at Week 26. A total of 4%, 5%, or 2% of patients receiving NESINA 473 474 25 mg with 15 mg, 30 mg, or 45 mg pioglitazone, 33% of patients receiving placebo, 13% of patients receiving NESINA 25 mg, and 10%, 15%, or 9% of patients receiving 475 476 pioglitazone 15 mg, 30 mg, or 45 mg alone required glycemic rescue.

Page 22 of 30

Improvements in A1C were not affected by gender, age, or baseline BMI. 477

The mean increase in body weight was similar between pioglitazone alone and NESINA 478

when coadministered with pioglitazone. 479

Table 7. Glycemic Parameters in a 26-Week Study of NESINA, Pioglitazone, and NESINA in Combination with Pioglitazone when Added to Metformin*							with	
	Placebo	NESINA 25 mg	Pioglitazone 15 mg	Pioglitazone 30 mg	Pioglitazone 45 mg	NESINA 25 mg + Pioglitazone 15 mg	NESINA 25 mg + Pioglitazone 30 mg	NESINA 25 mg + Pioglitazone 45 mg
A1C (%)	N=126	N=123	N=127	N=123	N=126	N=127	N=124	N=126
Baseline (mean)	8.5	8.6	8.5	8.5	8.5	8.5	8.5	8.6
Change from baseline (adjusted mean [†])	-0.1	-0.9	-0.8	-0.9	-1.0	-1.3 [‡]	-1.4 [‡]	-1.6 [‡]
Difference from pioglitazone (adjusted mean [†] with 95% confidence interval)	-	-	-	-		-0.5 [‡] (-0.7, -0.3)	-0.5 [‡] (-0.7, -0.3)	-0.6 [‡] (-0.8, -0.4)
Difference from NESINA (adjusted mean [†] with 95% confidence interval)	-	-	-	-	-	-0.4 [‡] (-0.6, -0.1)	-0.5 [‡] (-0.7, -0.3)	-0.7 [‡] (-0.9, -0.5)
Patients (%) achieving A1C ≤7%	6% (8/129)	27% (35/129)	26% (33/129)	30% (38/129)	36% (47/129)	55% (71/130) [‡]	53% (69/130) [‡]	60% (78/130) [‡]
Fasting Plasma Glucose (mg/dL)	N=129	N=126	N=127	N=125	N=129	N=130	N=126	N=127
Baseline (mean)	177	184	177	175	181	179	179	178
Change from baseline (adjusted mean [†])	7	-19	-24	-29	-32	-38 [‡]	-42 [‡]	-53 [‡]
Difference from pioglitazone (adjusted mean [†] with 95% confidence interval)	-	-	-	-	-	-14 [‡] (-24, -5)	-13 [‡] (-23, -3)	-20 [‡] (-30, -11)
Difference from NESINA (adjusted mean [†] with 95% confidence interval)	-	-	-	-	-	-19 [‡] (-29, -10)	-23 [‡] (-33, -13)	-34 [‡] (-44, -24)

*Intent-to-treat population using last observation on study. †Least squares means adjusted for treatment, geographic region, metformin dose and baseline value.

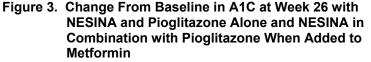
‡p≤0.01 when compared to corresponding doses of pioglitazone and NESINA alone.

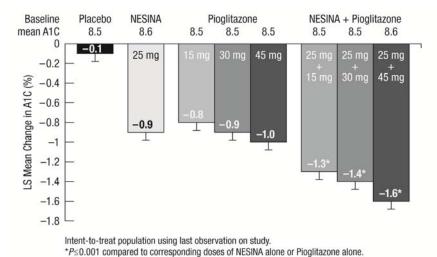
480

Page 23 of 30

481 482 Figure 3. Change Fi 483 NESINA a

484 485





486

487 Add-On Therapy to a Thiazolidinedione

In a 26-week, placebo-controlled study, a total of 493 patients inadequately controlled
on a thiazolidinedione alone or in combination with metformin or a sulfonylurea (10 mg)
(mean baseline A1C = 8%) were randomized to receive NESINA 12.5 mg, NESINA 25
mg, or placebo. Patients were maintained on a stable dose of pioglitazone (median
dose = 30 mg) during the treatment period; those who were also previously treated on

493 metformin (median dose = 2000 mg) or sulfonylurea (median dose = 10 mg) prior to

494 randomization were maintained on the combination therapy during the treatment period.

All patients entered into a 4-week single-blind, placebo run-in period prior to

randomization. Patients who failed to meet pre-specified hyperglycemic goals during the
 26-week treatment period received glycemic rescue therapy.

The addition of NESINA 25 mg once daily to pioglitazone therapy resulted in statistically significant improvements from baseline in A1C and FPG at Week 26, compared to placebo *(Table 8)*. A total of 9% of patients who were receiving NESINA 25 mg and

501 12% of patients receiving placebo required glycemic rescue.

- 502 Improvements in A1C were not affected by gender, age, baseline BMI, or baseline 503 pioglitazone dose.
- 504 Clinically meaningful reductions in A1C were observed with NESINA compared to
- 505 placebo regardless of whether subjects were receiving concomitant metformin or
- 506 sulfonylurea (-0.2% placebo versus -0.9% NESINA) therapy or pioglitazone alone (0%
- 507 placebo versus -0.52% NESINA).
- 508 The mean increase in body weight was similar between NESINA and placebo when
- 509 given in combination with pioglitazone.

Table 8. Glycemic Parameters in a 26-Week, Placebo-Controlled Study of NESINA as Add-on Therapy to Pioglitazone*						
	NESINA 25 mg + Pioglitazone ± Metformin ± Sulfonylurea	Placebo + Pioglitazone ± Metformin ± Sulfonylurea				
A1C (%)	N=195	N=95				
Baseline (mean)	8	8				
Change from baseline (adjusted mean [†])	-0.8	-0.2				
Difference from placebo (adjusted mean [†] with 95%confidence interval)	-0.6 [‡] (-0.8, -0.4)	_				
% of patients (n/N) achieving A1C ≤7%	49% (98/199) [‡]	34% (33/97)				
Fasting Plasma Glucose (mg/dL)	N=197	N=97				
Baseline (mean)	170	172				
Change from baseline (adjusted mean [†])	-20	-6				
Difference from placebo (adjusted mean [†] with 95%confidence interval)	-14 [‡] (-23, -5)	—				

*Intent-to-treat population using last observation on study.

+Least squares means adjusted for treatment, baseline value, geographic region, baseline treatment regimen (pioglitazone, pioglitazone + metformin, or pioglitazone + sulfonylurea), and baseline pioglitazone dose.

‡p<0.01 compared to placebo.

510 Add-on Combination Therapy with Pioglitazone and Metformin

511 In a 52-week, active-comparator study, a total of 803 patients inadequately controlled

512 (mean baseline A1C = 8.2%) on a current regimen of pioglitazone 30 mg and metformin

513 at least 1500 mg per day or at the maximum tolerated dose were randomized to either

514 receive the addition of NESINA 25 mg or the titration of pioglitazone 30 mg to 45 mg

- 515 following a 4-week single-blind, placebo run-in period. Patients were maintained on a
- stable dose of metformin (median dose = 1700 mg). Patients who failed to meet pre-
- 517 specified hyperglycemic goals during the 52-week treatment period received glycemic
- 518 rescue therapy.
- 519 In combination with pioglitazone and metformin, NESINA 25 mg was shown to be
- 520 statistically superior in lowering A1C and FPG compared with the titration of
- 521 pioglitazone from 30 mg to 45 mg at Week 26 and at Week 52 (*Table 9; results shown*
- 522 only for Week 52). A total of 11% of patients in the NESINA 25 mg treatment group and
- 523 22% of patients in the pioglitazone up titration group required glycemic rescue.

- 524 Improvements in A1C were not affected by gender, age, race, or baseline BMI.
- 525 The mean increase in body weight was similar in both treatment arms.

Table 9. Glycemic Parameters in a 52-Week, Controlled Study of NESINA as Add-On Combination Therapy With Pioglitazone and Metformin*		
	NESINA 25 mg + Pioglitazone 30 mg + Metformin	Pioglitazone 45 mg + Metformin
A1C (%)	N=397	N=394
Baseline (mean)	8.2	8.1
Change from baseline (adjusted mean [†])	-0.7	-0.3
Difference from pioglitazone 45 mg + metformin (adjusted mean [†] with 95% confidence interval)	-0.4 [‡] (-0.5, -0.3)	_
% of patients (n/N) achieving A1C<7%	33% (134/404) [§]	21% (85/399)
Fasting Plasma Glucose (mg/dL)	N=399	N=396
Baseline (mean)	162	162
Change from baseline (adjusted mean [†])	-15	-4
Difference from pioglitazone 45 mg + metformin (adjusted mean [†] with 95% confidence interval)	-11 [§] (-16, -6)	_

*Intent-to-treat population using last observation on study.

†Least squares means adjusted for treatment, baseline value, geographic region, and baseline metformin dose.

‡ Non-inferior and statistically superior to metformin + pioglitazone at the 0.025 one-sided significance level. § p<0.001 compared to pioglitazone 45 mg + metformin

526 Add-On Therapy to a Sulfonylurea

- 527 In a 26-week, placebo-controlled study, a total of 500 patients inadequately controlled
- 528 on a sulfonylurea (mean baseline A1C = 8.1%) were randomized to receive NESINA

529 12.5 mg, NESINA 25 mg, or placebo. Patients were maintained on a stable dose of

530 glyburide (median dose = 10 mg) during the treatment period. All patients entered into a

531 4-week single-blind, placebo run-in period prior to randomization. Patients who failed to

532 meet pre-specified hyperglycemic goals during the 26-week treatment period received

- 533 glycemic rescue therapy.
- 534 The addition of NESINA 25 mg to glyburide therapy resulted in statistically significant
- 535 improvements from baseline in A1C at Week 26 when compared to placebo (*Table 10*).
- 536 Improvements in FPG observed with NESINA 25 mg were not statistically significant
- 537 compared with placebo. A total of 16% of patients receiving NESINA 25 mg and 28% of
- 538 those receiving placebo required glycemic rescue.
- 539 Improvements in A1C were not affected by gender, age, baseline BMI, or baseline
- 540 glyburide dose.

- 541 The mean change in body weight was similar between NESINA and placebo when
- 542 given in combination with glyburide.
- 543

Table 10. Glycemic Parameters in a 26-Week, Placebo-Controlled Study of NESINA as Add-on Therapy to Glyburide*		
	NESINA 25 mg + Glyburide	Placebo + Glyburide
A1C (%)	N=197	N=97
Baseline (mean)	8.1	8.2
Change from baseline (adjusted mean [†])	-0.5	0
Difference from placebo (adjusted mean [†] with 95% confidence interval)	-0.5 [‡] (-0.7, -0.3)	—
% of patients (n/N) achieving A1C ≤7%	35% (69/198) [‡]	18% (18/99)
Fasting Plasma Glucose (mg/dL)	N=198	N=99
Baseline (mean)	174	177
Change from baseline (adjusted mean [†])	-8	2
Difference from placebo (adjusted mean [†] with 95% confidence interval)	-11 (-22, 1)	—

*Intent-to-treat population using last observation on study.

†Least squares means adjusted for treatment, baseline value, geographic region, and baseline glyburide dose. ‡p<0.01 compared to placebo.

544 Add-On Therapy to Insulin

- 545 In a 26-week, placebo-controlled study, a total of 390 patients inadequately controlled
- on insulin alone (42%) or in combination with metformin (58%) (mean baseline A1C = 2.2%) where we derive NEOINA 42.5 mer. Sector A1C =
- 547 9.3%) were randomized to receive NESINA 12.5 mg, NESINA 25 mg, or placebo.
- 548 Patients were maintained on their insulin regimen (median dose = 55 IU) upon
- randomization and those previously treated with insulin in combination with metformin
- 550 (median dose = 1700 mg) prior to randomization continued on the combination regimen
- 551 during the treatment period. Patients entered the trial on short-, intermediate- or long-
- 552 acting (basal) insulin or premixed insulin. Patients who failed to meet pre-specified
- hyperglycemic goals during the 26 month treatment period received glycemic rescuetherapy.
- 555 The addition of NESINA 25 mg once daily to insulin therapy resulted in statistically
- significant improvements from baseline in A1C and FPG at Week 26, when compared to
- 557 placebo (*Table 11*). A total of 20% of patients receiving NESINA 25 mg and 40% of
- 558 those receiving placebo required glycemic rescue.

559 Improvements in A1C were not affected by gender, age, baseline BMI, or baseline

560 insulin dose. Clinically meaningful reductions in A1C were observed with NESINA

561 compared to placebo regardless of whether subjects were receiving concomitant

562 metformin and insulin (-0.2% placebo versus -0.8% NESINA) therapy or insulin alone

563 (0.1% placebo versus -0.7% NESINA).

564 The mean increase in body weight was similar between NESINA and placebo when 565 given in combination with insulin.

Table 11. Glycemic Parameters in a 26-Week, Placebo-Controlled Study of NESINA as Add-on Therapy to Insulin*		
	NESINA 25 mg + Insulin ± Metformin	Placebo + Insulin ± Metformin
A1C (%)	N=126	N=126
Baseline (mean)	9.3	9.3
Change from baseline (adjusted mean [†])	-0.7	-0.1
Difference from placebo (adjusted mean [†] with 95% confidence interval)	-0.6 [‡] (-0.8, -0.4)	_
% of patients (n/N) achieving A1C ≤7%	8% (10/129)	1% (1/129)
Fasting Plasma Glucose (mg/dL)	N=128	N=127
Baseline (mean)	186	196
Change from baseline (adjusted mean [†])	-12	6
Difference from placebo (adjusted mean [†] with 95% confidence interval)	-18 [‡] (-33, -2)	_

*Intent-to-treat population using last observation on study.

†Least squares means adjusted for treatment, baseline value, geographic region, baseline treatment regimen (insulin or insulin + metformin), and baseline daily insulin dose. ‡p<0.05 compared to placebo.

566 16 HOW SUPPLIED/STORAGE AND HANDLING

567 NESINA tablets are available as film-coated tablets containing 25 mg, 12.5 mg or 6.25 568 mg of alogliptin as follows:

- 569 25 mg tablet: light red, oval, biconvex, film-coated, with "TAK ALG-25" printed on one
- 570 side, available in:

NDC 64764-250-30 Bottles of 30 tablets

Page 28 of 30

NDC 64764-250-90	Bottles of 90 tablets
NDC 64764-250-50	Bottles of 500 tablets

- 571 12.5 mg tablet: yellow, oval, biconvex, film-coated, with "TAK ALG-12.5" printed on one
- 572 side, available in:

NDC 64764-125-30	Bottles of 30 tablets
NDC 64764-125-90	Bottles of 90 tablets
NDC 64764-125-50	Bottles of 500 tablets

573 6.25 mg tablet: light pink, oval, biconvex, film-coated, with "TAK ALG-6.25" printed on 574 one side, available in:

NDC 64764-625-30	Bottles of 30 tablets
NDC 64764-625-90	Bottles of 90 tablets

575 Storage

- 576 Store at 25°C (77°F); excursions permitted to 15° to 30°C (59° to 86°F) [see USP
- 577 Controlled Room Temperature].

578 **17 PATIENT COUNSELING INFORMATION**

579 See FDA-Approved Patient Labeling (Medication Guide)

580 **17.1 Instructions**

- 581 Inform patients of the potential risks and benefits of NESINA.
- 582 Patients should be informed that acute pancreatitis has been reported during use of
- 583 NESINA. Patients should be informed that persistent, severe abdominal pain,
- sometimes radiating to the back, which may or may not be accompanied by vomiting, is
 the hallmark symptom of acute pancreatitis. Patients should be instructed to promptly
 discontinue NESINA and contact their physician if persistent severe abdominal pain
 occurs.
- 588 Patients should be informed that allergic reactions have been reported during use of 589 NESINA. If symptoms of allergic reactions (including skin rash, hives, and swelling of
- 590 the face, lips, tongue, and throat that may cause difficulty in breathing or swallowing)
- 591 occur, patients should be instructed to discontinue NESINA and seek medical advice
- 592 promptly.
- 593 Patients should be informed that postmarketing reports of liver injury, sometimes fatal,
- 594 have been reported during use of NESINA. If signs or symptoms of liver injury occur,
- 595 patients should be instructed to discontinue NESINA and seek medical advice promptly.
- 596 Inform patients that hypoglycemia can occur, particularly when an insulin secretagogue
- 597 or insulin is used in combination with NESINA. Explain the risks, symptoms, and
- 598 appropriate management of hypoglycemia.

- 599 Instruct patients to take NESINA only as prescribed. If a dose is missed, advise patients 600 not to double their next dose.
- 601 Instruct patients to read the Medication Guide before starting NESINA therapy and to
- reread each time the prescription is refilled. Instruct patients to inform their healthcare
- 603 provider if an unusual symptom develops or if a symptom persists or worsens.
- 604 Distributed by:
- 605 **Takeda Pharmaceuticals America, Inc.**
- 606 Deerfield, IL 60015
- 607 Revised: January 2013
- 608 NESINA is a trademark of Takeda Pharmaceutical Company Limited registered with the
- 609 U.S. Patent and Trademark Office and is used under license by Takeda
- 610 Pharmaceuticals America, Inc.
- 611 © 2013 Takeda Pharmaceuticals America, Inc.
- 612 NES011 R1-V3.4
- 613

Page 30 of 30

614 **MEDICATION GUIDE**

615

MEDICATION GUIDE

NESINA (nes-see'-na) (alogliptin) tablets

Read this Medication Guide carefully before you start taking NESINA and each time you get a refill. There may be new information. This information does not take the place of talking with your doctor about your medical condition or treatment. If you have any questions about NESINA, ask your doctor or pharmacist.

What is the most important information I should know about NESINA?

Serious side effects can happen to people taking NESINA, including inflammation of the pancreas (pancreatitis) which may be severe.

Certain medical conditions make you more likely to get pancreatitis.

Before you start taking NESINA:

Tell your doctor if you have ever had:

- pancreatitis
- stones in your gallbladder (gallstones)
- a history of alcoholism
- kidney problems
- liver problems

Stop taking NESINA and call your doctor right away if you have pain in your stomach area (abdomen) that is severe and will not go away. The pain may be felt going from your abdomen through to your back. The pain may happen with or without vomiting. These may be symptoms of pancreatitis.

What is NESINA?

- NESINA is a prescription medicine used along with diet and exercise to improve blood sugar (glucose) control in adults with type 2 diabetes.
- NESINA is unlikely by itself to cause your blood sugar to be lowered to a dangerous level (hypoglycemia). However, hypoglycemia may still occur with NESINA.
- NESINA is not for people with type 1 diabetes.
- NESINA is not for people with diabetic ketoacidosis (increased ketones in blood or urine).

It is not known if NESINA is safe and effective in children under the age of 18.

Who should not take NESINA?

Do not take NESINA if you:

- Are allergic to any ingredients in NESINA or have had a serious allergic (hypersensitivity) reaction to NESINA. See the end of this Medication Guide for a complete list of the ingredients in NESINA.
- Symptoms of a serious allergic reaction to NESINA may include:
 - swelling of your face, lips, throat, and other areas on your skin
 - difficulty with swallowing or breathing
 - raised, red areas on your skin (hives)
 - skin rash, itching, flaking, or peeling

If you have any of these symptoms, stop taking NESINA and contact your doctor or go to the nearest hospital emergency room right away.

What should I tell my doctor before and during treatment with NESINA?

Before you take NESINA, tell your doctor if you:

- have or have had inflammation of your pancreas (pancreatitis)
- have kidney or liver problems
- have other medical conditions
- are pregnant or plan to become pregnant. It is not known if NESINA can harm your unborn baby. Talk with your doctor about the best way to control your blood sugar while you are pregnant or if you plan to become pregnant.
- are breast-feeding or plan to breast-feed. It is not known whether NESINA passes into your breast milk. Talk with your doctor about the best way to feed your baby if you are taking NESINA.

Tell your doctor about all the medicines you take, including prescription and nonprescription medicines, vitamins, and herbal supplements.

Know the medicines you take. Keep a list of them and show it to your doctor and pharmacist before you start any new medicine.

NESINA may affect the way other medicines work, and other medicines may affect how NESINA works. Contact your doctor before you start or stop other types of medicines.

How should I take NESINA?

- Take NESINA exactly as your doctor tells you to take it.
- Take NESINA 1 time each day with or without food.
- If you miss a dose, take it as soon as you remember. If you do not remember until it is time for your next dose, skip the missed dose, and take the next dose at your regular time. **Do not** take 2 doses of NESINA at the same time.

- If you take too much NESINA, call your doctor or go to the nearest hospital emergency room right away.
- If your body is under stress, such as from fever, infection, accident, or surgery, the dose of your diabetes medicines may need to be changed. Call your doctor right away.
- Stay on your diet and exercise programs and check your blood sugar as your doctor tells you to.
- Your doctor may do certain blood tests before you start NESINA and during treatment as needed. Your doctor may change your dose of NESINA based on the results of your blood tests due to how well your kidneys are working.
- Your doctor will check your diabetes with regular blood tests, including your blood sugar levels and your hemoglobin A1C.

What are the possible side effects of NESINA?

NESINA can cause serious side effects, including:

See "What is the most important information I should know about NESINA?"

- Allergic (hypersensitivity) reactions, such as:
 - \circ swelling of your face, lips, throat, and other areas on your skin
 - o difficulty with swallowing or breathing
 - o raised, red areas on your skin (hives)
 - o skin rash, itching, flaking, or peeling

If you have these symptoms, stop taking NESINA and contact your doctor right away.

- Liver problems. Call your doctor right away if you have unexplained symptoms, such as:
 - o nausea or vomiting
 - o stomach pain
 - o unusual or unexplained tiredness
 - o loss of appetite
 - o dark urine
 - yellowing of your skin or the whites of your eyes
- Low blood sugar (hypoglycemia). If you take NESINA with another medicine that can cause low blood sugar, such as a sulfonylurea or insulin, your risk of getting low blood sugar is higher. The dose of your sulfonylurea medicine or insulin may need to be lowered while you take NESINA. If you have symptoms of low blood sugar, you should check your blood sugar and treat if low, and then call your doctor. Signs and symptoms of low blood sugar include:
 - o shaking or feeling jittery

o fast heartbeat

o sweating

 \circ change in vision

- o hunger
- o headache

- \circ confusion
- o dizziness

o change in mood

The most common side effects of NESINA include:

- stuffy or runny nose and sore throat
- headache
- cold-like symptoms (upper respiratory tract infection)

Tell your doctor if you have any side effect that bothers you or that does not go away.

These are not all the possible side effects of NESINA. For more information, ask your doctor or pharmacist.

Call your doctor for medical advice about side effects. You may report side effects to FDA at 1-800-FDA-1088.

How should I store NESINA?

Store NESINA at room temperature between 68°F to 77°F (20°C to 25°C).

Keep NESINA and all medicines out of the reach of children.

General information about the safe and effective use of NESINA

Medicines are sometimes prescribed for purposes other than those listed in the Medication Guide. Do not take NESINA for a condition for which it was not prescribed. Do not give NESINA to other people, even if they have the same symptoms you have. It may harm them.

This Medication Guide summarizes the most important information about NESINA. If you would like to know more information, talk with your doctor. You can ask your doctor or pharmacist for information about NESINA that is written for health professionals.

For more information go to www.NESINA.com or call 1-877-TAKEDA-7 (1-877-825-3327).

What are the ingredients in NESINA?

Active ingredient: alogliptin

Inactive ingredients: mannitol, microcrystalline cellulose, hydroxypropyl cellulose, croscarmellose sodium, and magnesium stearate. In addition, the film-coating contains the following inactive ingredients: hypromellose, titanium dioxide, ferric oxide (red or yellow), and polyethylene glycol, and is marked with gray F1 printing ink.

This Medication Guide has been approved by the U.S. Food and Drug Administration.

Distributed by: **Takeda Pharmaceuticals America, Inc.** Deerfield, IL 60015 Revised: January 2013

Page 5 of 5

NESINA is a trademark of Takeda Pharmaceutical Company Limited registered with the U.S. Patent and Trademark Office and is used under license by Takeda Pharmaceuticals America, Inc.

© 2013 Takeda Pharmaceuticals America, Inc.

NES011 R1