# HIGHLIGHTS OF PRESCRIBING INFORMATION

These highlights do not include all the information needed to use SPIRIVA RESPIMAT safely and effectively. See full prescribing information for SPIRIVA RESPIMAT.

### SPIRIVA® RESPIMAT® (tiotropium bromide) inhalation spray, for oral inhalation Initial U.S. Approval: 2004

### 

-----INDICATIONS AND USAGE------

SPIRIVA RESPIMAT is an anticholinergic indicated for:

- The long-term, once-daily, maintenance treatment of bronchospasm associated with chronic obstructive pulmonary disease (COPD), and for reducing COPD exacerbations (1.1)
- The long-term, once-daily, maintenance treatment of asthma in patients 12 years of age and older (1.2)

Limitation of Use:

• Not indicated for relief of acute bronchospasm (1.1, 1.2, 5.1)

# -----For oral inhalation only

To receive the full dose of medication, SPIRIVA RESPIMAT must be administered as two inhalations once-daily.

- Treatment of COPD: 2 inhalations of SPIRIVA RESPIMAT 2.5 mcg once-daily (2)
- Treatment of asthma patients 12 years and older: 2 inhalations of SPIRIVA RESPIMAT 1.25 mcg once-daily (2)

### -----DOSAGE FORMS AND STRENGTHS------

• Inhalation spray: 1.25 mcg or 2.5 mcg tiotropium per actuation with the SPIRIVA RESPIMAT inhaler. Two actuations equal one dose (2.5 mcg or 5 mcg). (3)

### ---CONTRAINDICATIONS----

Hypersensitivity to tiotropium, ipratropium, or any component of this product (4)

### FULL PRESCRIBING INFORMATION: CONTENTS\*

### 1 INDICATIONS AND USAGE

- 1.1 Maintenance Treatment of Chronic Obstructive Pulmonary Disease
- 1.2 Maintenance Treatment of Asthma
- 2 DOSAGE AND ADMINISTRATION
  - 2.1 Chronic Obstructive Pulmonary Disease
    - 2.2 Asthma
    - 2.3 Special Populations
- **3 DOSAGE FORMS AND STRENGTHS**
- 4 CONTRAINDICATIONS
- 5 WARNINGS AND PRECAUTIONS
  - 5.1 Not for Acute Use
  - 5.2 Immediate Hypersensitivity Reactions
  - 5.3 Paradoxical Bronchospasm
  - 5.4 Worsening of Narrow-Angle Glaucoma
  - 5.5 Worsening of Urinary Retention
  - 5.6 Renal Impairment
- 6 ADVERSE REACTIONS
  - 6.1 Clinical Trials Experience in Chronic Obstructive Pulmonary Disease
  - 6.2 Clinical Trials Experience in Asthma
  - 6.3 Postmarketing Experience

### 7 DRUG INTERACTIONS

- 7.1 Concomitant Respiratory Medications7.2 Anticholinergics
- USE IN SPECIFIC POPULATIONS
  - 8.1 Pregnancy
  - 8.2 Labor and Delivery

### --WARNINGS AND PRECAUTIONS---

- Not for acute use, i.e., not a rescue medication (5.1)
- Immediate hypersensitivity reactions: Discontinue SPIRIVA RESPIMAT at once and consider alternatives if immediate hypersensitivity reactions, including angioedema, bronchospasm, or anaphylaxis, occur. (5.2)
- Paradoxical bronchospasm: Discontinue SPIRIVA RESPIMAT and consider other treatments if paradoxical bronchospasm occurs. (5.3)
- Worsening of narrow-angle glaucoma may occur. Use with caution in patients with narrow-angle glaucoma and instruct patients to consult a physician immediately if this occurs. (5.4)
- Worsening of urinary retention may occur. Use with caution in patients with prostatic hyperplasia or bladder-neck obstruction and instruct patient to consult a physician immediately if this occurs. (5.5)

-----ADVERSE REACTIONS------

- The most common adverse reactions in:
- COPD: (>3% incidence in the placebo-controlled trials with treatment durations of between 4 and 48 weeks) were pharyngitis, cough, dry mouth, and sinusitis. (6.1).
- Asthma: (>2% incidence in the placebo-controlled trials with treatment durations of between 12 and 52 weeks) were pharyngitis, sinusitis, bronchitis, and headache in adults (6.2).

### To report SUSPECTED ADVERSE REACTIONS, contact Boehringer Ingelheim Pharmaceuticals, Inc. at (800) 542-6257 or (800) 459-9906 TTY or FDA at 1-800-FDA-1088 or <u>www.fda.gov/medwatch</u>.

### 

### See 17 for PATIENT COUNSELING INFORMATION and FDAapproved patient labeling.

### Revised: 01/2016

- 8.3 Nursing Mothers
- 8.4 Pediatric Use
- 8.5 Geriatric Use
- 8.6 Renal Impairment
- 8.7 Hepatic Impairment
- 10 OVERDOSAGE
- 11 DESCRIPTION
- 12 CLINICAL PHARMACOLOGY
  - 12.1 Mechanism of Action
  - 12.2 Pharmacodynamics
  - 12.3 Pharmacokinetics
- 13 NONCLINICAL TOXICOLOGY
  - 13.1 Carcinogenesis, Mutagenesis, Impairment of Fertility
- 14 CLINICAL STUDIES
  - 14.1 Chronic Obstructive Pulmonary Disease14.2 Asthma
- 16 HOW SUPPLIED/STORAGE AND HANDLING
- 17 PATIENT COUNSELING INFORMATION

\*Sections or subsections omitted from the full prescribing information are not listed.

### FULL PRESCRIBING INFORMATION

### 1 INDICATIONS AND USAGE

### 1.1 Maintenance Treatment of Chronic Obstructive Pulmonary Disease

SPIRIVA RESPIMAT (tiotropium bromide) is indicated for the long-term, once-daily, maintenance treatment of bronchospasm associated with chronic obstructive pulmonary disease (COPD), including chronic bronchitis and emphysema. SPIRIVA RESPIMAT is indicated to reduce exacerbations in COPD patients.

Important Limitation of Use:

SPIRIVA RESPIMAT is NOT indicated for the relief of acute bronchospasm.

### 1.2 Maintenance Treatment of Asthma

SPIRIVA RESPIMAT is a bronchodilator indicated for the long-term, once-daily, maintenance treatment of asthma in patients 12 years of age and older.

Important Limitation of Use: SPIRIVA RESPIMAT is NOT indicated for the relief of acute bronchospasm.

### 2 DOSAGE AND ADMINISTRATION

To receive the full dose of medication, SPIRIVA RESPIMAT must be administered as two inhalations once-daily. Do not take more than one dose (2 inhalations) in 24 hours.

Prior to first use, the SPIRIVA RESPIMAT cartridge is inserted into the SPIRIVA RESPIMAT inhaler and the unit is primed. When using the unit for the first time, patients are to actuate the inhaler toward the ground until an aerosol cloud is visible and then repeat the process three more times. The unit is then considered primed and ready for use. If not used for more than 3 days, patients are to actuate the inhaler once to prepare the inhaler for use. If not used for more than 21 days, patients are to actuate the inhaler until an aerosol cloud is visible and then repeat the process three more times to prepare the inhaler for use [see Patient Counseling Information (17)].

### 2.1 Chronic Obstructive Pulmonary Disease

The recommended dosage for patients with COPD is 2 inhalations of SPIRIVA RESPIMAT 2.5 mcg per actuation once-daily; total dose equals 5 mcg of SPIRIVA RESPIMAT.

### 2.2 Asthma

The recommended dosage for patients with asthma is 2 inhalations of SPIRIVA RESPIMAT 1.25 mcg per actuation once-daily; total dose equals 2.5 mcg of SPIRIVA RESPIMAT. In the treatment of asthma, the maximum benefits in lung function may take up to 4 to 8 weeks of dosing *[see Patient Counseling Information (17)]*.

### 2.3 Special Populations

No dosage adjustment is required for geriatric, hepatically-impaired, or renally-impaired patients. However, patients with moderate to severe renal impairment given SPIRIVA RESPIMAT should be monitored closely for anticholinergic effects [see Warnings and Precautions (5.6), Use in Specific Populations (8.5, 8.6, 8.7), and Clinical Pharmacology (12.3)].

### **3 DOSAGE FORMS AND STRENGTHS**

SPIRIVA RESPIMAT consists of a SPIRIVA RESPIMAT inhaler and an aluminum cylinder (SPIRIVA RESPIMAT cartridge) containing tiotropium bromide (as the monohydrate). The SPIRIVA RESPIMAT cartridge is only intended for use with the SPIRIVA RESPIMAT inhaler.

SPIRIVA RESPIMAT is available in two dosage strengths. Each actuation from the SPIRIVA RESPIMAT inhaler delivers 1.25 mcg or 2.5 mcg of tiotropium (equivalent to 1.562 mcg or 3.124 mcg, respectively, of tiotropium bromide monohydrate) from the mouthpiece. Two actuations equal one dose (2.5 mcg or 5 mcg).

### 4 CONTRAINDICATIONS

SPIRIVA RESPIMAT is contraindicated in patients with a hypersensitivity to tiotropium, ipratropium, or any component of this product [see Warnings and *Precautions* (5.2)]. In clinical trials with SPIRIVA RESPIMAT, immediate hypersensitivity reactions, including angioedema (including swelling of the lips, tongue, or throat), itching, or rash have been reported [see Warnings and Precautions (5.2)].

### 5 WARNINGS AND PRECAUTIONS

### 5.1 Not for Acute Use

SPIRIVA RESPIMAT is intended as a once-daily maintenance treatment for COPD and asthma and should not be used for the relief of acute symptoms, i.e., as rescue therapy for the treatment of acute episodes of bronchospasm. In the event of an acute attack, a rapid-acting beta<sub>2</sub>-agonist should be used.

### 5.2 Immediate Hypersensitivity Reactions

Immediate hypersensitivity reactions, including urticaria, angioedema (including swelling of the lips, tongue or throat), rash, bronchospasm, anaphylaxis, or itching may occur after administration of SPIRIVA RESPIMAT. If such a reaction occurs, therapy with SPIRIVA RESPIMAT should be stopped at once and alternative treatments should be considered. Given the similar structural formula of atropine to tiotropium, patients with a history of hypersensitivity reactions to atropine or its derivatives should be closely monitored for similar hypersensitivity reactions to SPIRIVA RESPIMAT.

### 5.3 Paradoxical Bronchospasm

Inhaled medicines, including SPIRIVA RESPIMAT, may cause paradoxical bronchospasm. If this occurs, it should be treated immediately with an inhaled short-acting beta<sub>2</sub>-agonist such as albuterol. Treatment with SPIRIVA RESPIMAT should be stopped and other treatments considered.

### 5.4 Worsening of Narrow-Angle Glaucoma

SPIRIVA RESPIMAT should be used with caution in patients with narrow-angle glaucoma. Prescribers and patients should be alert for signs and symptoms of acute narrow-angle glaucoma (e.g., eye pain or discomfort, blurred vision, visual halos or colored images in association with red eyes from conjunctival congestion and corneal edema). Instruct patients to consult a physician immediately should any of these signs or symptoms develop.

### 5.5 Worsening of Urinary Retention

SPIRIVA RESPIMAT should be used with caution in patients with urinary retention. Prescribers and patients should be alert for signs and symptoms of urinary retention (e.g., difficulty passing urine, painful urination), especially in patients with prostatic hyperplasia or bladder-neck obstruction. Instruct patients to consult a physician immediately should any of these signs or symptoms develop.

### 5.6 Renal Impairment

As a predominantly renally excreted drug, patients with moderate to severe renal impairment (creatinine clearance of <60 mL/min) treated with SPIRIVA RESPIMAT should be monitored closely for anticholinergic side effects [see Clinical Pharmacology (12.3)].

### 6 ADVERSE REACTIONS

The following adverse reactions are described, or described in greater detail, in other sections:

- Immediate hypersensitivity reactions [see Warnings and Precautions (5.2)]
- Paradoxical bronchospasm [see Warnings and Precautions (5.3)]
- Worsening of narrow-angle glaucoma [see Warnings and Precautions (5.4)]
- Worsening of urinary retention [see Warnings and Precautions (5.5)]

Because clinical trials are conducted under widely varying conditions, the incidence of adverse reactions observed in the clinical trials of a drug cannot be directly compared to the incidences in the clinical trials of another drug and may not reflect the incidences observed in practice.

Since the same active ingredient (tiotropium bromide) is administered to COPD and asthma patients, prescribers and patients should take into account that the observed adverse reactions could be relevant for both patient populations independent of dosage strength.

### 6.1 Clinical Trials Experience in Chronic Obstructive Pulmonary Disease

The SPIRIVA RESPIMAT clinical development program included ten placebo controlled clinical trials in COPD. Two trials were four-week cross-over trials and eight were parallel group trials. The parallel group trials included a three week dose-ranging trial, two 12-week trials, three 48-week trials, and two trials of 4-week and 24-week duration conducted for a different program that contained tiotropium bromide 5 mcg treatment arms. The primary safety database consists of pooled data from the 7 randomized, parallel-group, double-blind, placebo-controlled studies of 4-48 weeks in treatment duration. These trials included 6565 adult COPD patients (75% males and 25% females) 40 years of age and older. Of these patients, 3282 patients were treated with SPIRIVA RESPIMAT 5 mcg and 3283 received placebo. The SPIRIVA RESPIMAT 5 mcg group was composed mostly of Caucasians (78%) with a mean age of 65 years and a mean baseline percent predicted post-bronchodilator FEV<sub>1</sub> of 46%.

In these 7 clinical trials, 68.3% of patients exposed to SPIRIVA RESPIMAT 5 mcg reported an adverse event compared to 68.7% of patients in the placebo group. There were 68 deaths in the SPIRIVA RESPIMAT 5 mcg treatment group (2.1%) and 52 deaths (1.6%) in patients who received placebo *[see Clinical Studies (14) Long-term active controlled mortality trial: Survival]*. The percentage of SPIRIVA RESPIMAT patients who discontinued due to an adverse event were 7.3% compared to 10% with placebo patients. The percentage of SPIRIVA RESPIMAT 5 mcg patients who experienced a serious adverse event were 15.0% compared to 15.1% with placebo patients. In both groups, the adverse event most commonly leading to discontinuation was COPD exacerbation (SPIRIVA RESPIMAT 2.0%, placebo 4.0%) which was also the most frequent serious adverse event. The most commonly reported adverse reactions were pharyngitis, cough, dry mouth, and sinusitis (Table 1). Other adverse reactions reported in individual patients and consistent with possible anticholinergic effects included constipation, dysuria, and urinary retention.

Table 1 shows all adverse reactions that occurred with an incidence of >3% in the SPIRIVA RESPIMAT 5 mcg treatment group, and a higher incidence rate on SPIRIVA RESPIMAT 5 mcg than on placebo.

Body System (Reaction)*	SPIRIVA RESPIMAT 5 mcg [n=3282]	Placebo [n=3283]
Gastrointestinal Disorders		
Dry mouth	134 (4.1)	52 (1.6)
Infections and Infestations Pharyngitis	378 (11.5)	333 (10.1)
Respiratory, Thoracic, and Mediastinal		
Disorders		
Cough	190 (5.8)	182 (5.5)
Sinusitis	103 (3.1)	88 (2.7)

# Table 1 Number (Percentage) of COPD Patients Exposed to SPIRIVA RESPIMAT 5 mcg with Adverse Reactions >3% (and Higher than Placebo): Pooled Data from 7 Clinical Trials with Treatment Periods Ranging between 4 and 48 Weeks in COPD Patients

\*Adverse reactions include a grouping of similar terms

Other reactions that occurred in the SPIRIVA RESPIMAT 5 mcg group at an incidence of 1% to 3% and at a higher incidence rate on SPIRIVA RESPIMAT 5 mcg than on placebo included: *Cardiac disorders:* palpitations; *Gastrointestinal disorders:* constipation; gastroesophageal reflux disease; oropharyngeal candidiasis; *Nervous system disorders:* dizziness; *Respiratory system disorders* (*Upper*): dysphonia; *Skin and subcutaneous tissue disorders:* pruritus, rash; *Renal and urinary disorders:* urinary tract infection.

### Less Common Adverse Reactions

Among the adverse reactions observed in the clinical trials with an incidence of <1% and at a higher incidence rate on SPIRIVA RESPIMAT 5 mcg than on placebo were: dysphagia, gingivitis, intestinal obstruction including ileus paralytic, joint swelling, dysuria, urinary retention, epistaxis, laryngitis, angioedema, dry skin, skin infection, and skin ulcer.

### 6.2 Clinical Trials Experience in Asthma

### Adult Patients

SPIRIVA RESPIMAT 2.5 mcg has been compared to placebo in four placebo-controlled parallel-group trials ranging from 12 to 52 weeks of treatment duration in adult patients (aged 18 to 75 years) with asthma. The safety data described below are based on one 1-year, two 6-month and one 12-week randomized, double-blind, placebo-

controlled trials in a total of 2849 asthma patients on background treatment of at least ICS or ICS and long-acting beta agonist (ICS/LABA). Of these patients, 787 were treated with SPIRIVA RESPIMAT at the recommended dose of 2.5 mcg once-daily; 59.7% were female and 47.5% were Caucasian with a mean age of 43.7 years and a mean post-bronchodilator percent predicted forced expiratory volume in 1 second (FEV<sub>1</sub>) of 90.0% at baseline.

Table 2 shows all adverse reactions that occurred with an incidence of >2% in the SPIRIVA RESPIMAT 2.5 mcg treatment group, and a higher incidence rate on SPIRIVA RESPIMAT 2.5 mcg than on placebo.

# Table 2 Number (Percentage) of Asthma Patients Exposed to SPIRIVA RESPIMAT 2.5 mcg with Adverse Reactions >2% (and Higher than Placebo): Pooled Data from 4 Adult Clinical Trials with Treatment Periods Ranging between 12 and 52 Weeks in Asthma Patients

Body System (Reaction)*	SPIRIVA RESPIMAT 2.5 mcg [n=787]	Placebo [n=735]
Respiratory, Thoracic, and Mediastinal Disorders		
Pharyngitis	125 (15.9)	91 (12.4)
Sinusitis	21 (2.7)	10 (1.4)
Bronchitis	26 (3.3)	10 (1.4)
Nervous System Disorders		
Headache	30 (3.8)	20 (2.7)

\*Adverse reactions include a grouping of similar terms

Other reactions that occurred in the SPIRIVA RESPIMAT 2.5 mcg group at an incidence of 1% to 2% and at a higher incidence rate on SPIRIVA RESPIMAT 2.5 mcg than on placebo included: *Nervous system disorders*: dizziness; *Gastrointestinal disorders*: oropharyngeal, candidiasis, diarrhea; *Respiratory system disorders*: (Upper): cough, rhinitis allergic; *Renal and urinary disorders*: urinary tract infection; *General disorders and administration site conditions*: pyrexia; and *Vascular disorders*: hypertension.

### Less Common Adverse Reactions

Among the adverse reactions observed in the clinical trials with an incidence of 0.5% to <1% and at a higher incidence rate on SPIRIVA RESPIMAT 2.5 mcg than on placebo were: palpitations, dysphonia, acute tonsillitis, tonsillitis, rhinitis, herpes zoster, gastroesophageal reflux disease, oropharyngeal discomfort, abdominal pain upper, insomnia, hypersensitivity (including immediate reactions), angioedema, dehydration, arthralgia, muscle spasms, pain in extremity, chest pain, hepatic function abnormal, liver function test abnormal.

### Adolescent Patients Aged 12 to 17 years

SPIRIVA RESPIMAT 2.5 mcg has been compared to placebo in two placebo-controlled parallel-group trials ranging from 12 to 48 weeks of treatment duration in adolescent patients with asthma. The safety data described below are based on one 1-year and one 12-week double-blind, placebo-controlled trials in a total of 789 adolescent asthma patients on background treatment of at least ICS or ICS plus one or more controller. Of these patients, 252 were treated with SPIRIVA RESPIMAT at the recommended dose of 2.5 mcg once-daily; 63.9% were male and 95.6% were Caucasian with a mean age of 14.3 years and a mean post-bronchodilator percent predicted FEV<sub>1</sub> of 98.3% at baseline. The adverse reaction profile for adolescent patients with asthma was comparable to that observed in adult patients with asthma.

SPIRIVA RESPIMAT 5 mcg also has been compared to placebo in seven placebo-controlled parallel-group trials ranging from 12 to 52 weeks of treatment duration in 4149 adult patients (aged 18 to 75 years) with asthma and in two placebo-controlled parallel-group trials ranging from 12 to 48 weeks of treatment duration in 789 adolescent patients (1370 adults and 264 adolescents receiving SPIRIVA RESPIMAT 5 mcg once-daily). The adverse reaction profile for SPIRIVA RESPIMAT 5 mcg in patients with asthma was comparable to that observed with SPIRIVA RESPIMAT 2.5 mcg in patients with asthma.

### 6.3 Postmarketing Experience

In addition to the adverse reactions observed during the SPIRIVA RESPIMAT clinical trials in COPD, the following adverse reactions have been identified during the worldwide use of SPIRIVA RESPIMAT 5 mcg and another tiotropium formulation, SPIRIVA<sup>®</sup> HandiHaler<sup>®</sup> (tiotropium bromide inhalation powder): glaucoma, intraocular pressure increased, vision blurred, atrial fibrillation, tachycardia, supraventricular tachycardia, bronchospasm, glossitis, stomatitis, dehydration, insomnia, hypersensitivity (including immediate reactions), and urticaria.

### 7 DRUG INTERACTIONS

### 7.1 Concomitant Respiratory Medications

SPIRIVA RESPIMAT has been used concomitantly with short-acting and long-acting sympathomimetic (beta-agonists) bronchodilators, methylxanthines, oral and inhaled steroids, antihistamines, mucolytics, leukotriene modifiers, cromones, and anti-IgE treatment without increases in adverse reactions.

### 7.2 Anticholinergics

There is potential for an additive interaction with concomitantly used anticholinergic medications. Therefore, avoid coadministration of SPIRIVA RESPIMAT with other anticholinergic-containing drugs as this may lead to an increase in anticholinergic adverse effects [see Warnings and Precautions (5.4, 5.5) and Adverse Reactions (6)].

### 8 USE IN SPECIFIC POPULATIONS

### 8.1 Pregnancy

Teratogenic Effects: Pregnancy Category C.

There are no adequate and well-controlled studies in pregnant women. SPIRIVA RESPIMAT should be used during pregnancy only if the potential benefit justifies the potential risk to the fetus.

No evidence of structural alterations was observed in rats and rabbits at approximately 790 and 8 times the maximum recommended human daily inhalation dose (MRHDID), respectively (on a mcg/m<sup>2</sup> basis at maternal inhalation doses of 1471 and 7 mcg/kg/day in rats and rabbits, respectively). However, in rats, tiotropium caused fetal resorption, litter loss, decreases in the number of live pups at birth and the mean pup weights, and a delay in pup sexual maturation at inhalation tiotropium doses of approximately 40 times the MRHDID (on a mcg/m<sup>2</sup> basis at a maternal inhalation dose of 78 mcg/kg/day). In rabbits, tiotropium caused an increase in post-implantation loss at an inhalation dose of approximately 430 times the MRHDID (on a mcg/m<sup>2</sup> basis at a maternal inhalation dose of 400 mcg/kg/day). Such effects were not observed at approximately 5 and 95 times the MRHDID, respectively (on a mcg/m<sup>2</sup> basis at inhalation doses of 9 and 88 mcg/kg/day in rats and rabbits, respectively).

### 8.2 Labor and Delivery

The safety and effectiveness of SPIRIVA RESPIMAT has not been studied during labor and delivery.

### 8.3 Nursing Mothers

Clinical data from nursing women exposed to tiotropium are not available. Based on lactating rodent studies, tiotropium is excreted into breast milk. It is not known whether tiotropium is excreted in human milk, but because many drugs are excreted in human milk and given these findings in rats, caution should be exercised if SPIRIVA RESPIMAT is administered to a nursing woman.

### 8.4 Pediatric Use

The safety and efficacy of SPIRIVA RESPIMAT 2.5 mcg have been established in adolescents (aged 12 to 17 years) with asthma in 3 clinical trials up to 1 year in duration [see Clinical Studies (14.2)]. In the 3 clinical trials, 327 patients aged 12 to 17 years with asthma were treated with SPIRIVA RESPIMAT 2.5 mcg. Patients in this age group demonstrated efficacy results similar to those observed in patients aged 18 years and older with asthma. The adverse drug reactions profile for this age group was comparable to that observed for patients aged 18 years and older with asthma. Based on available data, no adjustment of dosage of SPIRIVA RESPIMAT in adolescent patients with asthma is warranted [see Clinical Pharmacology (12.3)]. The safety and efficacy of SPIRIVA RESPIMAT have not been established in pediatric patients less than 12 years of age.

### 8.5 Geriatric Use

Based on available data, no adjustment of SPIRIVA RESPIMAT dosage in geriatric patients is warranted [see Clinical Pharmacology (12.3)].

Thirty nine percent of SPIRIVA RESPIMAT clinical trial patients with COPD were between 65 and 75 years of age and 14% were greater than or equal to 75 years of age. Approximately seven percent of SPIRIVA RESPIMAT clinical trial patients with asthma were greater than or equal to 65 years of age. The adverse drug reaction profiles were similar in the older population compared to the patient population overall.

### 8.6 Renal Impairment

Patients with moderate to severe renal impairment (creatinine clearance of <60 mL/min) treated with SPIRIVA RESPIMAT should be monitored closely for anticholinergic side effects [see Dosage and Administration (2), Warnings and Precautions (5.6), and Clinical Pharmacology (12.3)].

### 8.7 Hepatic Impairment

The effects of hepatic impairment on the pharmacokinetics of tiotropium were not studied.

### 10 OVERDOSAGE

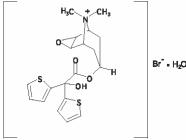
High doses of tiotropium may lead to anticholinergic signs and symptoms. However, there were no systemic anticholinergic adverse effects following a single inhaled dose of up to 282 mcg tiotropium dry powder in 6 healthy volunteers. Dry mouth/throat and dry nasal mucosa occurred in a dose-dependent [10-40 mcg daily] manner, following 14-day dosing of up to 40 mcg tiotropium bromide inhalation solution in healthy subjects.

Treatment of overdosage consists of discontinuation of SPIRIVA RESPIMAT together with institution of appropriate symptomatic and/or supportive therapy.

### 11 DESCRIPTION

The active component of SPIRIVA RESPIMAT is tiotropium. The drug substance, tiotropium bromide monohydrate, is an anticholinergic with specificity for muscarinic receptors. It is chemically described as  $(1\alpha, 2\beta, 4\beta, 5\alpha, 7\beta)$ -7-[(Hydroxydi-2-thienylacetyl)oxy]-9,9-dimethyl-3-oxa-9-azoniatricyclo[3.3.1.0<sup>2.4</sup>] nonane bromide monohydrate. It is a synthetic, non-chiral, quaternary ammonium compound. Tiotropium bromide is a white or yellowish white powder. It is sparingly soluble in water and soluble in methanol.

The structural formula is:



Tiotropium bromide (monohydrate) has a molecular mass of 490.4 and a molecular formula of  $C_{19}H_{22}NO_4S_2Br \cdot H_2O$ .

The drug product, SPIRIVA RESPIMAT, is composed of a sterile, aqueous solution of tiotropium bromide filled into a 4.5 mL plastic container crimped into an aluminum cylinder (SPIRIVA RESPIMAT cartridge) for use with the SPIRIVA RESPIMAT inhaler. Excipients include water for injection, edetate disodium, benzalkonium chloride and hydrochloric acid. The SPIRIVA RESPIMAT cartridge is only intended for use with the SPIRIVA RESPIMAT inhaler. The RESPIMAT inhaler is a hand held, pocket sized oral inhalation device that uses mechanical energy to generate a slow moving aerosol cloud of medication from a metered volume of the drug solution.

When used with the SPIRIVA RESPIMAT inhaler, each cartridge containing 4 grams of sterile aqueous solution delivers 60 (or 28) metered actuations after preparation for use, the equivalent of 30 days' (or 14 days') medication when used as two actuations once a day. Each dose (one dose equals two actuations) from the SPIRIVA RESPIMAT inhaler delivers 2.5 mcg or 5 mcg of tiotropium in 22.1 mcL from the mouthpiece. As with all inhaled drugs, the actual amount of drug delivered to the lung may depend on patient factors, such as the coordination between the actuation of the inhaler and inspiration through the delivery system. The duration of inspiration should be at least as long as the spray duration (1.5 seconds).

Prior to first use, the SPIRIVA RESPIMAT cartridge is inserted into the SPIRIVA RESPIMAT inhaler and the unit is primed. When using the unit for the first time, patients are to actuate the inhaler toward the ground until an aerosol cloud is visible and then repeat the process three more times. The unit is then considered primed and ready for use. If not used for more than 3 days, patients are to actuate the inhaler for use. If not used for more than 21 days, patients are

to actuate the inhaler until an aerosol cloud is visible and then repeat the process three more times to prepare the inhaler for use [see Patient Counseling Information (17)].

### 12 CLINICAL PHARMACOLOGY

### 12.1 Mechanism of Action

Tiotropium is a long-acting, antimuscarinic agent, which is often referred to as an anticholinergic. It has similar affinity to the subtypes of muscarinic receptors,  $M_1$  to  $M_5$ . In the airways, it exhibits pharmacological effects through inhibition of  $M_3$ -receptors at the smooth muscle leading to bronchodilation. The competitive and reversible nature of antagonism was shown with human and animal origin receptors and isolated organ preparations. In preclinical *in vitro* as well as *in vivo* studies, prevention of methacholine-induced bronchoconstriction effects was dose-dependent and lasted longer than 24 hours. The bronchodilation following inhalation of tiotropium is predominantly a site-specific effect.

### **12.2** Pharmacodynamics

### Cardiac Electrophysiology

In a multicenter, randomized, double-blind trial using tiotropium dry powder for inhalation that enrolled 198 patients with COPD, the number of subjects with changes from baseline-corrected QT interval of 30 to 60 msec was higher in the SPIRIVA group as compared with placebo. This difference was apparent using both the Bazett (QTcB) [20 (20%) patients vs. 12 (12%) patients] and Fredericia (QTcF) [16 (16%) patients vs. 1 (1%) patient] corrections of QT for heart rate. No patients in either group had either QTcB or QTcF of >500 msec. Other clinical trials with SPIRIVA did not detect an effect of the drug on QTc intervals.

The effect of tiotropium dry powder for inhalation on QT interval was also evaluated in a randomized, placebo- and positive-controlled crossover study in 53 healthy volunteers. Subjects received tiotropium inhalation powder 18 mcg, 54 mcg (3 times the recommended dose), or placebo for 12 days. ECG assessments were performed at baseline and throughout the dosing interval following the first and last dose of study medication. Relative to placebo, the maximum mean change from baseline in study-specific QTc interval was 3.2 msec and 0.8 msec for tiotropium inhalation powder 18 mcg and 54 mcg, respectively. No subject showed a new onset of QTc >500 msec or QTc changes from baseline of  $\geq$ 60 msec.

### **12.3** Pharmacokinetics

Tiotropium is administered as an inhalation spray. Some of the pharmacokinetic data described below were obtained with higher doses than recommended for therapy. A dedicated pharmacokinetic study in patients with COPD evaluating once-daily tiotropium delivered from the RESPIMAT inhaler (5 mcg) and as inhalation powder (18 mcg) from the HandiHaler resulted in a similar systemic exposure between the two products.

### Absorption

Following inhalation of the solution by young healthy volunteers, urinary excretion data suggests that approximately 33% of the inhaled dose reaches the systemic circulation. Oral solutions of tiotropium have an absolute bioavailability of 2% to 3%. Food is not expected to influence the absorption of tiotropium for the same reason. Following 4-week SPIRIVA RESPIMAT once daily dosing, maximum tiotropium plasma concentrations were observed 5-7 minutes after inhalation in COPD and asthma patients.

### Distribution

The drug has a plasma protein binding of 72% and shows a volume of distribution of 32 L/kg after an intravenous dose to young healthy volunteers. Local concentrations in the lung are not known, but the mode of administration suggests substantially higher concentrations in the lung. Studies in rats have shown that tiotropium does not penetrate the blood-brain barrier.

### Elimination

Metabolism

The extent of metabolism is small. This is evident from a urinary excretion of 74% of unchanged substance after an intravenous dose to young healthy volunteers. Tiotropium, an ester, is nonenzymatically cleaved to the alcohol N-methylscopine and dithienylglycolic acid, neither of which binds to muscarinic receptors.

*In vitro* experiments with human liver microsomes and human hepatocytes suggest that a fraction of the administered dose (74% of an intravenous dose is excreted unchanged in the urine, leaving 25% for metabolism) is metabolized by cytochrome P450-dependent oxidation and subsequent glutathione conjugation to a variety of Phase II metabolites. This enzymatic pathway can be inhibited by CYP450 2D6 and 3A4 inhibitors, such as quinidine, ketoconazole, and gestodene. Thus, CYP450 2D6 and 3A4 are involved in the metabolic pathway that is responsible for the elimination of a small part of the administered dose. *In vitro* studies using human liver microsomes showed that tiotropium in supra-therapeutic concentrations does not inhibit CYP450 1A1, 1A2, 2B6, 2C9, 2C19, 2D6, 2E1, or 3A4.

### Excretion

The terminal half-life of tiotropium in COPD and asthma patients following once daily inhalation is 25 and 44 hours, respectively. Total clearance was 880 mL/min after an intravenous dose in young healthy volunteers. Intravenously administered tiotropium bromide is mainly excreted unchanged in urine (74%). Following 21-day once daily inhalation of 5 mcg of the solution by patients with COPD, 24-hour urinary excretion is 18.6% (0.93 mcg) of the dose. The renal clearance of tiotropium exceeds the creatinine clearance, indicating secretion into the urine. In comparison, 12.8% (0.32 mcg) of the dose was excreted unchanged in the urine over 24 hours at steady state after inhalation of 2.5 mcg in patients with asthma. After chronic once-daily inhalation by COPD and asthma patients, pharmacokinetic steady-state was reached by day 7 with no accumulation thereafter.

### Specific Populations

### Geriatric Patients

As expected for all predominantly renally excreted drugs, advancing age was associated with a decrease of tiotropium renal clearance (347 mL/min in COPD patients <65 years to 275 mL/min in COPD patients  $\geq 65$  years). This did not result in a corresponding increase in AUC<sub>0-6,ss</sub> and C<sub>max,ss</sub> values following inhalation of the solution. Exposure to tiotropium was not found to differ with age in patients with asthma.

### Pediatric Patients

The exposure to tiotropium was not found to differ between adolescents (aged 12 to 17 years) and adults with asthma.

### Renal Impairment

Following 4-week SPIRIVA RESPIMAT 5 mcg once daily dosing in patients with COPD, mild renal impairment (creatinine clearance 60-90 mL/min) resulted in 23% higher  $AUC_{0-6,ss}$  and 17% higher  $C_{max,ss}$  values; moderate renal impairment (creatinine clearance 30-60 mL/min) resulted in 57% higher  $AUC_{0-6,ss}$  and 31% higher  $C_{max,ss}$  values compared to COPD patients with normal renal function (creatinine clearance >90 mL/min). The influence of mild or moderate renal impairment on the systemic exposure to SPIRIVA RESPIMAT 2.5 mcg in patients with asthma was similar to what has been described for COPD above. There lacks sufficient data of tiotropium exposure in patients with severe renal impairment (creatinine clearance <30 mL/min) following inhalation of SPIRIVA RESPIMAT. However  $AUC_{0-4}$  and  $C_{max}$  were 94% and 52% higher, respectively, in patients with severe renal impairment following intravenous infusion of tiotropium bromide.

### Hepatic Impairment

The effects of hepatic impairment on the pharmacokinetics of tiotropium were not studied.

### Drug Interactions

An interaction study with tiotropium (14.4 mcg intravenous infusion over 15 minutes) and cimetidine 400 mg three times daily or ranitidine 300 mg once-daily was conducted. Concomitant administration of cimetidine with tiotropium resulted in a 20% increase in the AUC<sub>0-4h</sub> a 28% decrease in the renal clearance of tiotropium and no significant change in the  $C_{max}$  and amount excreted in urine over 96 hours. Co-administration of tiotropium with ranitidine did not affect the pharmacokinetics of tiotropium.

Common concomitant medications (LABA, ICS) used by patients with COPD were not found to alter the exposure to tiotropium. Similarly, common concomitant medications (LABA, ICS+LABA combinations, oral corticosteroids and leukotriene modifiers) used by patients with asthma were not found to alter the exposure to tiotropium.

### 13 NONCLINICAL TOXICOLOGY

### 13.1 Carcinogenesis, Mutagenesis, Impairment of Fertility

No evidence of tumorigenicity was observed in a 104-week inhalation study in rats at tiotropium doses up to 59 mcg/kg/day, in an 83-week inhalation study in female mice at doses up to 145 mcg/kg/day, and in a 101-week inhalation study in male mice at doses up to 2 mcg/kg/day. These doses correspond to approximately 30, 40, and 0.5, times the maximum recommended human daily inhalation dose (MRHDID) on a mcg/m<sup>2</sup> basis, respectively.

Tiotropium bromide demonstrated no evidence of mutagenicity or clastogenicity in the following assays: the bacterial gene mutation assay, the V79 Chinese hamster cell mutagenesis assay, the chromosomal aberration assays in human lymphocytes *in vitro* and mouse micronucleus formation *in vivo*, and the unscheduled DNA synthesis in primary rat hepatocytes *in vitro* assay.

In rats, decreases in the number of corpora lutea and the percentage of implants were noted at inhalation tiotropium doses of 78 mcg/kg/day or greater (approximately 40 times the MRHDID on a mcg/m<sup>2</sup> basis). No such effects were observed at 9 mcg/kg/day (approximately 5 times the MRHDID on a mcg/m<sup>2</sup> basis). The fertility index, however, was not affected at inhalation doses up to 1689 mcg/kg/day (approximately 910 times the MRHDID on a mcg/m<sup>2</sup> basis).

### 14 CLINICAL STUDIES

### 14.1 Chronic Obstructive Pulmonary Disease

The efficacy of SPIRIVA RESPIMAT compared to placebo was evaluated in 6 clinical trials: one dose-ranging trial and 5 confirmatory trials (Trials 1-5). In addition, SPIRIVA RESPIMAT was compared to SPIRIVA HandiHaler in a long-term active-controlled trial in COPD (Trial 6).

### Dose-Ranging Trial

Dose selection for the Phase III clinical program was supported by a 3-week randomized, double-blind, placebo and active-controlled, parallel group trial in 202 COPD patients. A total of five doses of tiotropium RESPIMAT (1.25 to 20 mcg) were evaluated compared to placebo. Results demonstrated numerical improvements in  $FEV_1$  at all doses compared to placebo. The difference in trough  $FEV_1$  from placebo for the 1.25, 2.5, 5, 10 and 20 mcg once daily doses were 0.08 L (95% CI -0.03, 0.20), 0.03 L (-0.08, 0.15), 0.13 L (0.02, 0.25), 0.11 L (-0.004, 0.224), and 0.13 L (0.01, 0.24), respectively. Based on these results, the 5 and 10 mcg doses were further evaluated in the confirmatory COPD trials.

### Confirmatory Trials

A total of 6614 COPD patients (2801 receiving SPIRIVA RESPIMAT 5 mcg and 2798 receiving placebo) were studied in the five confirmatory trials of SPIRIVA RESPIMAT. Trials 1 and 2 were 12-week, randomized, double-blind, placebo- and active- (ipratropium) controlled trials that evaluated bronchodilation. Trials 3-5 were 48-week, randomized, double-blind, placebo-controlled, trials that evaluated bronchodilation and effects on COPD exacerbations. Trials 1-4 included both the tiotropium RESPIMAT 5 mcg and 10 mcg doses, whereas Trial 5 included only the 5 mcg dose. These trials enrolled patients who had a clinical diagnosis of COPD, were 40 years of age or older, had a history of smoking greater than 10 pack-years, had an FEV<sub>1</sub> less than or equal to 60% of predicted and a ratio of FEV<sub>1</sub>/FVC of less than or equal to 0.7. All treatments were administered once-daily in the morning. Change from baseline in trough FEV<sub>1</sub> was a primary endpoint in all trials. Trials 3-5 included COPD exacerbations as primary endpoints.

Baseline patient characteristics were similar across the five individual confirmatory trials, except for race in Trial 5 in which there were more Asian patients (30%) compared to other trials (<1%). The mean age ranged from 62 to 66 years. Most patients were male (64-78%), ex-smokers (57-65%) and Caucasian (69-99%). Mean pre-bronchodilator FEV<sub>1</sub> was between 1.03 and 1.26 L with a mean FEV<sub>1</sub>/FVC ratio of 42-50%. Except for LABAs and other inhaled anticholinergic agents, other pulmonary medications were allowed as concomitant therapy in Trials 1-4. LABA use was permitted in Trial 5.

### Effect on Lung Function

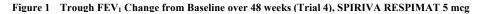
SPIRIVA RESPIMAT 5 mcg demonstrated significant improvement in trough  $FEV_1$  compared to placebo in all 5 confirmatory trials (Table 3). The change from baseline in trough  $FEV_1$  over time from Trial 4 is depicted in Figure 1 and is representative of the other two 48-week trials. In Trials 3 and 4 patients treated with SPIRIVA RESPIMAT 5 mcg also used less rescue medication compared to patients on placebo.

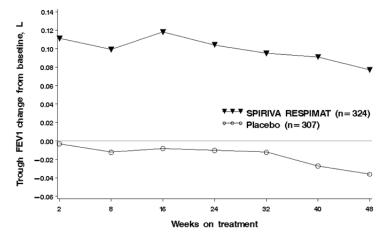
### Table 3 Mean Change from Baseline in Trough FEV1 (L) at End of Treatment

Trial	SPIRIVA RESPIMAT 5 mcg N	Placebo N	Trough FEV <sub>1</sub> (L) at End of Treatment Difference from placebo (95% CI)
Trial 1†	85	87	0.11 (0.04, 0.18)
Trial 2†	90	84	0.13 (0.07, 0.18)
Trial 3‡	326	296	0.14 (0.10, 0.18)
Trial 4‡	324	307	0.11 (0.08, 0.15)
Trial 5‡	1889	1870	0.10 (0.09, 0.12)

† at week 12

‡ at week 48





The means are adjusted for center, smoking status at entry and baseline value.

### Exacerbations

Trials 3, 4, and 5 also evaluated the effect of SPIRIVA RESPIMAT 5 mcg on COPD exacerbations. For Trials 3 and 4, a pooled analysis of exacerbation rate per patient year was pre-specified as a primary endpoint, while the primary endpoint for Trial 5 was time to first exacerbation. Trial 5 also included exacerbation rate per patient year as a secondary endpoint. Exacerbations were defined as a complex of respiratory events/symptoms with a duration of  $\geq$ 3 days with  $\geq$ 2 of the following (increase of symptoms or new onset): shortness of breath/dyspnea/shallow, rapid breathing; sputum production (volume); occurrence of purulent sputum; cough; wheezing; chest tightness.

In the pooled analysis of Trials 3 and 4, SPIRIVA RESPIMAT 5 mcg significantly reduced the number of COPD exacerbations compared to placebo with 0.78 exacerbations/patient year versus 1.0 exacerbations/patient year, respectively, with a rate ratio of 0.78 (95% CI 0.67, 0.92). Time to first exacerbation was also delayed in SPIRIVA RESPIMAT 5 mcg patients. For Trial 5, in addition to the definition above, an exacerbation also had to result in a change in or requirement of treatment. In Trial 5, treatment with SPIRIVA RESPIMAT 5 mcg delayed the time to first COPD exacerbation compared to treatment with placebo [hazard ratio of 0.69 (95% CI 0.63, 0.77)]. Consistent with the pooled analysis of Trials 3 and 4, for Trial 5, exacerbation rate was also lower in SPIRIVA RESPIMAT 5 mcg compared to placebo. In Trial 5, SPIRIVA RESPIMAT 5 mcg also reduced the risk of COPD exacerbation-related hospitalization (HR = 0.73; 95% CI = 0.59, 0.90) compared to placebo.

### Long-term Active-Controlled Mortality Trial Survival

Survival

In a pooled analysis of SPIRIVA RESPIMAT placebo-controlled clinical trials with complete vital status (mortality) follow-up, including the three 48-week trials (Trial 3, 4, and 5) and one 24-week placebo-controlled trial, 68 deaths (Incidence Rate 2.64 deaths per 100 patient years) were observed in the SPIRIVA RESPIMAT 5 mcg treatment group compared to 51 deaths (Incidence Rate 1.98 deaths per 100 patient years) in those treated with placebo. In a 4-year, randomized, double-blind, placebo-controlled, multicenter clinical trial of tiotropium bromide inhalation powder (SPIRIVA HandiHaler) in 5992 COPD patients a similar incidence rate of death had been observed between SPIRIVA HandiHaler and placebo treated groups.

For clarification of the observed difference in fatal events, a long-term, randomized, double-blind, double dummy, active-controlled trial with an observation period up to 3 years was conducted to evaluate the risk of all-cause mortality associated with the use of SPIRIVA RESPIMAT compared to SPIRIVA HandiHaler (Trial 6). The objective of this trial was to rule out a relative excess mortality risk of 25% for SPIRIVA RESPIMAT versus SPIRIVA HandiHaler. The primary endpoints were all-cause mortality and time to first COPD exacerbation. Trial 6 also included a lung function sub-study which measured trough FEV<sub>1</sub> measured every 24 weeks for 120 weeks (461 patients receiving SPIRIVA RESPIMAT 5 mcg, 445 patients receiving SPIRIVA HandiHaler).

In Trial 6, 5711 patients received SPIRIVA RESPIMAT 5 mcg and 5694 patients received SPIRIVA HandiHaler. All patients were followed for vital status (mortality) at the end of the trial. At baseline, patient characteristics were balanced between the two treatment arms. The mean age was 65 years and approximately 70% of subjects were male. Approximately, 82% of patients were Caucasian, 14% were Asian, and 2% were Black. Mean post-bronchodilator FEV<sub>1</sub> was 1.34 L with a mean FEV<sub>1</sub>/FVC ratio of 50%. The majority of patients were GOLD II or III (48% and 40%, respectively).

The vital status was confirmed in 99.7% of patients. The median exposure to treatment was 835 days for both treatment groups. All-cause mortality was similar between SPIRIVA RESPIMAT 5 mcg and SPIRIVA HandiHaler with an estimated hazard ratio of 0.96 [(95% CI of (0.84 to 1.09), Table 4].

Table 4	All-cause Mortality of SPIRIVA	RESPIMAT vs SPIRIVA	HandiHaler (Trial 6)
---------	--------------------------------	---------------------	----------------------

	SPIRIVA RESPIMAT 5 mcg (N = 5711)	SPIRIVA HandiHaler (N = 5694)
Number (%) of Deaths	423 (7.4)	439 (7.7)
Incidence Rate per 100 patient years	3.22	3.36
HR (95% CI) <sup>a</sup>	0.96 (0.84, 1.09)	

<sup>a</sup> Hazard ratios were estimated from a Cox proportional hazard model.

Cause of death was adjudicated by a blinded, independent committee. Cardiovascular deaths included cardiac death, sudden cardiac death, and sudden death; as well as fatal events caused by a cardiac disorder, vascular disorder, or stroke. There were 113 patients (2%) treated with SPIRIVA RESPIMAT 5 mcg who had cardiovascular deaths compared to 101 (2%) patients treated with SPIRIVA HandiHaler. Of the cardiovascular deaths, 11 (0.2%) and 3 (0.1%) deaths were due to myocardial infarction in SPIRIVA RESPIMAT 5 mcg patients and SPIRIVA HandiHaler patients, respectively. For cardiac deaths, sudden cardiac death, and sudden death, there were a total of 69 (1.2%) and 68 (1.2%) deaths in SPIRIVA RESPIMAT 5 mcg patients and SPIRIVA HandiHaler patients, respectively.

### Effect on Lung Function and Exacerbations

In the lung function sub-study the effect of SPIRIVA RESPIMAT 5 mcg on trough FEV<sub>1</sub> over 120 weeks was similar to SPIRIVA HandiHaler with a mean difference of -0.010 L (95% CI -0.038 to 0.018 L).

Trial 6 also included time to first exacerbation as a co-primary endpoint (exacerbations defined as in Trials 3-5). SPIRIVA RESPIMAT 5 mcg failed to demonstrate superiority to SPIRIVA HandiHaler with a similar time to first COPD exacerbation between treatment groups [hazard ratio of 0.98 (95% CI 0.93 to 1.03)].

### 14.2 Asthma

The SPIRIVA RESPIMAT clinical development program included five 4-week to 8-week cross-over design trials and seven 12-week to 48-week parallel-arm design trials in adult and adolescent (aged 12 to 17 years) patients with asthma symptomatic on at least ICS. In all trials, SPIRIVA RESPIMAT was administered on a background of ICS therapy.

### Dose Selection

Dose selection for the confirmatory trials was based on three randomized, double-blind, placebo-controlled, 4-week to 8-week, cross-over trials in 256 adult patients and 105 adolescent (age 12 to 17 years) patients that assessed doses ranging from 1.25 mcg to 10 mcg once daily. Results demonstrated numerical improvements in FEV<sub>1</sub> at all doses compared to placebo; however, across the trials, the response was not dose-ordered. For adult patients, in the 4-week trial the difference in peak FEV<sub>1</sub> within 3 h post-dosing (peak FEV<sub>1, 0-3hr</sub>) from placebo for the tiotropium RESPIMAT 1.25, 2.5, and 5 mcg doses were 0.138 L (95% CI 0.090, 0.186), 0.128 L (0.080, 0.176), and 0.188 L (0.140, 0.236), respectively. For adolescent patients, the difference in peak FEV<sub>1, 0-3hr</sub> from placebo for the tiotropium RESPIMAT 1.25, 2.5, and 5 mcg doses were 0.067 L (95% CI -0.005, 0.138), 0.057 L (-0.021, 0.135), and 0.113 L (0.036, 0.190), respectively. The 10 mcg dose offered no substantial benefit over lower doses and resulted in more systemic anticholinergic side effects (e.g., dry mouth).

The two dose regimen trials in adults with asthma were randomized, double-blind, 4-week, cross-over trials comparing tiotropium RESPIMAT 2.5 mcg twice-daily with 5 mcg once-daily. 24-hour FEV<sub>1</sub> results demonstrated comparable treatment effects for twice-daily and once-daily dosing.

### 12-week to 48-week Parallel-Arm Design Trials in Adults

The program for persistent asthma in adult patients included one 12-week (Trial 1), two replicate 24-week (Trials 2 and 3), and two replicate 48-week (Trials 4 and 5) randomized, double-blind, placebo-controlled trials in a total of 3476 asthma patients (673 receiving SPIRIVA RESPIMAT 2.5 mcg once-daily, 1128 receiving SPIRIVA RESPIMAT 5 mcg once-daily, 541 receiving salmeterol 50 mcg twice daily, and 1134 receiving placebo) on background treatment of at least ICS. Trial 1 evaluated three treatments: SPIRIVA RESPIMAT 2.5 mcg once-daily, SPIRIVA RESPIMAT 5 mcg once-daily, and placebo. Trials 2 and 3 evaluated four treatments: SPIRIVA RESPIMAT 2.5 mcg once-daily, SPIRIVA RESPIMAT 5 mcg once-daily, and placebo. Trials 4 and 5 evaluated four treatments: SPIRIVA RESPIMAT 2.5 mcg once-daily and placebo. All trials enrolled patients who had a diagnosis of asthma, were 18 to 75 years of age, and were not current smokers. Patients enrolled in Trials 4 and 5 were required to have airway obstruction that was not fully reversible (post-bronchodilator FEV<sub>1</sub>/FVC, 0.70). The majority of the 3476 patients in the adult asthma trials were female (60%), Caucasian (61%) or Asian (31%), and had never smoked (81%) with a mean age of 46 years. The patient characteristics for the 12 week to 48 week trials in adult patients with asthma are summarized in Table 5.

### Table 5 Summary of Baseline Patient Characteristics, Adult Confirmatory Studies

	Adults, 18 yrs and older					
	Trial 1	Trial 2	Trial 3	Trial 4	Trial 5	
Demographics						
Mean age in years (range)	42.9 (18 - 74)	43.3 (18 – 75)	42.9 (18 - 75)	53.4 (18-75)	52.5 (19-75)	
Mean duration of asthma (years)	16.2	21.7	21.8	31.5	29.1	
Smoking status, ex-smoker (%)	18	14	19	22	26	
Laboratory (median)						
Absolute eosinophils (10 <sup>9</sup> /L)	0.33	0.36	0.35	0.35	0.38	
Total IgE (microgram/L)	536	638	641	601	449	
Pulmonary function test (mean)				•	•	
Pre-bronchodilator FEV <sub>1</sub> (L)	2.30	2.18	2.21	1.55	1.59	
Reversibility (%)	24.8	22.8	22.0	15.4	15.0	
Absolute reversibility (mL)	556	488	477	215	218	
Post-bronchodilator FEV <sub>1</sub> /FVC (%)	74	72	72	60	59	

The primary efficacy endpoint in Trial 1 was change from pre-treatment baseline in peak  $FEV_{1, 0-3hr}$  at week 12. The co-primary efficacy endpoints in Trials 2 and 3 were change from pre-treatment baseline in peak  $FEV_{1, 0-3hr}$  and change from pre-treatment baseline in trough  $FEV_1$  at week 24. Additional efficacy measures included asthma exacerbation, Asthma Control Questionnaire (ACQ), and Asthma Quality of Life Questionnaire (AQLQ).

For Trials 1, 2, and 3, SPIRIVA RESPIMAT 2.5 mcg showed statistically significant improvements in lung function over placebo when used in addition to background treatment of ICS (Table 6).

Table 6 Di	oifferences from Placebo in Peak	FEV1, 0-3 and Trough FEV	, Adult Confirmatory Studies a	t Primary Endpoint Time Evaluation
------------	----------------------------------	--------------------------	--------------------------------	------------------------------------

Treatment					Peak FEV <sub>1, 0-3hr</sub> , in L <sup>a</sup>		Trough FEV <sub>1</sub> , in L <sup>a</sup>		
(Duration)	Treatment in			Difference from placebo			Difference from placebo		
ICS Background Treatment <sup>b,c</sup>	mcg/day	n	Δ from baseline	Mean	95% CI	Δ from baseline	Mean	95% CI	
Adult patients, age 18 years and older									
Trial 1 (12 weeks) Low dose ICS	SPIRIVA RESPIMAT 2.5 mcg Placebo	154 155	0.29 0.13	0.16	0.09, 0.23	0.13 0.02	0.11	0.04, 0.18	
Trial 2 (24 weeks) Medium dose ICS	SPIRIVA RESPIMAT 2.5 mcg Salmeterol 100 mcg Placebo	259 271 265	0.29 0.27 0.05	0.24 0.21	0.18, 0.29 0.16, 0.27	0.15 0.09 -0.03	0.19 0.12	0.13, 0.24 0.06, 0.18	
Trial 3 (24 weeks) Medium dose ICS	SPIRIVA RESPIMAT 2.5 mcg Salmeterol 100 mcg Placebo	256 264 253	0.29 0.25 0.08	0.21 0.18	0.16, 0.26 0.12, 0.23	0.16 0.09 -0.01	0.18 0.11	0.12, 0.23 0.05, 0.16	

<sup>a</sup> Means adjusted for treatment, center/country, visit, visit\*treatment, baseline, baseline\*visit.

<sup>b</sup> Additional asthma medications allowed in stable doses prior to and throughout the trials.

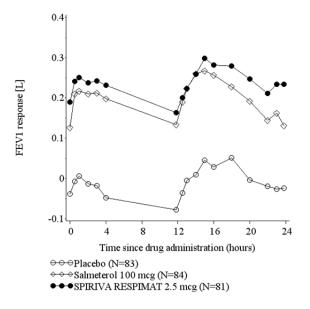
<sup>c</sup> Low dose ICS = 200–400 mcg budesonide-equivalent. Medium dose ICS = 400–800 mcg budesonide-equivalent.

Trials 1, 2, and 3 also included a SPIRIVA RESPIMAT 5 mcg once daily treatment arm. In these asthma trials, the FEV<sub>1</sub> response (change from baseline for tiotropium compared to placebo) was generally lower for the 5 mcg dose compared to the 2.5 mcg dose. The peak FEV<sub>1</sub>  $_{0.3hr}$  response was 16% to 20% lower for the 5 mcg dose compared to the 2.5 mcg dose. The peak FEV<sub>1</sub>  $_{0.3hr}$  response was 16% to 20% lower for the 5 mcg dose compared to the 2.5 mcg dose compared to the 2.5 mcg dose compared to the 2.5 mcg dose for one trial (Trial 1) and 18% and 24% lower for the 5 mcg dose compared to the 2.5 mcg dose for the other two trials (Trials 2 and 3).

Improvements in morning and evening peak expiratory flow (PEF) were consistent with the observed FEV<sub>1</sub> treatment response. Examination of age, gender, smoking history, and serum IgE level subgroups did not identify differences in response among these subgroups.

The improvement of lung function compared to placebo was maintained for 24 hours (Figure 2). The bronchodilator effects of SPIRIVA RESPIMAT 2.5 mcg were apparent after first dose; however, maximum bronchodilator effect took up to 4 to 8 weeks to be achieved.

### Figure 2 FEV1 Response over 24-Hours following 24-Weeks of Treatment, Trial 3



Asthma exacerbation was assessed in Trials 2 and 3 over the 24-week treatment periods. An asthma exacerbation was defined as an episode of progressive increase in  $\geq 1$  asthma symptom(s), such as shortness of breath, cough, wheezing, chest tightness or some combination of these symptoms or a decrease of a patient's best morning PEF of 30% from a patient's mean morning PEF for  $\geq 2$  consecutive days that required the initiation or increase in treatment with systemic steroids for  $\geq 3$  days. Results of asthma exacerbation are shown in Table 7.

Table 7         Exacerbations in Patients on ICS over 24-Weel
---

	Trial	2	Tria	13		
	SPIRIVA RESPIMAT 2.5 mcg (N=259)	Placebo (N=265)	SPIRIVA RESPIMAT 2.5 mcg (N=256)	Placebo (N=253)		
Number of patients with at least 1 event, n (%)	9 (3.5)	24 (9.1)	13 (5.1)	19 (7.5)		
Rate of exacerbations per	patient year					
Mean rate of events Comparison to Placebo, Rate ratio (95% CI)	0.08 0.32 (0.20, 0.51)	0.24	0.13 0.70 (0.46, 1.08)	0.18		
Time to first asthma exacerbation						
Comparison to Placebo, Hazard ratio (95% CI)	0.37 (0.17, 0.80)		0.66 (0.33, 1.34)			

Trials 2 and 3 also evaluated the rate of exacerbations and time to first asthma exacerbation for the SPIRIVA RESPIMAT 5 mcg dose. The rate of asthma exacerbations compared to placebo for SPIRIVA RESPIMAT 5 mcg was 0.78 (95% CI 0.55, 1.10) in Trial 2 and 0.76 (0.50, 1.16) in Trial 3. The hazard ratio for time to first asthma exacerbation for SPIRIVA RESPIMAT 5 mcg compared to placebo was 0.72 (95% CI 0.39, 1.35), in Trial 2 and 0.72 (0.36, 1.43) in Trial 3.

ACQ and AQLQ were assessed in Trials 2 and 3 at week 24. In Trial 2, the ACQ-7 (7 items) responder rate (defined as a change in score  $\geq 0.5$ ) for the SPIRIVA RESPIMAT 2.5 mcg treatment arm was 63% compared to 53% for placebo with an odds ratio of 1.47 (95% CI 1.02, 2.11). The ACQ-5 (derived from ACQ 7 by removing the FEV<sub>1</sub> component and rescue bronchodilator component) results also had a similar trend. In Trial 2, the AQLQ responder rate (defined as a change in score  $\geq 0.5$ ) for the SPIRIVA RESPIMAT 2.5 mcg treatment arm was 58% compared to 50% for placebo with an odds ratio of 1.34 (95% CI 0.94, 1.93).

### 12-week and 48-week Parallel-Arm Design Trials in Adolescents 12-17 Years of Age

Efficacy in adolescents was based on partial extrapolation of efficacy in adults and two randomized, double-blind, placebo-controlled trials of 12 and 48 weeks duration in a total of 789 asthma patients 12 to 17 years of age (252 receiving SPIRIVA RESPIMAT 2.5 mcg once-daily, 264 receiving 5 mcg once-daily, and 273 receiving placebo). Both trials included SPIRIVA RESPIMAT 2.5 mcg and 5 mcg doses. The 12-week trial enrolled patients with severe asthma who were on background treatment of ICS plus one or more controller medications (e.g. LABA). The 48-week trial enrolled patients with moderate asthma on background treatment of at least ICS. The majority of the patients in the trials were male (63.4%), Caucasian (93.7%) and had never smoked (99.9%) with a mean age of 14.3 years.

The primary efficacy endpoint in both trials was change from pre-treatment baseline in peak  $FEV_{1,0-3hr}$ . The primary endpoint evaluation for  $FEV_1$  was defined at week 24 for the 48-week trial and at end of the treatment period (week 12) for the 12-week trial. Given the demonstration of efficacy in the adult population, the results of the 2 trials support the efficacy of SPIRIVA RESPIMAT 2.5 mcg once daily in adolescent patients 12-17 years of age with asthma (mean difference in peak FEV<sub>1,0-3hr</sub> from placebo for SPIRIVA RESPIMAT 2.5 mcg were 0.13 L (95% CI 0.03, 0.23) and 0.11 L (0.002, 0.22) for the 48-week and 12-week trials, respectively).

### 16 HOW SUPPLIED/STORAGE AND HANDLING

SPIRIVA RESPIMAT Inhalation Spray is supplied in a carton containing one SPIRIVA RESPIMAT cartridge and one SPIRIVA RESPIMAT inhaler.

The SPIRIVA RESPIMAT cartridge is provided as an aluminum cylinder with a tamper protection seal on the cap. The SPIRIVA RESPIMAT cartridge is only intended for use with the SPIRIVA RESPIMAT inhaler and should not be interchanged with any other RESPIMAT device delivered product.

The SPIRIVA RESPIMAT inhaler is a cylindrical shaped plastic inhalation device with a gray colored body and a clear base. The clear base is removed to insert the cartridge. The inhaler contains a dose indicator. The written information on the label of the gray inhaler body indicates that it is labeled for use with the SPIRIVA RESPIMAT cartridge.

SPIRIVA RESPIMAT Inhalation Spray is available in two dosage strengths, identified by dose delivered per actuation and by the color of the cap and associated container label: aqua represents 2.5 mcg per actuation; blue represents 1.25 mcg per actuation.

To deliver the recommended dosage for COPD:

•	SPIRIVA RESPIMAT Inhalation Spray	2.5 mcg/actuation	60 metered actuations	(NDC 0597-0100-61) (NDC 0597-0100-21) (institutional pack)
•	SPIRIVA RESPIMAT Inhalation Spray	2.5 mcg/actuation	28 metered actuations	(NDC 0597-0100-31) (institutional pack)
То	deliver the recommended dosage for asthma:			
٠	SPIRIVA RESPIMAT Inhalation Spray	1.25 mcg/actuation	60 metered actuations	(NDC 0597-0160-61)
•	SPIRIVA RESPIMAT Inhalation Sprav	1.25 mcg/actuation	28 metered actuations	(NDC 0597-0160-31) (institutional pack)

The SPIRIVA RESPIMAT cartridge for each strength has a net fill weight of 4 grams and when used with the SPIRIVA RESPIMAT inhaler, is designed to deliver the labeled number of metered actuations (60 or 28) after preparation for use; which is, respectively, equivalent to 30 or 14 days of medication when used according to the Instructions for Use. Each actuation from the SPIRIVA RESPIMAT inhaler delivers 1.25 or 2.5 mcg of tiotropium (equivalent to 1.562 or 3.124 mcg, respectively, of tiotropium bromide monohydrate) from the mouthpiece.

When the labeled number of actuations (60 or 28) has been dispensed from the inhaler, the RESPIMAT locking mechanism will be engaged and no more actuations can be dispensed.

After assembly, the SPIRIVA RESPIMAT inhaler should be discarded at the latest 3 months after first use or when the locking mechanism is engaged, whichever comes first.

Keep out of reach of children. Do not spray into eyes.

### Storage

Store at 25°C (77°F); excursions permitted to 15°C to 30°C (59°F to 86°F) [see USP Controlled Room Temperature]. Avoid freezing.

### 17 PATIENT COUNSELING INFORMATION

Advise the patient to read the FDA-approved patient labeling (Instructions for Use)

### Not for Acute Use

Instruct patients that SPIRIVA RESPIMAT is a once-daily maintenance bronchodilator and should not be used for immediate relief of breathing problems, (i.e., as a rescue medication).

### Paradoxical Bronchospasm

Inform patients that SPIRIVA RESPIMAT can produce paradoxical bronchospasm. Advise patients that if paradoxical bronchospasm occurs, patients should discontinue SPIRIVA RESPIMAT.

### Worsening of Narrow-Angle Glaucoma

Instruct patients to be alert for signs and symptoms of narrow-angle glaucoma (e.g., eye pain or discomfort, blurred vision, visual halos or colored images in association with red eyes from conjunctival congestion and corneal edema). Instruct patients to consult a physician immediately should any of these signs and symptoms develop.

Inform patients that care must be taken not to allow the aerosol cloud to enter into the eyes as this may cause blurring of vision and pupil dilation.

Since dizziness and blurred vision may occur with the use of SPIRIVA RESPIMAT, caution patients about engaging in activities such as driving a vehicle or operating appliances or machinery.

### Worsening of Urinary Retention

Instruct patients to be alert for signs and symptoms of urinary retention (e.g., difficulty passing urine, painful urination). Instruct patients to consult a physician immediately should any of these signs or symptoms develop.

Treatment of Asthma

Instruct asthma patients that the maximum benefits may only be apparent after 4 to 8 weeks of SPIRIVA RESPIMAT treatment.

### Instructions for Administering SPIRIVA RESPIMAT

It is important for patients to understand how to correctly administer SPIRIVA inhalation spray using the SPIRIVA RESPIMAT inhaler. Instruct patients that SPIRIVA inhalation spray should only be administered via the SPIRIVA RESPIMAT inhaler and the SPIRIVA RESPIMAT inhaler should not be used for administering other medications.

Instruct patients that priming SPIRIVA RESPIMAT is essential to ensure appropriate content of the medication in each actuation.

When using the unit for the first time, the SPIRIVA RESPIMAT cartridge is inserted into the SPIRIVA RESPIMAT inhaler and the unit is primed. SPIRIVA RESPIMAT patients are to actuate the inhaler toward the ground until an aerosol cloud is visible and then to repeat the process three more times. The unit is then considered primed and ready for use. If not used for more than 3 days, patients are to actuate the inhaler for use. If not used for more than 2 days, patients are to actuate the inhaler for use.

Distributed by: Boehringer Ingelheim Pharmaceuticals, Inc. Ridgefield, CT 06877 USA

### Reference ID: 3873909

## Address medical inquiries to: (800) 542-6257 or (800) 459-9906 TTY.

SPIRIVA®, HandiHaler®, and RESPIMAT® are registered trademarks and are used under license from Boehringer Ingelheim International GmbH

Copyright @ 2015 Boehringer Ingelheim International GmbH ALL RIGHTS RESERVED

IT5904BI142015 304478-02

# Instructions for Use

# **SPIRIVA<sup>®</sup> RESPIMAT<sup>®</sup>** (speh REE vah - RES peh mat)

(tiotropium bromide) inhalation spray

# For Oral Inhalation Only Do not spray SPIRIVA RESPIMAT into your eyes.

Read these Instructions for Use before you start using SPIRIVA RESPIMAT and each time you get a refill. There may be new information. This leaflet does not take the place of talking to your doctor about your medical condition or your treatment.

- Use SPIRIVA RESPIMAT exactly as your doctor tells you to use it.
- **Do not** change your dose or how often you use SPIRIVA RESPIMAT without talking with your doctor.
- **Do not** use other inhaled medicines with SPIRIVA RESPIMAT without talking to your doctor.
- Tell your doctor about all of the medicines you take. SPIRIVA RESPIMAT may affect the way some medicines work and some other medicines may affect the way SPIRIVA RESPIMAT works.
- The SPIRIVA RESPIMAT inhaler has a slow-moving mist that helps you inhale the medicine.
- Use 1 dose (2 puffs) of SPIRIVA RESPIMAT, 1 time each day, at the same time of the day. Do not take more than 1 dose (2 puffs) in 24 hours.
- Always use the new SPIRIVA RESPIMAT inhaler that is provided with each new prescription. Only use the SPIRIVA RESPIMAT inhaler to take your medicine. **Do not** use the SPIRIVA RESPIMAT inhaler with other medicines.
- Your SPIRIVA RESPIMAT cartridge contains either 60 puffs (equal to 30 doses of medicine) or 28 puffs (equal to 14 doses of medicine) after you prepare your inhaler for the first use. There is enough medicine for 30 days or 14 days when it is used as 2 puffs 1 time each day.
- Before your SPIRIVA RESPIMAT inhaler is used for the first time, the SPIRIVA RESPIMAT cartridge must be inserted into the SPIRIVA RESPIMAT inhaler and then primed. The instructions below show you how to prepare and prime the inhaler for first time use and how to use the inhaler for daily dosing.

Do not turn the clear base before inserting the cartridge.

Your SPIRIVA RESPIMAT may have either an aqua cap or a blue cap, depending on the strength prescribed by your doctor. The steps and figures shown below should be followed.



# The SPIRIVA RESPIMAT inhaler

# Prepare For First Time Use



Figure 1

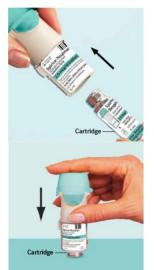
Step 1. With the cap closed, press the safety catch while pulling off the clear base. See Figure 1.

Be careful not to touch the piercing element located inside the bottom of the clear base.



Figure 2

Step 2. Write the **discard by** date on the label of the SPIRIVA RESPIMAT inhaler. The **discard by** date is 3 months from the date the cartridge is inserted into the inhaler. See Figure 2.



Step 3. Take the SPIRIVA RESPIMAT cartridge out of the box. Push the **narrow** end of the cartridge into the inhaler. The base of the cartridge will not sit flush with the inhaler. **About 1/8 of an inch will remain visible** when the cartridge is correctly inserted. See Figure 3.

The cartridge can be pushed against a firm surface to ensure that it is correctly inserted. See Figure 3.

Do not remove the cartridge once it has been inserted into the inhaler.

Figure 3



Figure 4

Step 4. Put the clear base back into place. See Figure 4.

Do not remove the clear base again.

Your SPIRIVA RESPIMAT inhaler should not be taken apart after you have inserted the cartridge and put the clear base back.

# Prime For First Time Use

The following steps are needed to fill the dosing system the first time you use it and will not affect the number of doses available. After preparation and initial priming, your SPIRIVA RESPIMAT inhaler will be able to deliver the labeled number of doses (30 or 14).

Proper priming of the inhaler is important to make sure the correct amount of medicine is delivered.



Figure 5



Figure 6



Figure 7

Step 5. Hold the SPIRIVA RESPIMAT inhaler upright, with the cap closed, to avoid accidental release of the dose.

Turn the clear base in the direction of the arrows on the label until it clicks (half a turn). See Figure 5.

Step 6. Flip the cap until it snaps fully open. See Figure 6.

Step 7. Point the SPIRIVA RESPIMAT inhaler toward the ground (away from your face).

Press the dose release button. See Figure 7. Close the

cap.

Repeat Steps 5, 6, and 7 until a spray is visible.

Once the spray is visible, you must repeat Steps 5, 6, and 7 three more times to make sure the inhaler is prepared for use.

Your SPIRIVA RESPIMAT inhaler is now ready to use.

These steps will not affect the number of doses available.

After preparation and initial priming, your SPIRIVA RESPIMAT inhaler will be able to deliver the labeled

# **Daily Dosing**



Figure A



Figure B

Step A. Hold the SPIRIVA RESPIMAT inhaler upright, with the cap closed, so you do not accidentally release a dose of medicine.

Turn the clear base in the direction of the arrows on the label until it clicks (half a turn). See Figure A.

Step B. Flip the cap until it snaps fully open.

Breathe out slowly and fully, and then close your lips around the end of the mouthpiece without covering the air vents. See Figure B.

Point your SPIRIVA RESPIMAT inhaler to the back of your throat.

While taking in a slow, deep breath through your mouth, press the dose release button and continue to breathe in slowly for as long as you can.

Hold your breath for 10 seconds or for as long as comfortable.

# Step C. Repeat Steps A and B so that you get the full dose.

Close the cap until you use your SPIRIVA RESPIMAT inhaler again.

# Helpful Hints for Daily Dosing: Using the SPIRIVA RESPIMAT inhaler requires 3 simple steps. A helpful way to remember the steps for Daily Dosing is to remember TOP: Turn the clear base Open the cap and close your lips around the mouthpiece Press the dose-release button and inhale These steps should be performed two times to receive the proper dose of medicine.

If your SPIRIVA RESPIMAT inhaler has not been used for more than 3 days, spray one puff toward the ground to prepare the inhaler for use.

If your SPIRIVA RESPIMAT inhaler has not been used for more than 21 days, repeat Steps 5, 6, and 7 until a spray is visible. Then repeat Steps 5, 6, and 7 three more times to prepare the inhaler for use.

For more information about SPIRIVA RESPIMAT or a video demonstration on how to use SPIRIVA RESPIMAT, go to <u>www.spiriva.com</u>, or scan the code below. You may also call 1-800-542-6257 or (TTY) 1-800-459-9906 for further information about SPIRIVA RESPIMAT.



# When should I get a new SPIRIVA RESPIMAT inhaler?



30 dose product



14 dose product

Two puffs from SPIRIVA RESPIMAT equal one dose of medicine. SPIRIVA RESPIMAT is available with 30 or 14 doses of medicine (equal to 60 or 28 puffs). The dose indicator shows approximately how many puffs of medication are left. When the pointer enters the red area of the scale, there is enough medicine for 7 days (30 dose product) or 3 days (14 dose product). This is when you need to refill your prescription or ask your doctor if you need another prescription for SPIRIVA RESPIMAT Inhalation Spray.

Once the dose indicator has reached the end of the scale, all puffs have been used and the RESPIMAT inhaler locks automatically. At this point, the base cannot be turned any further.

Throw away the SPIRIVA RESPIMAT inhaler 3 months after insertion of cartridge into inhaler, even if all the medicine has not been used, or when the inhaler is locked, whichever comes first.

# Questions and Answers about your SPIRIVA RESPIMAT inhaler

What if	Reason	What to do	
I can not turn the base easily?	The SPIRIVA RESPIMAT inhaler is already prepared and ready to use.	The SPIRIVA RESPIMAT inhale can be used as it is.	
	The SPIRIVA RESPIMAT inhaler is locked and all the medicine has been used.	Prepare and use a new SPIRIVA RESPIMAT inhaler.	
I can not press the dose release button?	The clear base has not been turned.	Turn the clear base until it clicks (half a turn).	

The clear base springs back after I have turned it and a small amount of moisture is released?	The clear base was not turned far enough.	Prepare the SPIRIVA RESPIMAT inhaler for use by turning the clear base until it clicks (half a turn).
I can turn the clear base past the point where it clicks?	Either the dose release button has been pressed, or the clear base has been turned too far.	With the cap closed, turn the clear base until it clicks (half a turn).

# How should I care for my SPIRIVA RESPIMAT inhaler?

Clean the mouthpiece, including the metal part inside the mouthpiece, with a damp cloth or tissue only, at least 1 time a week. Any minor discoloration in the mouthpiece does not affect your SPIRIVA RESPIMAT inhaler.

If the outside of your SPIRIVA RESPIMAT inhaler gets dirty, wipe it with a damp cloth.

# How should I store my SPIRIVA RESPIMAT inhaler?

- Store SPIRIVA RESPIMAT at Room Temperature between 59°F to 86°F (15°C to 30°C).
- Do not freeze your SPIRIVA RESPIMAT cartridge and inhaler.

Keep your SPIRIVA RESPIMAT cartridge and inhaler out of the reach of children.

This Instructions for Use has been approved by the U.S. Food and Drug Administration.

Distributed by: Boehringer Ingelheim Pharmaceuticals, Inc. Ridgefield, CT 06877 USA

SPIRIVA<sup>®</sup>, HandiHaler<sup>®</sup>, and RESPIMAT<sup>®</sup> are registered trademarks and are used under license from Boehringer Ingelheim International GmbH

Copyright © 2015 Boehringer Ingelheim International GmbH.

ALL RIGHTS RESERVED

Revised: September 2015

IT5904BI142015 304478-02