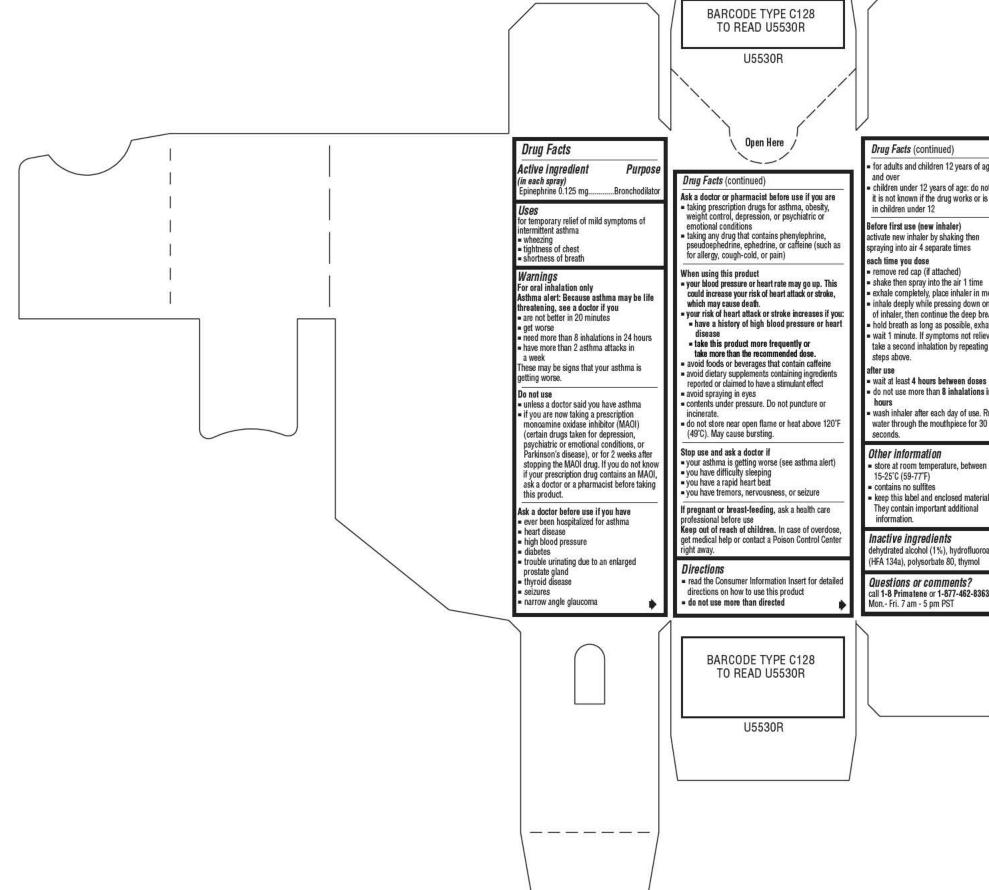
CENTER FOR DRUG EVALUATION AND RESEARCH

APPLICATION NUMBER:

205920Orig1s000

LABELING



- for adults and children 12 years of age
- children under 12 years of age: do not use; it is not known if the drug works or is safe

Before first use (new inhaler) activate new inhaler by shaking then

- exhale completely, place inhaler in mouth inhale deeply while pressing down on top
- of inhaler, then continue the deep breath
- hold breath as long as possible, exhale
- wait 1 minute. If symptoms not relieved, take a second inhalation by repeating

- wait at least 4 hours between doses
- do not use more than 8 inhalations in 24
- wash inhaler after each day of use. Run water through the mouthpiece for 30

- keep this label and enclosed materials. They contain important additional

dehydrated alcohol (1%), hydrofluoroalkai

Questions or comments? call 1-8 Primatene or 1-877-462-8363

Visit www.primatene.com See Insert and Side Panels For Special Directions On: Activating Your New Inhaler
 Dosing with Your New Inhaler
 Using Spray Indicator

Primatene[®] MIST

Epinephrine Inhalation Aerosol 0.125 mg per spray Bronchodilator

For Oral Inhalation Only

For TEMPORARY relief of MILD symptoms of INTERMITTENT asthma



NEW FORMULATION: See Important Usage Information on Insert and on Side Panels

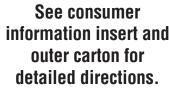
160 Metered Sprays Net Weight: 11.7g

UPC-A BARCODE TO READ: 3 17270 55300 7

Manufactured by: Armstrong Pharmaceuticals, Inc. Canton, MA 02021 © 2018 Made in USA

300%

		\ \
ner ert and	 Armstrong Pharmaceuticals, Inc. Canton, MA 0202 Active Ingredient (in each spray) Epinephrine 0.125 1 <i>Use:</i> for temporary relief of mild symptoms of intermittent asthma: wheezing, tightness of chest, shortness of breath. <i>Warnings:</i> Keep out of reach of children. In case of overdose, get medical help or contact a Poison Control Center right away. Stop use and ask a doctor if: your asthma is getting worse, you have difficulty sleeping, you have a rapid heart beat, you have tremors, nervousness, or seizure. Directions: Do not use more than directed. Adult and children 12 years of age and over: shake then spray in the air one time before each inhalation. T to 2 inhalation for each dose. Start with one inhalation, wait at least 1 minute. If not relieved, shake then spray into the air one tim and take a second inhalation. Wait at least 4 hours between doses. Do not use more than 8 inhalations in 24 hours. Children under 12 years of age: DO NOT USE. Other Information: store at room temperature, between 15-25°C (59-77°F), contains no sulfites, see mouthpiece use/care instructions. Contains no sulfites, see mouthpiece use/care instructions. Contains no sulfites, see mouthpiece alcohol (1%) hydrofluoroalkane (HFA-134a), polysorbate 80, thymol 	LOT:
for tions.	g Pharma gredient emporary r neezing, tig s: Keep o get medica tid heart medica id heart be id heart be irections en 12 year en 12 year time befo ose. Start v not relieve second in doses. Do . Children ormation: 59-77°F), c oalkane (H	
ene [®]	 Armstrong Pharmaceuticals, Inc. Canton, MA 02021 Active Ingredient (in each spray) Epinephrine 0.125 mg Use: for temporary relief of mild symptoms of intermittent asthma: wheezing, tightness of chest, shortness of breath. Warnings: Keep out of reach of children. In case of overdose, get medical help or contact a Poison Control Center right away. Stop use and ask a doctor if: your asthma is getting worse, you have difficulty sleeping, you have a rapid heart beat, you have tremors, nervousness, or seizure. Directions: Do not use more than directed. Adults and children 12 years of age and over: shake then spray into the air one time before each inhalation. 1 to 2 inhalations for each dose. Start with one inhalation, wait at least 1 minute. If not relieved, shake then spray into the air one time and take a second inhalation. Wait at least 4 hours between doses. Do not use more than 8 inhalations in 24 hours. Children under 12 years of age: DO NOT USE. Other Information: store at room temperature, between 15-25°C (59-77°F), contains no sulfites, see mouthpiece use/care instructions. Contains: dehydrated alcohol (1%), hydrofluoroalkane (HFA-134a), polysorbate 80, thymol Questions or Comments? Call 1-(877)-462-8363 	NON VARNISHED AREA
alation spray	s, Inc. Ca spray) Ep Id symptor chest, short h of child ontact a Po nd ask a ave difficul ave difficul ave difficul ve tremors, e more than alation. 1 halation, w halation, w halation, w halation, w halation, w halation, w halation, w halation, s s: dehydra polysorba	0
spray ntor	nton inepl i	
on <mark>Only</mark> ® Mist œ	Canton, MA 02021 Epinephrine 0.125 m totoms of intermittent hortness of breath. nildren . In case of Poison Control a doctor if: your culty sleeping, you ors, nervousness, or than directed. Adults shake then spray into than directed. Adults shake then spray into that a least 1 n, wait at least 1 n, wait at least 1 n 8 inhalations in age: DO NOT USE . perature, between s, see mouthpiece s, see mouthpiece (1%), rbate 80, thymol	
Ċ	2021 125 mg 125 mg tient of You You You SE SE SE SE SE SE SE SE SE SE	/



Primatene® MIST

Epinephrine Inhalation Aerosol 0.125 mg per spray Bronchodilator

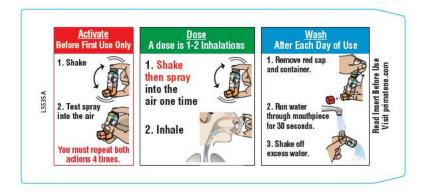
For Oral Inhalation Only With Primatene[®] Mist Mouthpiece

L5530H



100%

Section 1.14.2.1-1 Page 1 of 1



Please Read These Instructions Carefully. This Inhaler Might Be Different From What You Are Used To.

Primatene® MIST

Epinephrine Inhalation Aerosol 0.125 mg per Spray, Bronchodilator

For TEMPORARY relief of MILD symptoms of INTERMITTENT asthma

Asthma alert: Because asthma may be life threatening, see a doctor if you

- are not better in 20 minutes.
- get worse.
- need more than 8 inhalations in 24 hours.
- have more than 2 asthma attacks in a week.

These may be signs that your asthma is getting worse.

Important Information

Children under 12 years of age: **DO NOT USE**. It is not known if the drug works or is safe in children under 12

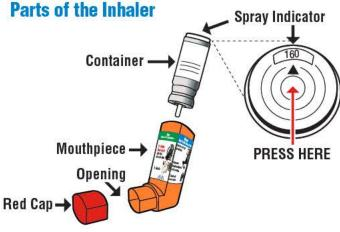
Maximum daily dose: Do not use more than 8 inhalations in 24 hours.

See your doctor if you have more than 2 asthma attacks in a week.

Shake then Spray into the air 1 time before each inhalation.

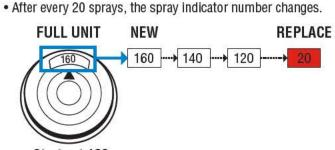
Important to Know

- First time you take a new inhaler out of the box. "<u>Shake</u> then test <u>spray</u> into the air." Repeat both actions 4 times. See Panel A below.
- Shake then Spray into the air 1 time before each inhalation. See Panel B below.
- Wash inhaler after each day of use. Run water through the mouthpiece for 30 seconds. See Panel C below.
- The Primatene® MIST mouthpiece should only be used with the Primatene® MIST container.
- It is normal for the mouthpiece to change color over time



Spray Indicator Shows How Many Sprays You Have Left

A full container holds 160 sprays



Starts at 160: **160 Sprays Remaining**

Red Zone: Buy a New Inhaler

- Once the red zone appears and the display reads "20," buy a new inhaler soon.
- The spray indicator will stop counting at "0" and the inhaler must not be used any longer.



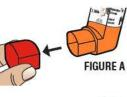
Caution

Never try to change the numbers or take the spray indicator off the container.

The spray indicator cannot be reset.

Activating Your Inhaler After Opening Box: Before First Use

Activate inhaler before first use. Only do this with a new inhaler, the first time you remove it from the box.



2. Hold inhaler with opening away from your face and others (Figure B).

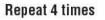
1. Remove red cap (Figure A).



FIGURE B

3. "Shake then test spray into the air" (Figure C).

You must repeat both actions 4 times to activate your new inhaler.



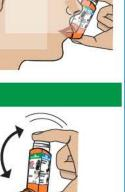
- **1** Shake then Spray
- 2 Shake then Spray
- **3** Shake then Spray





Your Inhaler is Now Ready for Dosing Reference ID: 4346593

A dose is 1 to 2 inhalations. For every inhalation: Shake then Spray into the Air → Inhale → Wait Follow instructions below. Shake then Spray into the Air 1. Remove red cap. 2. Shake then Spray into the air 1 time to mix the medicine (Figure D). Shaking and spraying the inhaler are critical. FIGURE D Inhale 3. Exhale completely (Figure E). Place mouthpiece in your mouth with your lips closed around the opening. 5. Inhale deeply while pressing down on the center of the spray indicator (top of container) (Figure F). Continue the deep breath. 6. Hold your breath for as long as possible. 7. Release finger and remove inhaler from mouth, then exhale slowly. FIGURE F Wait At Least 1 Minute If symptoms are not relieved after at least



G Washing Your Inhaler

Wash your inhaler after each day of use.

Run water through the mouthpiece for 30 seconds after each day of use, as instructed below.

1. Remove red cap (Figure H).

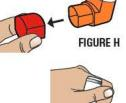


FIGURE I

FIGURE J

2. Remove container by firmly grasping and pulling out the container, then set aside (Figure I).

Don't be afraid to pull hard on the container.

3. Run water through both ends of the mouthpiece for 30 seconds (Figure J).

FIGURE E



- Shake off as much water as you can.
- 5. Air dry overnight.
- 6. Put your inhaler back together before next use.

Important: If you need to use when wet, shake off excess water before dosing.

FIGURE G



1 minute (Figure G), take a second inhalation by repeating steps 2 to 7 above.

9. Replace red cap.

Step-By-Step Instructions

B Dosing with Your Inhaler

This is a representation of an electronic record that was signed electronically. Following this are manifestations of any and all electronic signatures for this electronic record.

/s/

THERESA M MICHELE 11/07/2018