HIGHLIGHTS OF PRESCRIBING INFORMATION

These highlights do not include all the information needed to use $\mathbf{EGRIFTA^{TM}}$ safely and effectively. See full prescribing information for $\mathbf{EGRIFTA^{TM}}$.

EGRIFTATM (tesamorelin for injection) for subcutaneous use **Initial U.S. Approval: 2010**

-- INDICATIONS AND USAGE-

EGRIFTATM is a growth hormone releasing factor (GRF) analog indicated for the reduction of excess abdominal fat in HIV-infected patients with lipodystrophy. (1)

Limitations of use (1):

- Long-term cardiovascular benefit and safety of EGRIFTATM have not been studied.
- Not indicated for weight loss management (weight neutral effect).
- There are no data to support improved compliance with antiretroviral therapies in HIV-positive patients taking EGRIFTATM.

-DOSAGE AND ADMINISTRATION-

 Recommended dose of EGRIFTATM is 2 mg injected subcutaneously once daily. (2.1)

-DOSAGE FORMS AND STRENGTHS-

Each vial of EGRIFTATM contains 1 mg of tesamorelin (3).
 Another vial contains the reconstitution diluent, Sterile Water for Injection. (3)

CONTRAINDICATIONS -

- Disruption of the hypothalamic-pituitary axis due to hypophysectomy, hypopituitarism or pituitary tumor/surgery, head irradiation or head trauma (4.1)
- Active malignancy (4.2)
- Known hypersensitivity to tesamorelin and/or mannitol (4.3)
- Pregnancy (4.4)

WARNINGS AND PRECAUTIONS -

- Neoplasms: Preexisting malignancy should be inactive and its treatment complete prior to starting EGRIFTATM therapy. (5.1)
- Elevated IGF-I: Monitor regularly in all patients. Consider discontinuation in patients with persistent elevations. (5.2)
- Fluid retention: May include edema, arthralgia, and carpal tunnel syndrome. (5.3)
- Glucose intolerance: May develop with EGRIFTATM use. Evaluate glucose status prior to and during therapy with EGRIFTATM. (5.4)
- Hypersensitivity reactions (e.g., rash, urticaria): Advise patients to seek immediate medical attention if suspected. (5.5)
- Injection site reactions: Advise patients to rotate sites. (5.6)
- Acute critical illness: Consider discontinuation. (5.7)

ADVERSE REACTIONS

Most commonly reported adverse reactions (>5% and more frequent than placebo): Arthralgia, injection site erythema, injection site pruritis, pain in extremity, peripheral edema, and myalgia. (6.1)

To report SUSPECTED ADVERSE REACTIONS, contact EMD Serono at 1-800-283-8088 ext. 5563 or FDA at 1-800-FDA-1088 or www.fda.gov/medwatch

DRUG INTERACTIONS

 Cytochrome P450-metabolized drugs: Monitor carefully if used with EGRIFTATM. (7.1)

-USE IN SPECIFIC POPULATIONS -

- Nursing mothers: HIV-l infected mothers should not human milk-feed to avoid potential postnatal transmission of HIV-1. (8.3)
- Pediatric use: Safety and efficacy not established. (8.4)

See Section 17 for PATIENT COUNSELING INFORMATION and FDA-approved patient labeling

Revised: 11/2010

FULL PRESCRIBING INFORMATION: CONTENTS*

- 1 INDICATIONS AND USAGE
- 2 DOSAGE AND ADMINISTRATION
 - 2.1 General dosing information
 - 2.2 Reconstitution instructions
- 3 DOSAGE FORMS AND STRENGTHS
- 4 CONTRAINDICATIONS
 - 4.1 Disruption of the Hypothalamic-pituitary Axis
 - 4.2 Active Malignancy
 - 4.3 Hypersensitivity
 - 4.4 Pregnancy

5 WARNINGS AND PRECAUTIONS

- 5.1 Neoplasms
- 5.2 Elevated IGF-I
- 5.3 Fluid Retention
- 5.4 Glucose Intolerance
- 5.5 Hypersensitivity Reactions
- 5.6 Injection Site Reactions
- 5.7 Acute Critical Illness

ADVERSE REACTIONS

- 6.1 Clinical Trial Experience
- 6.2 Immunogenicity

7 DRUG INTERACTIONS

- 7.1 Cytochrome P450-Metabolized Drugs
- 7.2 11β-Hydroxysteroid Dehydrogenase Type 1 (11βHSD-1)

8 USE IN SPECIFIC POPULATIONS

- 8.1 Pregnancy
- 8.2 Nursing Mothers
- 8.3 Pediatric Use
- 8.4 Geriatric Use
- 8.5 Renal and Hepatic Impairment
- 10 OVERDOSAGE
- 11 DESCRIPTION

2 CLINICAL PHARMACOLOGY

- 12.1 Mechanism of action
- 12.2 Pharmacodynamics
- 12.3 Pharmacokinetics

13 NONCLINICAL TOXICOLOGY

13.1 Carcinogenesis, Mutagenesis, Impairment of Fertility

- 14 CLINICAL STUDIES
- 16 HOW SUPPLIED/STORAGE AND HANDLING
- 17 PATIENT COUNSELING INFORMATION

^{*}Sections or subsections omitted from the full prescribing information are not listed

FULL PRESCRIBING INFORMATION –DRAFT DOCUMENT

1 INDICATIONS AND USAGE

EGRIFTATM (tesamorelin for injection) is indicated for the reduction of excess abdominal fat in HIV-infected patients with lipodystrophy (*see Clinical Studies* (14)).

Limitations of Use:

- Since the long-term cardiovascular safety and potential long-term cardiovascular benefit of EGRIFTATM treatment have not been studied and are not known, careful consideration should be given whether to continue EGRIFTATM treatment in patients who do not show a clear efficacy response as judged by the degree of reduction in visceral adipose tissue measured by waist circumference or CT scan.
- EGRIFTATM is not indicated for weight loss management (weight neutral effect).
- There are no data to support improved compliance with anti-retroviral therapies in HIV-positive patients taking EGRIFTATM.

2 DOSAGE AND ADMINISTRATION

2.1 Dosing Information

The recommended dose of EGRIFTATM is 2 mg injected subcutaneously once a day.

The recommended injection site is the abdomen. Injection sites should be rotated to different areas of the abdomen. Do not inject into scar tissue, bruises or the navel.

2.2 Reconstitution Instructions

Instructions for reconstituting EGRIFTATM are provided in the INSTRUCTIONS FOR USE leaflet enclosed in the EGRIFTATM medication box and in the injection kit box.

If not used immediately, the reconstituted EGRIFTATM solution should be discarded. Do not freeze or refrigerate the reconstituted EGRIFTATM solution.

Reconstituted EGRIFTATM solution should always be inspected visually for particulate matter and discoloration prior to administration. EGRIFTATM must be injected only if the solution is clear, colorless and without particulate matter.

3 DOSAGE FORMS AND STRENGTHS

EGRIFTATM (tesamorelin for injection) is supplied in a vial containing 1 mg of tesamorelin as a lyophilized powder. The diluent (Sterile Water for Injection, 10 mL) is provided in a separate vial.

4 CONTRAINDICATIONS

4.1 Disruption of the Hypothalamic-pituitary Axis

EGRIFTATM is contraindicated in patients with disruption of the hypothalamic-pituitary axis due to hypophysectomy, hypopituitarism, pituitary tumor/surgery, head irradiation or head trauma.

4.2 Active Malignancy

EGRIFTATM is contraindicated in patients with active malignancy (either newly diagnosed or recurrent). Any preexisting malignancy should be inactive and its treatment complete prior to instituting therapy with EGRIFTATM.

4.3 Hypersensitivity

EGRIFTATM is contraindicated in patients with known hypersensitivity to tesamorelin and/or mannitol (an excipient) [see Warnings and Precautions (5.5)].

4.4 Pregnancy

EGRIFTATM is contraindicated in pregnant women. During pregnancy, visceral adipose tissue increases due to normal metabolic and hormonal changes. Modifying this physiologic change of pregnancy with EGRIFTATM offers no known benefit and could result in fetal harm. Tesamorelin acetate administration to rats during organogenesis and lactation resulted in hydrocephalus in offspring at a dose approximately two and four times the clinical dose, respectively, based on measured drug exposure (AUC). If pregnancy occurs, discontinue EGRIFTATM therapy. If this drug is used during pregnancy, or if the patient becomes pregnant while taking this drug, the patient should be apprised of the potential hazard to the fetus [see Use in Specific Populations (8.1)].

5 WARNINGS AND PRECAUTIONS

5.1 Neoplasms

EGRIFTATM induces the release of endogenous growth hormone (GH), a known growth factor. Thus, patients with active malignancy should not be treated with EGRIFTATM (see Contraindications (4.2).

For patients with a history of non-malignant neoplasms, EGRIFTATM therapy should be initiated after careful evaluation of the potential benefit of treatment. For patients with a history of treated and stable malignancies, EGRIFTATM therapy should be initiated only after careful evaluation of the potential benefit of treatment relative to the risk of re-activation of the underlying malignancy.

In addition, the decision to start treatment with EGRIFTA™ should be considered carefully based on the increased background risk of malignancies in HIV-positive patients.

5.2 Elevated IGF-I

EGRIFTATM stimulates GH production and increases serum IGF-I. Given that IGF-I is a growth factor and the effect of prolonged elevations in IGF-I levels on the development or progression of malignancies is unknown, IGF-I levels should be monitored closely during EGRIFTATM therapy. Careful consideration should be given to discontinuing EGRIFTATM in patients with persistent elevations of IGF-I levels (e.g., >3 SDS), particularly if the efficacy response is not robust (e.g., based on visceral adipose tissue changes measured by waist circumference or CT scan).

During the clinical trials, patients were monitored every three months. Among patients who received EGRIFTATM for 26 weeks, 47.4% had IGF-I levels greater than 2 standard deviation scores (SDS), and 35.6% had SDS >3, with this effect seen as early as 13 weeks of treatment. Among those patients who remained on EGRIFTATM for a total of 52 weeks, at the end of treatment 33.7% had IGF-I SDS >2 and 22.6% had IGF-I SDS >3.

5.3 Fluid Retention

Fluid retention may occur during EGRIFTATM therapy and is thought to be related to the induction of GH secretion. It manifests as increased tissue turgor and musculoskeletal discomfort resulting in a variety of adverse reactions (e.g. edema, arthralgia, carpal tunnel syndrome) which are either transient or resolve with discontinuation of treatment.

5.4 Glucose Intolerance

EGRIFTATM treatment may result in glucose intolerance. During the Phase 3 clinical trials, the percentages of patients with elevated HbA_{1c} (\geq 6.5%) from baseline to Week 26 were 4.5% and 1.3% in the EGRIFTATM and placebo groups, respectively. An increased risk of developing diabetes with EGRIFTATM (HbA_{1c} level \geq 6.5%) relative to placebo was observed [intent-to-treat hazard odds ratio of 3.3 (CI 1.4, 9.6)]. Therefore, glucose status should be carefully evaluated prior to initiating EGRIFTATM treatment. In addition, all patients treated with EGRIFTATM should be monitored periodically for changes in glucose metabolism to diagnose those who develop impaired glucose tolerance or diabetes. Diabetes is a known cardiovascular risk factor and patients who develop glucose intolerance have an elevated risk for developing diabetes. Caution should be exercised in treating HIV-positive patients with lipodystrophy with EGRIFTATM if they develop glucose intolerance or diabetes, and careful consideration should be given to discontinuing EGRIFTATM treatment in patients who do not show a clear efficacy response as judged by the degree of reduction in visceral adipose tissue by waist circumference or CT scan measurements.

Since EGRIFTATM increases IGF-I, patients with diabetes who are receiving ongoing treatment with EGRIFTATM should be monitored at regular intervals for potential development or worsening of retinopathy.

Reference ID: 2863003 4

5.5 Hypersensitivity Reactions

Hypersensitivity reactions may occur in patients treated with EGRIFTATM. Hypersensitivity reactions occurred in 3.6% of patients with HIV-associated lipodystrophy treated with EGRIFTATM in the Phase 3 clinical trials. These reactions included pruritus, erythema, flushing, urticaria, and other rash. In cases of suspected hypersensitivity reactions, patients should be advised to seek prompt medical attention and treatment with EGRIFTATM should be discontinued immediately.

5.6 Injection Site Reactions

EGRIFTATM treatment may cause injection site reactions, including injection site erythema, pruritus, pain, irritation, and bruising. The incidence of injection site reactions was 24.5% in EGRIFTATM-treated patients and 14.4% in placebo-treated patients during the first 26 weeks of treatment in the Phase 3 clinical trials. For patients who continued EGRIFTATM for an additional 26 weeks, the incidence of injection site reactions was 6.1%. In order to reduce the incidence of injection site reactions, it is recommended to rotate the site of injection to different areas of the abdomen.

5.7 Acute Critical Illness

Increased mortality in patients with acute critical illness due to complications following open heart surgery, abdominal surgery or multiple accidental trauma, or those with acute respiratory failure has been reported after treatment with pharmacologic amounts of growth hormone. EGRIFTATM has not been studied in patients with acute critical illness. Since EGRIFTATM stimulates growth hormone production, careful consideration should be given to discontinuing EGRIFTATM in critically ill patients.

6 ADVERSE REACTIONS

The most commonly reported adverse reactions are hypersensitivity (e.g., rash, urticaria) reactions due to the effect of GH (e.g., arthralgia, extremity pain, peripheral edema, hyperglycemia, carpal tunnel syndrome), injection site reactions (injection site erythema, pruritis, pain, urticaria, irritation, swelling, hemorrhage).

During the first 26 weeks of treatment (main phase), discontinuations as a result of adverse reactions occurred in 9.6% of patients receiving EGRIFTATM and 6.8% of patients receiving placebo. Apart from patients with hypersensitivity reactions identified during the studies and who were discontinued per protocol (2.2%), the most common reasons for discontinuation of EGRIFTATM treatment were adverse reactions due to the effect of GH (4.2%) and local injection site reactions (4.6%).

During the following 26 weeks of treatment (extension phase), discontinuations as a result of adverse events occurred in 2.4% of patients in the T-T group (patients treated with tesamorelin for Week 0-26

and with tesamorelin for Week 26-52) and 5.2% of patients in the T-P group (patients treated with tesamorelin for Week 0-26 and with placebo for Week 26-52).

6.1 Clinical Trial Experience

Because clinical trials are conducted under widely varying conditions, adverse reaction rates observed in the clinical trials of a drug cannot be directly compared to rates in the clinical trials of another drug and may not reflect the rates observed in practice.

Seven hundred and forty HIV-infected patients with lipodystrophy and excess abdominal fat were exposed to EGRIFTATM in the Phase 3 clinical trials; of these 543 received EGRIFTATM during the initial 26-week placebo-controlled phase [see Clinical Studies (14]).

Adverse reactions that occurred more frequently with EGRIFTATM relative to placebo and had an incidence \geq 1% during the first 26 weeks across all studies are presented in Table 1.

Table 1. Adverse Reactions Reported in \geq 1% and More Frequent in EGRIFTATM –treated than Placebo Patients during the 26-Week Main Phase (Combined Studies)

	Incidence of patients (%) with adverse drug reactions			
System Organ Class	EGRIFTA™	Placebo		
Preferred Term	(N=543)	(N=263)		
Musculoskeletal and connective tissue				
disorders				
Arthralgia	13.3	11.0		
Pain in extremity	6.1	4.6		
Myalgia	5.5	1.9		
Musculoskeletal Pain	1.8	0.8		
Musculoskeletal stiffness	1.7	0.4		
Joint stiffness	1.5	0.8		
Muscle spasms	1.1	0.8		
Joint swelling	1.1	0.0		
General disorders and administration				
site conditions				
Injection site erythema	8.5	2.7		
Injection site pruritus	7.6	0.8		
Edema peripheral	6.1	2.3		
Injection site pain	4.1	3.0		
Injection site irritation	2.9	1.1		
Pain	1.7	1.1		
Injection site hemorrhage	1.7	0.4		
Injection site urticaria	1.7	0.4		
Injection site swelling	1.5	0.4		
Injection site reaction	1.3	0.8		
Chest pain	1.1	0.8		
Injection site rash	1.1	0.0		
Nervous system disorders				
Paresthesia	4.8	2.3		

	Incidence of patients (%) with adverse drug reactions			
System Organ Class	EGRIFTA TM	Placebo		
Preferred Term	(N=543)	(N=263)		
Hypoesthesia	4.2	1.5		
Carpal tunnel syndrome	1.5	0.0		
Gastrointestinal disorders				
Nausea	4.4	3.8		
Vomiting	2.6	0.0		
Dyspepsia	1.7	0.8		
Abdominal pain upper	1.1	0.8		
Cardiac disorders				
Palpitations	1.1	0.4		
Psychiatric disorders				
Depression	2.0	1.5		
Skin and subcutaneous tissue				
disorders				
Rash	3.7	1.5		
Pruritus	2.4	1.1		
Night sweats	1.1	0.4		
Vascular disorders				
Hypertension	1.3	0.8		
Injury, poisoning and procedural				
complications				
Muscle strain	1.1	0.0		
Investigations				
Blood creatine phosphokinase				
increased	1.5	0.4		

Mean levels of fasting blood glucose and fasting insulin were not significantly different between EGRIFTATM -treated and placebo-treated patients after 26 weeks of treatment.

In the EGRIFTATM Phase 3 clinical trials, mean baseline (Week 0) HbA_{1c} was 5.26% among patients in the EGRIFTATM group and 5.28% among those in the placebo group. At Week 26, mean HbA_{1c} was higher among patients treated with EGRIFTATM compared with placebo (5.39% vs. 5.28% for the EGRIFTATM and placebo groups, respectively, mean treatment difference of 0.12%, p=0.0004). Patients receiving EGRIFTATM had an increased risk of developing diabetes (HbA_{1c} level \geq 6.5%) compared with placebo (4.5% vs. 1.3%), with a hazard ratio of 3.3 (CI 1.4, 9.6).

Adverse reactions observed during Week 26 to 52 of the Phase 3 clinical trials which had an incidence of $\geq 1\%$ and were seen more frequently with EGRIFTATM relative to placebo are presented in Table 2:

Table 2. Adverse Reactions Reported in \geq 1% and More Frequent in EGRIFTATM—treated than Placebo Patients during the 26-Week Extension Phase of the Combined Studies (Week 26 to Week 52 of the studies)

	Incidence of patients (%) with adverse drug reactions			
System Organ Class	T-T ¹ (Week 26-52)	$T-P^2$ (Week 26-52)		
Preferred Term	(N=246)	(N=135)		
Musculoskeletal and				
connective tissue disorders				
Pain in extremity	3.3	0.7		
Myalgia	1.2	0.0		
General disorders and				
administration site				
conditions				
Injection site pruritus	2.0	0.0		
Edema peripheral	2.0	0.0		
Injection site erythema	1.2	0.0		
Nervous system disorders				
Paresthesia	1.6	1.5		
Hypoesthesia	1.6	0.7		
Neuropathy peripheral	1.6	1.5		
Gastrointestinal disorders				
Vomiting	2.0	0.7		
Psychiatric disorders				
Depression	1.6	0.7		
Insomnia	1.2	0.0		
Skin and subcutaneous tissue				
disorders				
Pruritus	1.2	0.7		
Urticaria	1.2	0.0		
Night sweats	1.2	0.0		
Vascular disorders				
Hypertension	1.6	1.5		
Hot flush	1.2	0.7		

¹T-T = tesamorelin for Week-0-26 and tesamorelin for Week 26-52

For patients who continued from Week 26-52, mean levels of fasting blood glucose, fasting insulin, and HbA_{1c} were not different between the T-T and T-P groups.

6.2 Immunogenicity

As with all therapeutic proteins and peptides, there is a potential for in vivo development of anti-EGRIFTATM antibodies. In the combined Phase 3 clinical trials anti-tesamorelin IgG antibodies were detected in 49.5% of patients treated with EGRIFTATM for 26 weeks and 47.4% of patients who received EGRIFTATM for 52 weeks. In the subset of patients with hypersensitivity reactions, anti-tesamorelin IgG antibodies were detected in 85.2%. Cross-reactivity to endogenous growth hormone-releasing hormone

²T-P = tesamorelin for Week-0-26 and placebo for Week 26-52

(GHRH) was observed in approximately 60% of patients who developed anti-tesamorelin antibodies. Patients with and without anti-tesamorelin IgG antibodies had similar mean reductions in visceral adipose tissue (VAT) and IGF-I response suggesting that the presence of antibodies did not alter the efficacy of EGRIFTATM. In a group of patients who had antibodies to tesamorelin after 26 weeks of treatment (56%) and were re-assessed 6 months later, after stopping EGRIFTATM treatment, 18% were still antibody positive.

Neutralizing antibodies to tesamorelin and hGHRH were detected in vitro at Week 52 in 10% and 5% of EGRIFTATM-treated patients, respectively. They did not appear to have an impact on efficacy, as evidenced by comparable changes in VAT and IGF-I level in patients with or without in vitro neutralizing antibodies.

The observed incidence of antibody positivity in an assay is highly dependent on several factors including assay sensitivity and specificity, methodology, sample handling, timing of sample collection, concomitant medication and underlying disease. For these reasons, comparison of the incidence of antibodies to EGRIFTATM with the incidence of antibodies to other products may be misleading.

7 DRUG INTERACTIONS

7.1 Cytochrome P450-Metabolized Drugs

Co-administration of EGRIFTATM with simvastatin, a sensitive CYP3A substrate, showed that EGRIFTATM had no significant impact on the pharmacokinetics profiles of simvastatin in healthy subjects. This result suggests that EGRIFTATM may not significantly affect CYP3A activity. Other isoezymes of CYP450 have not been evaluated with EGRIFTATM. Published data, however, indicate that GH may modulate cytochrome P450 (CYP450) mediated antipyrine clearance in man. These data suggest that GH may alter the clearance of compounds known to be metabolized by CYP450 liver enzymes (e.g., corticosteroids, sex steroids, anticonvulsants, cyclosporine). Because tesamorelin stimulates GH production, careful monitoring is advisable when EGRIFTATM is administered in combination with other drugs known to be metabolized by CYP450 liver enzymes [see Clinical Pharmacology (12.3)].

7.2 11β-Hydroxysteroid Dehydrogenase Type 1 (11βHSD-1)

GH is known to inhibit 11β-hydroxysteroid dehydrogenase type 1 (11βHSD-1), a microsomal enzyme required for conversion of cortisone to its active metabolite, cortisol, in hepatic and adipose tissue. Because tesamorelin stimulates GH production, patients receiving glucocorticoid replacement for previously diagnosed hypoadrenalism may require an increase in maintenance or stress doses following initiation of EGRIFTATM, particularly in patients treated with cortisone acetate and prednisone because conversion of these drugs to their biologically active metabolites is dependent on the activity of 11βHSD-1.

8 USE IN SPECIFIC POPULATIONS

8.1 Pregnancy

Pregnancy Category X [see Contraindications (4.4)].

EGRIFTATM is contraindicated in pregnant women. During pregnancy, visceral adipose tissue increases due to normal metabolic and hormonal changes. Modifying this physiologic change of pregnancy with EGRIFTATM offers no known benefit and could result in fetal harm. Tesamorelin acetate administration to rats during organogenesis and lactation resulted in hydrocephaly in offspring at a dose of approximately two and four times the clinical dose, respectively, based on measured drug exposure (AUC). If pregnancy occurs, discontinue EGRIFTATM therapy. If this drug is used during pregnancy, or if the patient becomes pregnant while taking this drug, the patient should be apprised of the potential hazard to the fetus.

Tesamorelin acetate administration to rats during organogenesis and lactation produced hydrocephaly in offspring at a dose of approximately two and four times the clinical dose, respectively, based on measured drug exposure (AUC). Actual animal dose was 1.2 mg/kg. During organogenesis, lower doses approximately 0.1 to 1 times the clinical dose caused delayed skull ossification in rats. Actual animal doses were 0.1 to 0.6 mg/kg. No adverse developmental effects occurred in rabbits using doses up to approximately 500 times the clinical dose.

8.2 Nursing Mothers

The Centers for Disease Control and Prevention recommend that HIV-infected mothers in the United States not human milk-feed their infants to avoid risking postnatal transmission of HIV-1 infection. Because of both the potential for HIV-1 infection transmission and serious adverse reactions in nursing infants, mothers receiving EGRIFTATM should be instructed not to human milk-feed.

It is not known whether EGRIFTATM is excreted in human milk. Tesamorelin acetate administration to rats during organogenesis and lactation resulted in hydrocephaly in offspring at a dose of approximately two and four times the clinical dose, respectively, based on measured drug exposure (AUC). Actual animal dose was 1.2 mg/kg.

8.3 Pediatric Use

Safety and effectiveness in pediatric patients have not been established. EGRIFTATM should not be used in children with open epiphyses, among whom excess GH and IGF-I may result in linear growth acceleration and excessive growth.

8.4 Geriatric Use

There is no information on the use of EGRIFTATM in patients greater than 65 years of age with HIV and lipodystrophy.

8.5 Renal and Hepatic Impairment

Safety, efficacy, and pharmacokinetics of EGRIFTATM in patients with renal or hepatic impairment have not been established.

10 OVERDOSAGE

No data are available on overdosage.

11 DESCRIPTION

EGRIFTATM contains tesamorelin (as the acetate salt), an analog of human growth hormone-releasing factor (GRF). The peptide precursor of tesamorelin acetate is produced synthetically and is comprised of the 44 amino acid sequence of human GRF. Tesamorelin acetate is made by attaching a hexenoyl moiety, a C6 chain with a double bond at position 3, to the tyrosine residue at the N-terminal part of the molecule. The molecular formula of tesamorelin acetate is $C_{221}H_{366}N_{72}O_{67}S \bullet x C_2H_4O_2$ ($x \approx 7$) and its molecular weight (free base) is 5135.9 Daltons. The structural formula of tesamorelin acetate is:

EGRIFTATM is a sterile, white to off-white, preservative-free lyophilized powder for subcutaneous injection. After reconstitution with the supplied diluent (Sterile Water for Injection, USP), a solution of EGRIFTATM is clear and colorless. Each single-use vial of EGRIFTATM contains 1 mg of tesamorelin as the free base (1.1 mg tesamorelin acetate, anhydrous) and the following inactive ingredient: 50 mg mannitol, USP.

12 CLINICAL PHARMACOLOGY

12.1 Mechanism of action

In vitro, tesamorelin binds and stimulates human GRF receptors with similar potency as the endogenous GRF. [See Clinical Pharmacology (12.2)].

Growth Hormone-Releasing Factor (GRF), also known as growth hormone-releasing hormone (GHRH), is a hypothalamic peptide that acts on the pituitary somatotroph cells to stimulate the synthesis and pulsatile release of endogenous growth hormone (GH), which is both anabolic and lipolytic. GH exerts its effects by interacting with specific receptors on a variety of target cells, including chondrocytes, osteoblasts, myocytes, hepatocytes, and adipocytes, resulting in a host of pharmacodynamic effects. Some, but not all these effects, are primarily mediated by IGF-I produced in the liver and in peripheral tissues.

12.2 Pharmacodynamics

Effects on IGF-I and IGFBP-3 levels

Tesamorelin stimulates growth hormone secretion, and subsequently increases IGF-I and IGFBP-3 levels. [See Clinical Studies (14)].

Other Pituitary Hormones

No clinically significant changes in the levels of other pituitary hormones, including thyroid-stimulating hormone (TSH), luteinizing hormone (LH), adrenocorticotropic hormone (ACTH) and prolactin, were observed in subjects receiving EGRIFTATM in Phase 3 clinical trials.

12.3 Pharmacokinetics

Absorption

The absolute bioavailability of EGRIFTATM after subcutaneous administration of a 2 mg dose was determined to be less than 4% in healthy adult subjects. Single and multiple dose pharmacokinetics of EGRIFTATM have been characterized in healthy subjects and HIV-infected patients without lipodystrophy following 2 mg subcutaneous administration.

The mean values [coefficient of variation (CV)] of the extent of absorption (AUC) for tesamorelin were 634.6 (72.4) and 852.8 (91.9) pg.h/mL in healthy subjects and HIV-infected patients, respectively, after a single subcutaneous administration of a 2 mg EGRIFTATM dose. The mean (CV) peak tesamorelin concentration (C_{max}) values were 2874.6 (43.9) pg/mL in healthy subjects and 2822.3 (48.9) pg/mL in HIV-infected patients. The median peak plasma tesamorelin concentration (T_{max}) was 0.15 h in both populations.

Distribution

The mean volume of distribution (±SD) of tesamorelin following a single subcutaneous administration was 9.4±3.1 L/kg in healthy subjects and 10.5±6.1 L/kg in HIV-infected patients.

<u>Metabolism</u>

No formal metabolism studies have been performed in humans.

Elimination

Mean elimination half-life ($T_{1/2}$) of tesamorelin was 26 and 38 minutes in healthy subjects and HIV-infected patients, respectively, after subcutaneous administration for 14 consecutive days.

Drug Interactions

Simvastatin

The effect of multiple dose administration of EGRIFTATM (2 mg) on the pharmacokinetics of simvastatin and simvastatin acid was evaluated in healthy subjects. Co-administration of EGRIFTATM and simvastatin (a sensitive CYP3A substrate) resulted in 8% decrease in extent of absorption (AUC_{inf}) and 5% increase in rate of absorption (C_{max}) of simvastatin. For simvastatin acid there was a 15% decrease in AUC_{inf} and 1% decrease in C_{max} [see Drug Interactions (7.1)].

Ritonavir

The effect of multiple dose administration of EGRIFTATM (2 mg) on the pharmacokinetics of ritonavir was evaluated in healthy subjects. Co-administration of EGRIFTATM with ritonavir resulted in 9% decrease in AUC_{inf} and 11% decrease in C_{max} of ritonavir [see Drug Interactions].

Specific Populations

Pharmacokinetics of tesamorelin in patients with renal or, hepatic impairment, in pediatric patients, or in elderly patients has not been established.

13 NONCLINICAL TOXICOLOGY

13.1 Carcinogenesis, Mutagenesis, Impairment of Fertility

Life-time carcinogenicity studies in rodents have not been conducted with tesamorelin acetate. No potential mutagenicity of tesamorelin acetate was revealed in a battery of tests including induction of gene mutations in bacteria (the Ames test), gene mutations in mammalian cells grown in vitro (hamster CHOK1 cells), and chromosomal damage in intact animals (bone marrow cells in mice). There was no effect on fertility in male or female rats following administration of tesamorelin acetate at doses up to 0.6 mg/kg (approximately equal to clinical exposure) for 28 days in males or 14 days in females. In the 26-week toxicity study in rats, females given approximately 16 and 25 times the clinical dose were more likely to be in diestrus.

14 CLINICAL STUDIES

Two multicenter, randomized, double-blind, placebo-controlled studies were conducted in HIV-infected patients with lipodystrophy and excess abdominal fat (abdominal lipohypertrophy). Both studies (Study 1 and 2) consisted of a 26-week Main Phase and a 26-week Extension Phase. Main inclusion criteria were age 18-65 years, a waist circumference \geq 95 cm (37.4 inches) and a waist-to-hip ratio \geq 0.94 for men and \geq 94 cm (37.0 inches) and \geq 0.88 for women, respectively, and fasting blood glucose (FBG) <150 mg/dL (8.33 mmol/L). Main exclusion criteria included BMI \leq 20 kg/m², type 1 diabetes, type 2 diabetes, if previously treated with insulin or with oral hypoglycemic or insulin-sensitizing agents, history of malignancy, and hypopituitarism. Patients were on a stable anti-retroviral regimen for at least 8 weeks prior to randomization. Patients meeting the inclusion/exclusion criteria were randomized in a 2:1 ratio to

receive 2 mg EGRIFTATM or placebo subcutaneously daily for 26 weeks. The primary efficacy assessment for each of these studies was the percent change from baseline to Week 26 (Main Phase) in visceral adipose tissue (VAT), as assessed by computed tomography (CT) scan at L4-L5 vertebral level. Secondary endpoints included changes from baseline in patient-reported outcomes related to body image, triglycerides, ratio of total cholesterol to HDL cholesterol, IGF-I levels, and safety parameters. Other endpoints included changes from baseline in waist circumference, abdominal subcutaneous tissue (SAT), trunk fat, and lean body mass. In both studies, EGRIFTATM-treated patients completing the 26-week treatment period were re-randomized to blinded therapy with either daily placebo or 2 mg EGRIFTATM for an additional 26-week treatment period (Extension Phase) in order to assess maintenance of VAT reduction and to gather long-term safety data. For inclusion in the Extension Phase studies, subjects must have completed the Main Phase with FBG ≤ 150 mg/dL.

Main Phase (Baseline to Week 26):

Study 1

This study randomized 412 HIV-infected patients with lipodystrophy and excess abdominal fat to receive either EGRIFTATM (N=273) or placebo (N=137). At baseline for the two groups combined, mean age was 48 years; 86% were male; 75% were white, 14% were Black/African American, and 8% were Hispanic; mean weight was 90 kg; mean BMI was 29 kg/m²; mean waist circumference was 104 cm; mean hip circumference was 100 cm; mean VAT was 176 cm²; mean CD4 cell count was 606 cells/mm³; 69% had undetectable viral load (<50 copies/mL); and 33.7% randomized to EGRIFTATM and 36.6% randomized to placebo had impaired glucose tolerance, while 5.6% randomized to EGRIFTATM and 6.7% randomized to placebo had diet-controlled diabetes mellitus. The twenty-six week completion rate in Study 1 was 80%.

Study 2

This study randomized 404 HIV-infected patients with lipodystrophy and excess abdominal fat to receive either EGRIFTATM (N=270) or placebo (N=126). At baseline for the two groups combined, mean age was 48 years; 84% were male; 77% were white, 12% were Black/African American, and 9% were Hispanic; mean weight was 88 kg; mean BMI was 29 kg/m²; mean waist circumference was 105 cm; mean hip circumference was 100 cm; mean VAT was 189 cm²; mean CD4 cell count was 592 cells/mm³; 83% had undetectable viral load (<50 copies/mL); and 44.1 % randomized to EGRIFTATM and 39.7% randomized to placebo had impaired glucose tolerance, while 9.3% randomized to EGRIFTATM and 9.5 % randomized to placebo had diet-controlled diabetes mellitus. The twenty-six week completion rate in Study 2 was 74%.

Results for the Main Phases of Studies 1 and 2 are presented in Tables 3 and 4.

Table 3: Changes from Baseline to Week 26 in Visceral Adipose Tissue (cm²) by Treatment Group (Intent-To-Treat Population with Last Observation Carried Forward)

MAIN PHASE (Baseline-Week 26)					
	Stud	ly 1	Study 2		
	EGRIFTA TM Placebo		$EGRIFTA^{TM}$	Placebo	
	(N=273)	(N=137)	(N=270)	(N=126)	
Baseline (cm ²)	178 (77)	171 (77)	186 (87)	195 (95)	
Change (cm ²)	-27	4	-21	-0	
Mean treatment difference (95%	-31 (-39,-24)		-21 (-29,-12)		
CI)					
Mean Change (%) ¹	-18	2	-14	-2	
Mean Treatment difference (95% CI) ¹	-20 (-24, -15)		-12 (-16, -7)		

Baseline data are expressed as mean (SD); Change refers to least-squares means (LSM); CI: confidence interval

Table 4: Changes from Baseline to Week 26 in IGF-I, IGFBP-3, Weight, and Waist Circumference by Treatment Group (Intent-To-Treat Population with Last Observation Carried Forward)

MAIN PHASE (Baseline-Week 26)					
		Stu	dy 1	Study 2	
		EGRIFTA™	Placebo	EGRIFTA™	Placebo
		(N=273)	(N=137)	(N=270)	(N=126)
	Baseline	161 (59)	168 (75)	146 (66)	149 (59)
IGF-I	Change	107	-15	108	3
(ng/mL)	Mean treatment difference (95% CI)	122 (101, 141)		105 (85, 126)	
	Baseline	3 (1)	3 (1)	3 (1)	3 (1)
IGFBP-3	Change	0.4	-0.2	0.8	-0.0
(mg/L)	Mean treatment difference (95% CI)	0.6 (0.5, 0.8)		0.8 (0.5, 1.0)	
	Baseline	90 (14)	90 (14)	89 (14)	87 (16)
Weight (kg)	Change	-0.4	0.0	0.5	0.3
weight (kg)	Mean treatment difference (95% CI)	-0.4 (-1.3, 0.5)		0.2 (-0.	.7, 1.3)
***	Baseline	104 (10)	105 (9)	105 (9)	105 (9)
Waist Circumference	Change	-3 (5)	-1 (4)	-2 (5)	-1 (5)
(cm)	Mean treatment difference (95% CI)	-2 (-2.8, -0.9)		-1 (-2.5, -0.3)	

Baseline data are expressed as mean (SD); Change refers to least-squares means (LSM); CI: confidence interval.

A subgroup analysis by gender showed that there were no statistical differences in the percent change from baseline in visceral adipose tissue (VAT) and IGF-I responses, respectively, between males and females.

¹ Results derived from the statistical model: Ln(VAT Week 26/VAT Baseline) = Ln(VAT Baseline) + treatment group

At Week 26, treatment with EGRIFTATM resulted in a reduction from baseline in mean trunk fat of 1.0 kg in Study 1 and 0.8 kg in Study 2, respectively (compared with an increase of 0.4 kg in Study 1 and of 0.2 kg in Study 2, respectively, in patients receiving placebo). Treatment with EGRIFTATM resulted in an increase from baseline in mean lean body mass of 1.3 kg in Study 1 and of 1.2 kg in Study 2, respectively (compared with a decrease of 0.2 kg in Study 1 and of 0.03 kg in Study 2, respectively, in patients receiving placebo).

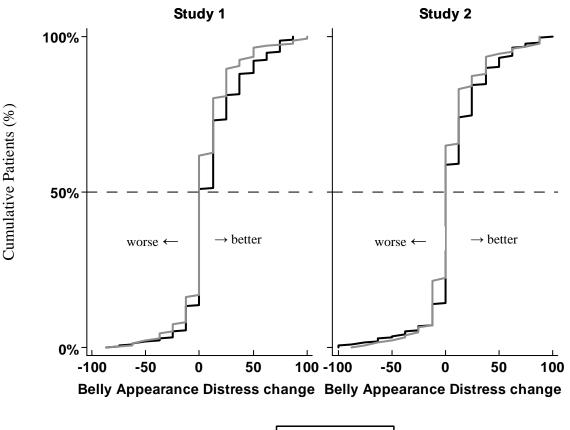
On average, there were no adverse effects of EGRIFTATM on lipids or subcutaneous adipose tissue (SAT). EGRIFTATM did not adversely alter antiretroviral effectiveness, such as mean circulating levels of CD4 counts or HIV-1 RNA (viral load).

Patient Reported Outcomes

Patients rated the degree of distress associated with their belly appearance on a 9-point rating scale that was then transformed to a score from 0 (extremely upsetting and distressing) to 100 (extremely encouraging). A score of 50 indicated neutral (no feeling either way). A positive change from baseline score indicated improvement, i.e., less distress.

The cumulative distribution of response (change from baseline to 26 weeks) is shown in Figure 1 for both treatment groups. A curve shifted to the right on this scale indicates a greater percentage of patients reporting improvement.

Figure 1. Cumulative Distribution of Response for Belly Appearance Distress



Extension Phase (Weeks 26-52):

In the double-blind Extension Phase, patients on EGRIFTATM completing the 26-week Main Phase were re-randomized to receive 2 mg EGRIFTATM or placebo.

Study 1

This study re-randomized 207 HIV-infected patients with lipodystrophy who completed EGRIFTATM treatment in the Main Phase to receive either EGRIFTATM (N=154) or placebo (N=50) for an additional 26-week duration (3:1 randomization ratio). At baseline (Week 26) for the two groups combined, mean age was 48 years; 88% were male; 78% were white, 12% were Black/African American, and 8% were Hispanic; mean weight was 90 kg; mean BMI was 29 kg/m²; mean waist circumference was 102 cm; mean hip circumference was 100 cm; mean VAT was 145 cm²; mean CD4 cell count was 639 cells/mm³; 68% had undetectable viral load (<50 copies/mL); and and for those EGRIFTATM-treated patients completing the 26-week treatment period that were re-randomized to EGRIFTATM (T-T group) or re-randomized to placebo, 36.6 % and 32.0 %, respectively, had impaired glucose tolerance, while 2.0 % re-randomized to EGRIFTATM and 6.0 % re-randomized to placebo had diet-controlled diabetes mellitus. The completion rate for patients randomized into the extension phase of Study 1 was 83%.

Study 2

This study re-randomized 177 HIV-infected patients with lipodystrophy who completed EGRIFTATM treatment in the Main Phase to receive either EGRIFTATM (N=92) or placebo (N=85) for an additional 26-week duration (1:1 randomization ratio). At baseline (Week 26) for the two groups combined, mean age was 48 years; 90% were male; 84% were white, 9% were Black/African American, and 7% were Hispanic; mean weight was 89 kg; mean BMI was 28 kg/m²; mean waist circumference was 105 cm; mean hip circumference was 100 cm;; mean VAT was 172 cm²; mean CD4 cell count was 579 cells/mm³; 82% had undetectable viral load (<50 copies/mL); and for those EGRIFTATM-treated patients completing the 26-week treatment period that were re-randomized to EGRIFTATM (T-T group) or re-randomized to placebo, 48.9 % and 50.6 %, respectively, had impaired glucose tolerance, while 4.3 % re-randomized to EGRIFTATM and 12.9 % re-randomized to placebo had diet-controlled diabetes mellitus. The completion rate for patients randomized into the extension phase of Study 2 was 81%.

Results for the Extension Phases of Studies 1 and 2 are presented in Tables 5 and 6.

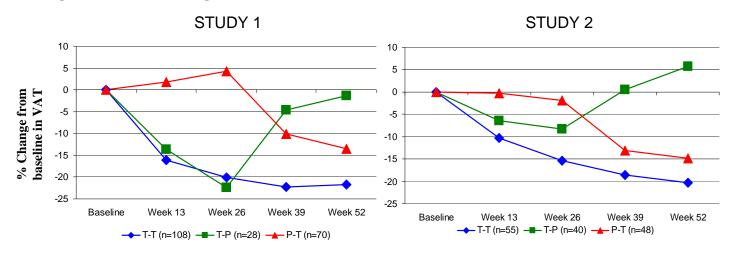
Table 5: Changes from Week 26 Baseline to Week 52 in Visceral Adipose Tissue (cm²) by Treatment Group (Intent-To-Treat Population with Last Observation Carried Forward)

EXTENSION PHASE (Week 26-52)					
	S	tudy 1	Study 2		
	$T-T^1$ $T-P^2$		$T-T^1$	T-P ²	
	(Week 26-52)	(Week 26-52)	(Week 26-52)	(Week 26-52)	
	(N=154)	(N=50)	(N=92)	(N=85)	
Week 26 (cm ²)	145 (72)	144 (72)	166 (89)	177 (88)	
Change (cm ²)	3	25	-11	24	
Mean treatment difference (95% CI)	-22 (-34, -10)		-35 (-48, -22)		
Mean Change (%) ¹	0	22	-5	16	
Mean treatment difference (95% CI) ³	-17 (-24, -10)		-18 (-24, -11)		

Week 26 baseline data are expressed as mean (SD). Change refers to least-squares means (LSM); CI: confidence interval.

Figure 2 shows the percent change in VAT from baseline (Week 0) over time until 52 weeks in completer patients.

Figure 2 Percent Change from Baseline in VAT over Time



Data in Figure 2 are expressed as mean values. T-T (tesamorelin to tesamorelin) refers to the group of patients who received tesamorelin for Weeks 0-26 and were re-randomized to tesamorelin for Weeks 26-52. T-P (tesamorelin to placebo) refers to the group of patients who received tesamorelin for Weeks 0-26 and were re-randomized to placebo for Weeks 26-52. P-T (placebo to tesamorelin) refers to the group of

¹T-T = tesamorelin for Weeks 0-26 and tesamorelin for Weeks 26-52

²T-P = tesamorelin for Weeks 0-26 and placebo for Weeks 26-52

³Results derived from the statistical model: Ln(VAT Week 52/Week 26) = Ln(Week 26 VAT) + treatment group

patients who received placebo for Weeks 0-26 and were switched to tesamorelin (treated open label) for Weeks 26-52.

Table 6: Changes from Week 26 Baseline to Week 52 in IGF-I, IGFBP-3, Weight, and Waist Circumference by Treatment Group (Intent-To-Treat Population with Last Observation Carried Forward)

EXTENSION PHASE (Weeks 26-52)						
		Study 1		Study 2		
		T-T ¹ (Week 26-52) (N=154)	T-P ² (Week 26-52) (N=50)	T-T ¹ (Week 26-52) (N=92)	T-P ² (Week 26-52) (N=85)	
	Week 26	291 (124)	281 (105)	280 (134)	269 (110)	
IGF-I	Change	-59	-137	-25	-135	
(ng/mL)	Mean treatment difference (95% CI)	78 (50, 106)		110 (87, 134)		
	Week 26	3 (1)	3 (1)	3 (1)	3 (1)	
IGFBP-3	Change	-0.2	-0.5	-0.3	-0.9	
(mg/L)	Mean treatment difference (95% CI)	0.3 (-0.0, 0.6)		0.3 (-0.0, 0.6)		
	Week 26	89 (14)	92 (17)	89 (13)	90 (14)	
Weight (kg)	Change	0.2	0.6	-0.5	0.1	
weight (kg)	Mean treatment difference (95% CI)	-0.4 (-2, 1)		-0.4 (-2, 1)		-2, 1)
Waist	Week 26	101(10)	102 (12)	101 (9)	103 (11)	
Circumference	Change	-0.2	2.4	-1.1	0.2	
(cm)	Mean treatment difference (95% CI)	-2.6 (-4, -1)		-2.6 (-4, -1) -1.3 (-2, 0)		-2, 0)

Week 26 baseline data are expressed as mean (SD); Change refers to least-square means (LSM); CI: confidence interval.

Patients treated with EGRIFTATM for 52 weeks (T-T group) showed no change between Weeks 26 and 52 in mean trunk fat (increase of 0.1 kg in Study 1 and decrease of 0.5 kg in Study 2, respectively, compared with an increase of 1.4 kg in patients in the T-P group in Study 1 and an increase of 1.09 kg in Study 2, respectively) nor was there a change from Week 26 baseline in mean lean body mass (decrease of 0.1 kg in Study 1 and increase of 0.1 kg in Study 2, respectively, compared with a decrease of 1.8 kg in patients in the T-P group in Study 1 and a decrease of 1.7 kg in Study 2, respectively).

19

¹T-T = tesamorelin for Week-0-26 and tesamorelin for Week 26-52

 $^{{}^{2}\}text{T-P}$ = tesamorelin for Week-0-26 and placebo for Week 26-52

There was no adverse effect of EGRIFTATM on lipids or subcutaneous adipose tissue (SAT). EGRIFTATM did not adversely alter antiretroviral effectiveness, such as mean circulating levels of CD4 counts or HIV-1 RNA (viral load).

16 HOW SUPPLIED/STORAGE AND HANDLING

EGRIFTATM (tesamorelin for injection) is supplied as a sterile, white to off-white lyophilized powder. Each single-use vial of EGRIFTATM contains 1 mg of tesamorelin as the free base (1.1 mg tesamorelin acetate, anhydrous) and the following inactive ingredient: 50 mg mannitol, USP.

EGRIFTATM is available in a package comprised of two boxes. One box contains 60 vials of EGRIFTATM and a second box contains 30 single-use 10 mL vials of reconstitution diluent (Sterile Water for Injection, USP), disposable syringes, and needles sufficient for a 30 day supply.

After reconstitution with Sterile Water for Injection, the reconstituted solution concentration is 1 mg/mL and should be injected immediately.

EGRIFTATM vials should be protected from light and be kept in the original box until time of use. Non-reconstituted EGRIFTATM must be stored at refrigerated temperature, between 2°C and 8°C (36°F and 46°F). The reconstitution diluent (Sterile Water for Injection, USP), syringes and needles should be stored at controlled room temperature of 20°C to 25°C (68°F to 77°F).

Syringes and needles are for single-use by a single patient and should never be shared between patients.

NDC 44087-2010-3

17 PATIENT COUNSELING INFORMATION

- Fluid retention (5.3) Advise patients that treatment with EGRIFTA™ may cause symptoms consistent with fluid retention, including edema, arthralgia, and carpal tunnel syndrome. These reactions are either transient or resolve with discontinuation of treatment.
- Hypersensitivity Reactions (5.5) Advise patients that hypersensitivity reactions (e.g., rash, urticaria) may occur during treatment with EGRIFTATM. Advise patients to seek prompt medical attention and to immediately discontinue treatment with EGRIFTATM.
- Injection Site Reactions (5.6) Advise patients of possible injection site reactions, including injection site erythema, pruritus, pain, irritation, and bruising. To reduce the incidence of injection site reactions, advise patients to rotate the site of injection.
- Counsel patients that they should never share an EGRIFTATM syringe with another person, even
 if the needle is changed. Sharing of syringes or needles between patients may pose a risk of
 transmission of infection.

Pregnancy

Advise women to discontinue EGRIFTATM if pregnancy occurs, as the drug offers no known benefit to pregnant women and could result in fetal harm [see Contraindications (4.4) and Use in Specific Populations (8.1)].

Nursing Mothers

Because of both the potential for HIV-1 infection transmission and serious adverse reactions in nursing infants, mothers receiving EGRIFTATM should be instructed not to human milk-feed [see Use in Specific Populations (8.2)].

Reference ID: 2863003 21

Patient Information

EGRIFTA[™] (eh-GRIF-tuh)

(tesamorelin for injection) for subcutaneous use

Read the Patient Information that comes with EGRIFTA™ before you start to take it and each time you get a refill. There may be new information. This leaflet does not take the place of talking to your healthcare provider about your medical condition or your treatment.

What Is EGRIFTA™?

- EGRIFTA™ is an injectable prescription medicine to reduce the excess in abdominal fat in HIV-infected patients with lipodystrophy. EGRIFTA™ contains a growth hormone-releasing factor (GRF).
- the impact and safety of EGRIFTA™ on cardiovascular health has not been studied.
- EGRIFTA™ is not indicated for weight loss management.
- it is not known whether taking EGRIFTA™ helps improve compliance with anti-retroviral medications.
- it is not known if EGRIFTA™ is safe and effective in children. EGRIFTA™ is not recommended to be used in children.

Who should not use EGRIFTA™?

Do not use EGRIFTA™ if you:

- have pituitary gland tumor, pituitary gland surgery or other problems related to your pituitary gland.
- have or had a history of active cancer (either newly diagnosed or recurrent).
- are allergic to tesamorelin or any of the ingredients in EGRIFTA™. See the end of this leaflet for a complete list of ingredients in EGRIFTA™.
- are pregnant or become pregnant. If you become pregnant, stop using EGRIFTA™ and talk with your healthcare provider. See "What should I tell my healthcare provider before using EGRIFTA™?"

What should I tell my healthcare provider before using EGRIFTA™?

Before using EGRIFTA™, tell your healthcare provider if you:

- have or have had cancer
- have diabetes
- are breastfeeding or plan to breastfeed. It is not known if EGRIFTA™
 passes into your breast milk. The Centers for Disease Control and
 Prevention (CDC) recommends that HIV-infected mothers not breastfeed
 to avoid the risk of passing HIV infection to your baby. Talk with your
 healthcare provider about the best way to feed your baby if you are
 taking EGRIFTA™.

- have kidney or liver problems
- have any other medical condition.

Tell your healthcare provider about all the medicines you take, including prescription and non-prescription medicines, vitamins, and herbal supplements. EGRIFTA™ may affect the way other medicines work, and other medicines may affect how EGRIFTA™ works.

Know the medicines you take. Keep a list with you to show your healthcare provider and pharmacist when you get a new medicine.

How should I use EGRIFTA™?

- Read the detailed "Instructions for Use" that comes with EGRIFTA™ before you start using EGRIFTA™. Your healthcare provider will show you how to inject EGRIFTA™.
- Use EGRIFTA™ exactly as prescribed by your healthcare provider.
- Inject EGRIFTA™ under the skin (subcutaneously) of your stomach area (abdomen).
- Change (rotate) the injection site on your stomach area (abdomen) with each dose. Do not inject EGRIFTA™ into scar tissue, bruises or your navel.
- **Do not** share needles or syringes with other people. Sharing of needles can result in the transmission of infectious diseases, such as HIV.

What are the possible side effects of EGRIFTA™?

EGRIFTA™ may cause serious side effects including:

Serious allergic reaction. Some people taking EGRIFTA™ may have an allergic reaction.

Stop using EGRIFTA[™] and get emergency help right away if you have any of the following symptoms:

- a rash over your body
- hives
- swelling of your face or throat
- shortness of breath or trouble breathing
- fast heartbeat
- feeling of faintness or fainting
- Swelling (fluid retention). EGRIFTA™ can cause swelling in some parts of your body. Call your healthcare provider if you have an increase in joint pain, or pain or numbness in your hands or wrist (carpal tunnel syndrome).
- Increase in glucose (blood sugar) intolerance and diabetes. Your healthcare provider will measure your blood sugar periodically.

- Injection site reactions. Change (rotate) your injection site to help lower your risk for injection site reactions. Call your healthcare provider for medical advice if you have the following symptoms around the area of the injection site:
 - redness
 - itching
 - pain
 - irritation

- bleeding
- rash
- swelling
- The most common side effects of EGRIFTA™ include:
- joint pain
- pain in legs and arms
- swelling in your legs
- muscle soreness

- nausea
- vomiting
- rash
- itching
- tingling, numbness and pricking

Tell your healthcare provider if you have any side effect that bothers you or that does not go away.

These are not all the possible side effects of EGRIFTA™. For more information, ask your healthcare provider or pharmacist.

Call your doctor for medical advice about side effects. To report side effects, contact EMD Serono toll-free at 1-800-283-8088 ext. 5563. You may report side effects to FDA at 1-800-FDA-1088.

How do I store EGRIFTA™?

- EGRIFTA™ has two boxes
 - o Store the Medication Box of EGRIFTA[™] vials in the refrigerator between 2°C and 8°C (36°F and 46°F).
 - Store the box of Sterile Water for Injection, syringes and needles at room temperature between 20°C to 25°C (68°F to 77°F).
- Keep EGRIFTA[™] vials in Medication Box away from light.
- Do not freeze.
- Do not use EGRIFTA™ after the expiration date printed on the carton and vial labels.
- After mixing, use EGRIFTA™ right away and throw away any unused EGRIFTA™. Do not store mixed EGRIFTA™. Also, throw away the used vial of Sterile Water for Injection.

Keep EGRIFTA[™] and all medicines out of the reach of children.

General information about the safe and effective use of EGRIFTA™

Medicines are sometimes prescribed for purposes other than those listed in a Patient Information leaflet. Do not use EGRIFTA^{7M} for a condition for which it was not prescribed. Do not give EGRIFTA^{7M} to other people, even if they have the same symptoms you have. It may harm them.

Do not share your EGRIFTA[™] syringe with another person, even if the needle is changed. Do not share your EGRIFTA[™] needles with another person.

This Patient Information leaflet summarizes the most important information about EGRIFTA™. If you would like more information, talk with your healthcare provider. You can ask your healthcare provider or pharmacist for information about EGRIFTA™ that is written for healthcare professionals.

For more information about EGRIFTA™, go to <u>www.EGRIFTA.com</u> or contact AXIS Center toll-free at 1-877-714-2947.

What are the ingredients in EGRIFTA™?

Active ingredient: tesamorelin

Inactive ingredients: mannitol and Sterile Water for Injection



EGRIFTA[™] is a trademark of Theratechnologies Inc.

Distributed by: EMD Serono, Inc., Rockland, MA 02370, USA

Date: 2010-09-27

Patient Instructions for Use

EGRIFTA[™] (eh-GRIF-tuh)

(tesamorelin for injection)

202320 EN-2562

Be sure that you read, understand, and follow these Patient Instructions for Use before using $EGRIFTA^{TM}$. Your healthcare provider should show you how to mix and inject $EGRIFTA^{TM}$ before you inject it for the first time. Ask your healthcare provider if you have any questions.

Keep this leaflet in case you need to look at it again later.

Important information for use of EGRIFTA™

- After mixing EGRIFTA[™] with Sterile Water for Injection, it should look clear and colorless, with no particles in it. Do not use EGRIFTA[™] if it looks cloudy, discolored, or if you see particles in it. Talk to your healthcare provider if you have any questions.
- Do not use EGRIFTA[™] after the date on the Medication Box and EGRIFTA[™] vial.
- Do not use a syringe or needle more than 1 time.
- Do not share your EGRIFTA[™] needles with another person. Sharing of needles can result in the transmission of infectious diseases, such as HIV. Do not share your EGRIFTA[™] syringe with another person, even if the needle is changed.
- If you are missing any supplies from your Medication Box or Injection Box, or if anything looks damaged call your pharmacist or contact AXIS Center toll-free at 1-877-714-2947 right away.

Preparing for your EGRIFTA[™] injection

- Find a well-lit, clean, and flat surface, such as a table.
- Gather your supplies:
 - Medication Box that contains 60 EGRIFTA[™] powder vials
 - Injection Box that contains the following:
 - a) 30 10-mL bottles of Sterile Water for Injection, used for mixing
 - b) 30 sterile 3-mL syringes with sterile needle already attached (BD 3 mL Syringe)
 - c) 30 individual 1½" 18-gauge sterile needles, used for mixing (BD Blunt Fill Needle)
 - d) 30 individual ½" 27-gauge injection needles (BD Eclipse[™] Injection Needle)
 - Alcohol pads
 - Sterile gauze
 - A "sharps container" or a puncture resistant container for throwing away needles after you are done with them. The container should be made from hard plastic or metal. Make sure it has a lid. You can also put used syringes or empty vials of medicine in the container.

Material Included in Injection Box and Medication Box:

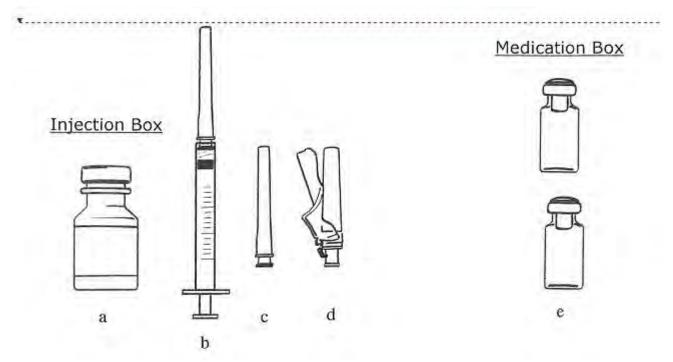


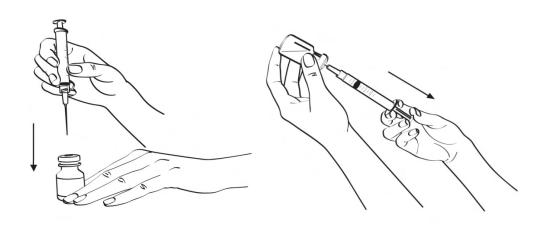
Figure A

You should have the materials as illustrated and lettered in the figure A above:

- a) Sterile Water for Injection bottle
- b) Syringe with needle already attached (BD 3 mL Syringe)
- c) 1½" 18-gauge needle for mixing (BD Blunt Fill Needle)
- d) ½" injection needle (BD EclipseTM Injection Needle)
- e) *EGRIFTA*™ powder medication vials (two)
- Take out the following from your Injection Box:
 - o A Sterile Water for Injection bottle (Figure A, a)
 - o A syringe with needle already attached (Figure A, b)
 - o A 1½" 18-gauge needle (Figure A, c)
 - o A ½" 27-gauge injection needle (Figure A, d)
- Take two EGRIFTA[™] vials (Figure A, e) from the Medication Box. Put the box with the remaining vials back in the refrigerator right away.
- Prepare to use your supplies:
 - Wash your hands with soap and water. Dry your hands with a clean towel.
 - o Take off the plastic caps from the vials of EGRIFTA[™] and Sterile Water.
 - o Clean the rubber stopper on top of the vial(s) with an alcohol swab.

How to mix EGRIFTA™

<u>Step 1</u>: Pick up the syringe with needle attached (Figure A, b), remove the protective cap and insert the needle through the rubber stopper of the bottle of Sterile Water (Figure A, a; see Figure B for illustration). Turn both upside down, and pull back the plunger until the liquid reaches the 2.2 mL mark on the syringe. (See Figure C)



<u>Figure B</u> <u>Figure C</u>

<u>Step 2</u>: Take the syringe with needle attached out of the Sterile Water bottle and insert the needle into the EGRIFTATM vial. Push the plunger in slowly on a slight angle so water goes down the inside wall of the EGRIFTATM vial instead of directly onto the powder to avoid foaming. (See Figure D)

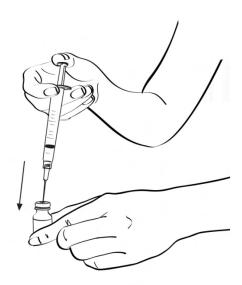


Figure D

<u>Step 3</u>: While keeping the syringe with needle attached in the vial and the vial upright, roll the vial gently in your hands for 30 seconds, until the Sterile Water and EGRIFTATM powder are mixed well. Do **not** shake the vial. (See Figure E)

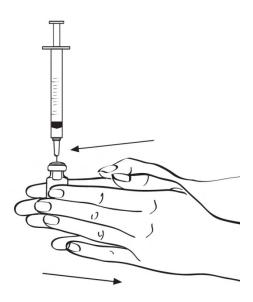


Figure E

<u>Step 4</u>: Still keeping the syringe with needle attached in the vial, turn both until the syringe is straight up. Pull down on the syringe until you see just the tip of the needle going through the rubber stopper, then pull back on the plunger until all the liquid inside the vial goes into the syringe. The level of medicine in the syringe should be around the 2.2 mL syringe mark. (See Figure F)

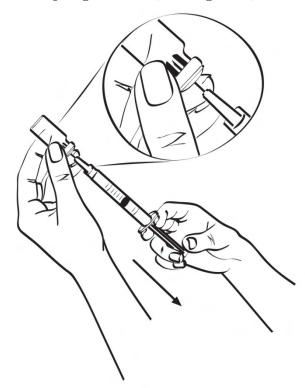


Figure F

Step 5: Take the needle out of the vial. (See Figure G)

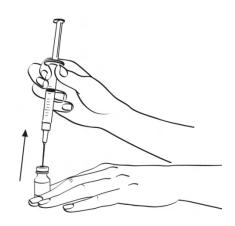


Figure G

<u>Step 6</u>: Place the needle cap on its side against a clean flat surface. Without touching the needle, hold the syringe and slide the needle carefully into the protective cap (See Figure H). Push the cap all the way or until it snaps shut (See Figure I). Do not touch the cap until it covers the needle completely.

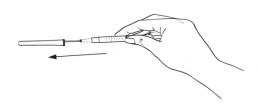


Figure H

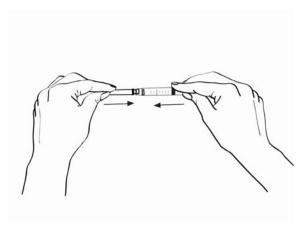


Figure I

<u>Step 7</u>: With the cap on the needle, remove the needle by holding the syringe firmly and twisting the cap counterclockwise (to the left). (See Figure J)

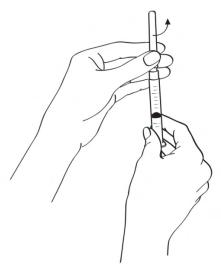


Figure J

Step 8: Place the $1\frac{1}{2}$ " 18-gauge mixing needle (Figure A, c), with its protective cap in place, onto the syringe. Twist the cap clockwise (to the right) until it is tight. (See Figure K)

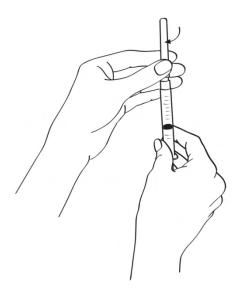


Figure K

<u>Step 9</u>: Remove the protective cap and insert the needle into the second $EGRIFTA^{TM}$ vial (Figure A, e). Push the plunger in slowly on a slight angle so that water goes down the inside wall of the EGRIFTA vial instead of directly into the powder to avoid foaming (see Figure L).

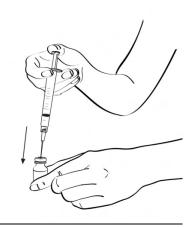


Figure L

<u>Step 10</u>: Keeping the syringe in the vial and the vial upright, roll the vial gently in your hands for 30 seconds, until the water and powder are mixed well. (Do **not** shake the vial.) The solution should look clear and colorless, with no particles in it. (See Figure M)

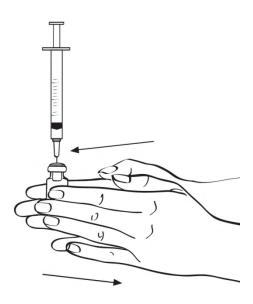


Figure M

<u>Step 11</u>: Still keeping the syringe in the vial, turn both until the syringe is facing upright. Carefully pull down on the syringe until you see just the tip of the needle going through the rubber stopper, then pull back on the plunger until all the liquid inside the vial goes into the syringe. The level of medicine in the syringe should be around the 2.2 mL syringe mark. (See Figure N)

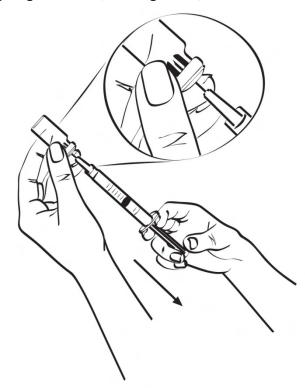


Figure N

 $\underline{\text{Step 12}}\text{: Carefully take the needle out of the vial. (See Figure 0)}$

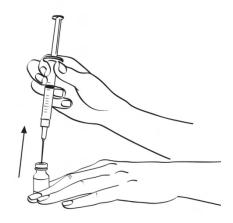
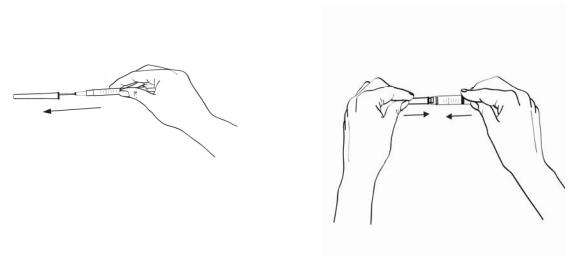


Figure O

<u>Step 13</u>: Place the needle cap on its side against a clean flat surface. Without touching the needle, hold the syringe and slide the needle carefully into the protective cap (See Figure P). Push the cap all the way until it snaps shut (See Figure Q). (Do not touch the cap until it covers the needle completely.)



<u>Figure P</u> Figure Q

With the needle cap on the needle, remove the mixing needle by holding the syringe firmly and twisting the cap counterclockwise. (See Figure R)

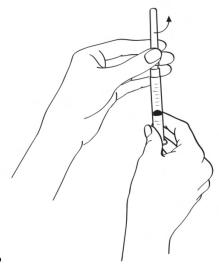


Figure R

<u>Step 14</u>: Place the safety injection needle (Figure A, d), with its protective cap in place, onto the syringe. Hold the syringe firmly and twist the cap clockwise (to the right) until it closes securely. (See Figure S)

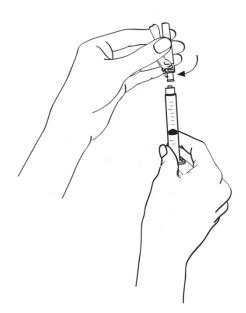


Figure S

Where do I inject EGRIFTA™?

You should inject EGRIFTA[™] into the skin on your stomach (abdomen). (See Figure T)

- Pick an injection site that is below your belly button to the left or right.
- Stay away from any area with scar tissue, bruises, reddening, infection, or irritation.
- Avoid areas with any hard bumps from previous injections.

• Change your injection site from one day to the next. This may help prevent bruising or irritation. You may want to keep a note of the date and location of each daily injection to help you remember.

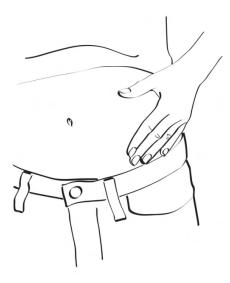


Figure T

How to inject EGRIFTA™

• Pick up the syringe and pull the cap straight off the injection needle. Do **not** twist it. (See Figure U)

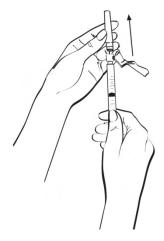


Figure U

• Tap the syringe gently with your finger to force any air bubbles to rise to the top. Press the plunger to push bubbles out. (See Figure V)



Figure V

• Clean the injection site you have selected with an alcohol swab and let it dry. Hold the syringe in one hand. Use your other hand to hold a cleaned fold of skin for your injection. Hold the skin between your thumb and fingers. (See Figure W)

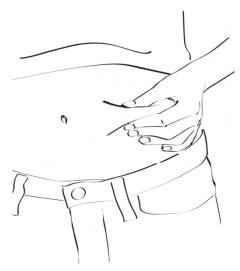


Figure W

Hold the syringe at a right angle to the skin, like a dart. Push the injection needle
into the skin with a quick motion. Most of the needle should go beneath the skin
surface. (See Figure X)



Figure X

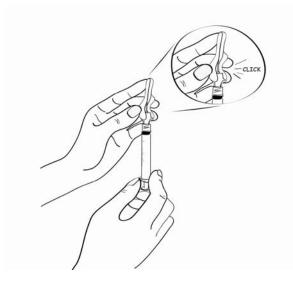
• Remove your hand from the pinched area of skin after the needle goes in. Make sure the needle stays in the skin. (See Figure Y)



Figure Y

- Slowly push the plunger all the way down until all of the medicine in the syringe has been injected under the skin.
- Pull the injection needle out of your skin when the syringe is empty:
 - Be careful to pull it out at the same angle you put it in
 - Flip back the needle shield until it snaps, covering the injection needle completely. Keep pressing until you hear a click, that means the injection needle is protected (Figure Z).

Figure Z



• Use a piece of sterile gauze to rub the injection site clean. If there is bleeding, apply pressure to the injection site with gauze for 30 seconds. If bleeding continues, apply a bandage to the site.

How should I dispose of the used syringes, needles, bottles and vials?

- If you accidentally prick another person with a used needle, that person should be informed to contact a healthcare provider right away about the accident.
- Never reuse or recycle needles or syringes.
- Never throw used needles, syringes, or the sharps container into the trash.
- Throw away used syringes, needles, EGRIFTATM vials and Sterile Water for Injection bottle in a puncture-proof container, sharps container, or a hard container like a coffee can.
- Speak to your pharmacist or other healthcare provider about the proper disposal of the sharps container and all other used materials. There may be local or state laws about how to throw away used needles and syringes.
- Keep the sharps container away from children and pets.

If you have any questions, call your healthcare provider. You can call AXIS Center toll free at 1-877-714-2947 or visit the EGRIFTA TM Web site at www.EGRIFTA.com for more information.

How do I store $EGRIFTA^{TM}$?

- EGRIFTATM has two boxes:
 - Store the Medication Box of EGRIFTA[™] vials in the refrigerator between 2°C and 8°C (36°F and 46°F).
 - Store the Injection Box of Sterile Water for Injection, syringes and needles at room temperature between 20°C to 25°C (68°F to 77°F).
- Keep EGRIFTA[™] vials away from light.

- Do not freeze.
- After mixing, use EGRIFTA™ right away and throw away any unused EGRIFTA™. Do not store mixed EGRIFTA™. Also, throw away the used bottle of Sterile Water for Injection
- Do not use EGRIFTA[™] after the expiration date printed on the Medication Box and vial labels.

Keep *EGRIFTA*[™] and all medicines out of the reach of children.



EGRIFTATM is a trademark of Theratechnologies Inc.

Distributed by: EMD Serono, Inc., Rockland, MA 02370, USA Date: 2010-09-27