HIGHLIGHTS OF PRESCRIBING INFORMATION 35 Hypoglycemia: May be life-threatening. Increase monitoring with These highlights do not include all the information needed to use changes to: insulin dosage, co-administered glucose lowering 37 TRESIBA safely and effectively. See full prescribing information for medications, meal pattern, physical activity; and in patients with renal 4 38 impairment or hepatic impairment or hypoglycemia unawareness (5.3, 5.4, 6.1). TRESIBA® (insulin degludec injection), for subcutaneous use 40 Hypoglycemia due to medication errors: Accidental mix-ups between 6 Initial U.S. Approval: 2015 41 insulin products can occur. Instruct patients to check insulin labels before 42 injection. DO NOT transfer TRESIBA into a syringe for administration as ----INDICATIONS AND USAGE----43 overdosage and severe hypoglycemia can result (5.4). TRESIBA is a long-acting human insulin analog indicated to improve ğ Hypersensitivity reactions: Severe, life-threatening, generalized allergy, glycemic control in adults with diabetes mellitus (1). 45 including anaphylaxis, can occur. Discontinue TRESIBA, monitor and 10 Limitations of Use: 46 treat if indicated (5.5). 11 Not recommended for treating diabetic ketoacidosis. 47 Hypokalemia: May be life-threatening. Monitor potassium levels in 48 patients at risk for hypokalemia and treat if indicated (5.6). 12 ---DOSAGE AND ADMINISTRATION--49 Fluid retention and heart failure with concomitant use of 13 14 Individualize dose based on type of diabetes, metabolic needs, blood 50 Thiazolidinediones (TZDs): Observe for signs and symptoms of heart glucose monitoring results and glycemic control goal (2.1, 2.2, 2.3, 2.4). 51 failure; consider dosage reduction or discontinuation if heart failure 15 Rotate injection sites to reduce the risk of lipodystrophy (2.1). 52 occurs (5.7). 16 Do not dilute or mix with any other insulin or solution (2.1). 17 Administer subcutaneously once daily at any time of day (2.2). 53 -----ADVERSE REACTIONS-18 Do NOT perform dose conversion when using the TRESIBA U-100 or U-54 Adverse reactions commonly associated with TRESIBA are: 19 200 FlexTouch pens. The TRESIBA U-100 and U-200 FlexTouch pens 55 hypoglycemia, allergic reactions, injection site reactions, lipodystrophy, 20 dose window shows the number of insulin units to be delivered and NO 56 pruritus, rash, edema and weight gain (6.1). 21 conversion is needed (2.2). 57 To report SUSPECTED ADVERSE REACTIONS, contact Novo Nordisk ----DOSAGE FORMS AND STRENGTHS----58 at 1-800-727-6500 or FDA at 1-800-FDA-1088 or www.fda.gov/medwatch. 23 TRESIBA is available in the following package sizes: 59 --- DRUG INTERACTIONS--24 100 units/mL (U-100): 3 mL FlexTouch[®] (3). 60 Drugs that affect glucose metabolism: Adjustment of insulin dosage may 200 units/mL (U-200): 3 mL FlexTouch® (3). 25 61 be needed; closely monitor blood glucose (7). 62 Anti-Adrenergic Drugs (e.g., beta-blockers, clonidine, guanethidine, and 26 ----CONTRAINDICATIONS----63 reserpine): Signs and symptoms of hypoglycemia may be reduced or 27 During episodes of hypoglycemia (4). 64 absent (7). 28 Hypersensitivity to TRESIBA or one of its excipients (4). 65 See 17 for PATIENT COUNSELING INFORMATION and FDA-29 30 31 32 33 34 ---WARNINGS AND PRECAUTIONS--66 approved patient labeling. Never share a TRESIBA FlexTouch pen between patients, even if the Revised: 09/2015 needle is changed (5.1). Hyper- or hypoglycemia with changes in insulin regimen: Carry out under close medical supervision and increase frequency of blood glucose monitoring (5.2). 68 69 70 71 72 73 74 75 76 77 78 79 80 81 82 83 84 85 86 87 88 89 90 91 92 93 94 95 96 97 98 FULL PRESCRIBING INFORMATION: CONTENTS* 105 INDICATIONS AND USAGE 12.2 Pharmacodynamics 106 DOSAGE AND ADMINISTRATION 12.3 Pharmacokinetics 107 2.1 Important Administration Instructions 13 NONCLINICAL TOXICOLOGY 108 General Dosing Instructions 13.1 Carcinogenesis, Mutagenesis, Impairment of Fertility 2.3 Starting Dose in Insulin Naïve Patients 109 14 CLINICAL STUDIES 2.4 Starting Dose in Patients Already on Insulin Therapy 110 14.1 Type 1 Diabetes - Adult DOSAGE FORMS AND STRENGTHS 111 14.2 Type 2 Diabetes - Adult 112 16 HOW SUPPLIED/STORAGE AND HANDLING CONTRAINDICATIONS WARNINGS AND PRECAUTIONS 113 16.1 How Supplied Never Share a TRESIBA FlexTouch Pen Between Patients 114 16.2 Recommended Storage 5.2 Hyperglycemia or Hypoglycemia with Changes in Insulin 115 17 PATIENT COUNSELING INFORMATION 116 Regimen 117 Hypoglycemia *Sections or subsections omitted from the full prescribing information are not 5.4 Hypoglycemia Due to Medication Errors 118 listed. 5.5 Hypersensitivity and Allergic Reactions Hypokalemia Fluid Retention and Congestive Heart Failure with Concomitant Use of a PPAR Gamma Agonist ADVERSE REACTIONS 6.1 Clinical Trial Experience 6.2 Immunogenicity **DRUG INTERACTIONS** USE IN SPECIFIC POPULATIONS 8.1 Pregnancy Nursing Mothers 8.4 Pediatric Use Geriatric Use 99 8.6 Renal Impairment 100 8.7 Hepatic Impairment 10 OVERDOSAGE 11 DESCRIPTION 103 12 CLINICAL PHARMACOLOGY 104 12.1 Mechanism of Action

FULL PRESCRIBING INFORMATION

119 120 121

INDICATIONS AND USAGE 1

TRESIBA is indicated to improve glycemic control in adults with diabetes mellitus. 122

123

- 124 Limitations of Use
- TRESIBA is not recommended for the treatment of diabetic ketoacidosis. 125

126

2 DOSAGE AND ADMINISTRATION

127 128

2.1 Important Administration Instructions

129 130

- Always check insulin labels before administration [see Warnings and Precautions (5.4)]. 131
- Inspect visually for particulate matter and discoloration. Only use TRESIBA if the solution 132 appears clear and colorless. 133
- Train patients on proper use and injection technique before initiating TRESIBA. Training 134 reduces the risk of administration errors such as needle sticks and incomplete dosing. 135
- Inject TRESIBA subcutaneously into the thigh, upper arm, or abdomen. 136
- Rotate injection sites within the same region from one injection to the next to reduce the risk 137 of lipodystrophy [see Adverse Reactions (6.1)]. 138
- 139 DO NOT administer TRESIBA intravenously, intramuscularly or in an insulin infusion 140
- DO NOT dilute or mix TRESIBA with any other insulin products or solutions. 141
- 142 DO NOT transfer TRESIBA from the TRESIBA pen into a syringe for administration [see *Warnings and Precautions* (5.4)]. 143

144 145

2.2 General Dosing Instructions

146 147

- Inject TRESIBA subcutaneously once-daily at any time of day.
- Individualize and titrate the dose of TRESIBA based on the patient's metabolic needs, blood 148 glucose monitoring results, and glycemic control goal. 149
- The recommended days between dose increases is 3 to 4 days. 150
- Dose adjustments may be needed with changes in physical activity, changes in meal patterns 151 (i.e., macronutrient content or timing of food intake), changes in renal or hepatic function or 152 during acute illness to minimize the risk of hypoglycemia or hyperglycemia [see Warnings 153 and Precautions (5.3)]. 154
- Instruct patients who miss a dose of TRESIBA to inject their daily dose during waking hours 156 upon discovering the missed dose. Instruct patients to ensure that at least 8 hours have elapsed between consecutive TRESIBA injections.
 - DO NOT perform dose conversion when using the TRESIBA U-100 or U-200 FlexTouch pens. The dose window for both the TRESIBA U-100 and U-200 FlexTouch pens shows the number of insulin units to be delivered and NO conversion is needed.

161

162 163

160

155

157

158 159

2.3 Starting Dose in Insulin Naïve Patients

- 166 Type 1 Diabetes Mellitus:
- The recommended starting dose of TRESIBA in insulin naïve patients with type 1 diabetes is
- approximately one-third to one-half of the total daily insulin dose. The remainder of the total
- daily insulin dose should be administered as a short-acting insulin and divided between each
- daily meal. As a general rule, 0.2 to 0.4 units of insulin per kilogram of body weight can be used
- to calculate the initial total daily insulin dose in insulin naïve patients with type 1 diabetes.
- 172 Type 2 Diabetes Mellitus:
- The recommended starting dose of TRESIBA in insulin naïve patients with type 2 diabetes
- mellitus is 10 units once daily.

2.4 Starting Dose in Patients Already on Insulin Therapy

- 176 *Type 1 and Type 2 Diabetes Mellitus:*
- Start TRESIBA at the same unit dose as the total daily long or intermediate-acting insulin unit
- 178 dose.

179

180

181

183

186

187

189

192

193

194

195

198

165

3 DOSAGE FORMS AND STRENGTHS

- TRESIBA is available as a clear, and colorless solution for injection in:
- 100 units/mL (U-100): 3 mL FlexTouch disposable prefilled pen
- 200 units/mL (U-200): 3 mL FlexTouch disposable prefilled pen

4 CONTRAINDICATIONS

- 188 TRESIBA is contraindicated:
 - During episodes of hypoglycemia [see Warnings and Precautions (5.3)].
- In patients with hypersensitivity to TRESIBA or one of its excipients [see Warnings and Precautions (5.5)].

5 WARNINGS AND PRECAUTIONS

5.1 Never Share a TRESIBA FlexTouch Pen Between Patients

- TRESIBA FlexTouch disposable prefilled pens should never be shared between patients, even if the needle is changed. Sharing poses a risk for transmission of blood-borne pathogens.
- 199 5.2 Hyperglycemia or Hypoglycemia with Changes in Insulin Regimen
- 200 Changes in insulin, manufacturer, type, or method of administration may affect glycemic control
- and predispose to hypoglycemia or hyperglycemia. These changes should be made cautiously

and only under medical supervision and the frequency of blood glucose monitoring should be increased. For patients with type 2 diabetes, adjustments in concomitant oral anti-diabetic treatment may be needed. When converting from other insulin therapies to TRESIBA follow dosing recommendations [see Dosage and Administration (2.4)].

5.3 Hypoglycemia

Hypoglycemia is the most common adverse reaction of insulin, including TRESIBA [see Adverse Reactions (6.1)]. Severe hypoglycemia can cause seizures, may be life-threatening or cause death. Hypoglycemia can impair concentration ability and reaction time; this may place an individual and others at risk in situations where these abilities are important (e.g., driving or operating other machinery). TRESIBA, or any insulin, should not be used during episodes of hypoglycemia [see Contraindications (4)].

Hypoglycemia can happen suddenly and symptoms may differ in each individual and change over time in the same individual. Symptomatic awareness of hypoglycemia may be less pronounced in patients with longstanding diabetes, in patients with diabetic nerve disease, in patients using medications that block the sympathetic nervous system (e.g., beta-blockers) [see Drug Interactions (7)], or in patients who experience recurrent hypoglycemia.

Risk Factors for Hypoglycemia

The risk of hypoglycemia generally increases with intensity of glycemic control. The risk of hypoglycemia after an injection is related to the duration of action of the insulin [see Clinical Pharmacology (12.2)] and, in general, is highest when the glucose lowering effect of the insulin is maximal. As with all insulin preparations, the glucose lowering effect time course of TRESIBA may vary among different individuals or at different times in the same individual and depends on many conditions, including the area of injection as well as the injection site blood supply and temperature.

Other factors which may increase the risk of hypoglycemia include changes in meal pattern (e.g., macronutrient content or timing of meals), changes in level of physical activity, or changes to co-administered medication [see Drug Interactions (7)]. Patients with renal or hepatic impairment may be at higher risk of hypoglycemia [see Use in Specific Populations (8.6, 8.7)].

Risk Mitigation Strategies for Hypoglycemia

Patients and caregivers must be educated to recognize and manage hypoglycemia. Self-monitoring of blood glucose plays an essential role in the prevention and management of hypoglycemia. In patients at higher risk for hypoglycemia and patients who have reduced symptomatic awareness of hypoglycemia, increased frequency of blood glucose monitoring is recommended.

5.4 Hypoglycemia Due to Medication Errors

- Accidental mix-ups between basal insulin products and other insulins, particularly rapid-acting insulins, have been reported. To avoid medication errors between TRESIBA and other insulins, instruct patients to always check the insulin label before each injection.
- Do not transfer TRESIBA from the TRESIBA pen to a syringe. The markings on the insulin

syringe will not measure the dose correctly and can result in overdosage and severe hypoglycemia [see Dosage and Administration (2.1) and Warnings and Precautions (5.3)].

250251

248

249

252

253

254

255

5.5 Hypersensitivity and Allergic Reactions

Severe, life-threatening, generalized allergy, including anaphylaxis, can occur with insulin products, including TRESIBA. If hypersensitivity reactions occur, discontinue TRESIBA; treat per standard of care and monitor until symptoms and signs resolve. TRESIBA is contraindicated in patients who have had hypersensitivity reactions to insulin degludec or one of the excipients [see Contraindications (4)].

256257258

259

260261

262

5.6 Hypokalemia

All insulin products, including TRESIBA, cause a shift in potassium from the extracellular to intracellular space, possibly leading to hypokalemia. Untreated hypokalemia may cause respiratory paralysis, ventricular arrhythmia, and death. Monitor potassium levels in patients at risk for hypokalemia if indicated (e.g., patients using potassium-lowering medications, patients taking medications sensitive to serum potassium concentrations).

263264265

266267

268269

270

271

272273

5.7 Fluid Retention and Congestive Heart Failure with Concomitant Use of a PPAR Gamma Agonist

Thiazolidinediones (TZDs), which are peroxisome proliferator-activated receptor (PPAR)-gamma agonists can cause dose related fluid retention, particularly when used in combination with insulin. Fluid retention may lead to or exacerbate congestive heart failure. Patients treated with insulin, including TRESIBA and a PPAR-gamma agonist should be observed for signs and symptoms of congestive heart failure. If congestive heart failure develops, it should be managed according to current standards of care and discontinuation or dose reduction of the PPAR-gamma agonist must be considered.

274275

6 ADVERSE REACTIONS

276277

The following adverse reactions are also discussed elsewhere:

278279

- Hypoglycemia [see Warnings and Precautions (5.3)]
- Hypersensitivity and allergic reactions [see Warnings and Precautions (5.5)]
- Hypokalemia [see Warnings and Precautions (5.6)] 282

283 284 285

6.1 Clinical Trial Experience

286287

Because clinical trials are conducted under widely varying conditions, adverse reaction rates observed in the clinical trials of a drug cannot be directly compared to rates in the clinical trials of another drug and may not reflect the rates observed in practice.

288 289

The safety of TRESIBA was evaluated in nine treat to target trials of 6-12 months duration, conducted in subjects with type 1 diabetes or type 2 diabetes [see Clinical Studies (14)].

291

The data in Table 1 reflect the exposure of 1102 patients with type 1 diabetes to TRESIBA with a mean exposure duration to TRESIBA of 34 weeks. The mean age was 43 years and 1% were

older than 75 years. Fifty-seven percent were male, 81% were White, 2% were Black or African American and 4% were Hispanic. The mean body mass index (BMI) was 26 kg/m^2 . The mean duration of diabetes was 18 years and the mean HbA_{1c} at baseline was 7.8%. A history of neuropathy, ophthalmopathy, nephropathy and cardiovascular disease at baseline was reported in 11%, 16%, 7% and 0.5% respectively. The mean eGFR at baseline was $87 \text{ mL/min/}1.73 \text{ m}^2$ and 7% of the patients had an eGFR less than $60 \text{ mL/min/}1.73 \text{ m}^2$.

The data in Table 2 reflect the exposure of 2713 patients with type 2 diabetes to TRESIBA with a mean exposure duration to TRESIBA of 36 weeks. The mean age was 58 years and 3% were older than 75 years. Fifty-eight percent were male, 71% were White, 7% were Black or African American and 13% were Hispanic. The mean BMI was 30 kg/m². The mean duration of diabetes was 11 years and the mean HbA_{1c} at baseline was 8.3 %. A history of neuropathy, ophthalmopathy, nephropathy and cardiovascular disease at baseline was reported for 14%, 10%, 6% and 0.6% of participants, respectively. At baseline, the mean eGFR was 83 mL/min/1.73 m² and 9% had an eGFR less than 60 mL/min/1.73 m².

Common adverse reactions (excluding hypoglycemia) occurring in TRESIBA treated subjects during clinical trials in patients with type 1 diabetes mellitus and type 2 diabetes mellitus are listed in Table 1 and Table 2, respectively. Common adverse reactions were defined as reactions occurring in \geq 5% of the population studied. Hypoglycemia is not shown in these tables but discussed in a dedicated subsection below.

Table 1: Adverse Reactions Occurring in ≥5% of TRESIBA-Treated Patients with Type 1 Diabetes Mellitus

Adverse Reaction	TRESIBA
	(n=1102)
Nasopharyngitis	23.9 %
Upper respiratory tract	11.9 %
infection	
Headache	11.8 %
Sinusitis	5.1 %
Gastroenteritis	5.1 %

Table 2: Adverse Reactions Occurring in ≥5% of TRESIBA-Treated Patients with Type 2 Diabetes Mellitus

Adverse Reaction	TRESIBA (n=2713)
Nasopharyngitis	12.9 %
Headache	8.8 %
Upper respiratory tract	8.4 %
infection	
Diarrhea	6.3 %

Hypoglycemia

Hypoglycemia is the most commonly observed adverse reaction in patients using insulin, including TRESIBA [see Warnings and Precautions (5.3)]. The rate of reported hypoglycemia depends on the definition of hypoglycemia used, diabetes type, insulin dose, intensity of glucose control, background therapies, and other intrinsic and extrinsic patient factors. For these reasons, comparing rates of hypoglycemia in clinical trials for TRESIBA with the incidence of hypoglycemia for other products may be misleading and also, may not be representative of hypoglycemia rates that will occur in clinical practice.

The percent of participants randomized to TRESIBA who experienced at least one episode of hypoglycemia in adult clinical trials [see Clinical Studies (14)] of patients with type 1 and type 2 diabetes respectively are shown in Table 3 and 4. No clinically important differences in risk of hypoglycemia between TRESIBA and comparators was observed in clinical trials.

Severe hypoglycemia was defined as an episode requiring assistance of another person to actively administer carbohydrate, glucagon, or other resuscitative actions. A Novo Nordisk hypoglycemia episode was defined as a severe hypoglycemia episode or an episode where a laboratory or a self-measured glucose calibrated to plasma was less than 56 mg/dL or where a whole blood glucose was less than 50 mg/dL (i.e., with or without the presence of hypoglycemic symptoms).

Table 3: Percent (%) of Type 1 Diabetes Patients Experiencing at Least One Episode of Severe Hypoglycemia or Novo Nordisk Hypoglycemia§ on TRESIBA in Adult Clinical Trials

111113	Study A + insulin aspart 52 weeks TRESIBA	Study B + insulin aspart 26 weeks TRESIBA	Study C + insulin aspart 26 weeks TRESIBA at TRESIBA at	
	(N. 472)	(A) 201)	the same time each day	alternating times
Carrana hymas	(N=472)	(N=301)	(N=165)	(N=164)
Severe hypog	grycemia	ı	1	
Percent of patients	12.3%	10.6%	12.7%	10.4%
Novo Nordisk hypoglycemia [§]				
Percent of patients	95.6%	93.0%	99.4%	93.9%

Novo Nordisk hypoglycemia: a severe hypoglycemia episode or an episode where a laboratory or a self-measured glucose calibrated to plasma was less than 56 mg/dL or where a whole blood glucose was less than 50 mg/dL (i.e., with or without the presence of hypoglycemic symptoms.)

Table 4: Percent (%) of Patients with Type 2 Diabetes Experiencing at Least One Episode of Severe Hypoglycemia or Novo Nordisk Hypoglycemia[§] TRESIBA in Adult Clinical Trials 355 356

ausk 11, pog	Study D + 1-2 OADs* insulin naïve 52 weeks	Study E + 1-2 OAD*s insulin naïve 26 weeks	Study F ± 1-3 OADs* insulin naïve 26 weeks	T2DM ± 0 26 v	dy G 0-3 OADs* veeks	Study H T2DM ± 0-2 OADs* + insulin aspart 26 weeks	Study I T2DM ± 1-2 OADs* insulin naïve 26 weeks
	TRESIBA	TRESIBA	TRESIBA	TRESIBA	TRESIBA (alternating time)	TRESIBA	TRESIBA
	(N=766)	(N=228)	(N=284)	(N=226)	(N=230)	(N=753)	(N=226)
Severe Hype	oglycemia						
Percent of patients	0.3%	0	0	0.9%	0.4%	4.5%	0.4%
Novo Nordisk Hypoglycemia [§]							
Percent of patients	46.5%	28.5%	50%	43.8%	50.9%	80.9%	42.5%

^{*}OAD: oral antidiabetic agent, Novo Nordisk hypoglycemia: a severe hypoglycemia episode or an episode where a laboratory or a self-measured glucose calibrated to plasma was less than 56 mg/dL or where a whole blood glucose was less than 50 mg/dL (i.e., with or without the presence of hypoglycemic symptoms.

357 358

359

Allergic Reactions

 Severe, life-threatening, generalized allergy, including anaphylaxis, generalized skin reactions, angioedema, bronchospasm, hypotension, and shock may occur with any insulin, including TRESIBA and may be life threatening [see Warnings and Precautions (5.5)]. Hypersensitivity (manifested with swelling of tongue and lips, diarrhea, nausea, tiredness, and itching) and urticaria were reported in 0.9% of patients treated with TRESIBA.

Lipodystrophy

Long-term use of insulin, including TRESIBA, can cause lipodystrophy at the site of repeated insulin injections. Lipodystrophy includes lipohypertrophy (thickening of adipose tissue) and lipoatrophy (thinning of adipose tissue) and may affect insulin absorption. Rotate insulin injection sites within the same region to reduce the risk of lipodystrophy [see Dosage and Administration (2.1)]. In the clinical program, lipodystrophy, lipohypertrophy, or lipoatrophy was reported in 0.3% of patients treated with TRESIBA.

Injection Site Reactions

Patients taking TRESIBA may experience injection site reactions, including injection site hematoma, pain, hemorrhage, erythema, nodules, swelling, discoloration, pruritus, warmth, and injection site mass. In the clinical program, injection site reactions occurred in 3.8% of patients treated with TRESIBA.

Weight Gain

Weight gain can occur with insulin therapy, including TRESIBA, and has been attributed to the anabolic effects of insulin. In the clinical program after 52 weeks of treatment, patients with type 1 diabetes treated with TRESIBA gained an average of 1.8 kg and patients with type 2 diabetes treated with TRESIBA gained an average of 3.0 kg.

Peripheral Edema

Insulin, including TRESIBA, may cause sodium retention and edema. In the clinical program, peripheral edema occurred in 0.9% of patients with type 1 diabetes mellitus and 3.0% of patients with type 2 diabetes mellitus treated with TRESIBA.

6.2 Immunogenicity

As with all therapeutic proteins, insulin administration may cause anti-insulin antibodies to form. The detection of antibody formation is highly dependent on the sensitivity and specificity of the assay and may be influenced by several factors such as: assay methodology, sample handling, timing of sample collection, concomitant medication, and underlying disease. For these reasons, comparison of the incidence of antibodies to TRESIBA with the incidence of antibodies in other studies or to other products, may be misleading.

In studies of type 1 diabetes patients, 95.9% of patients who received TRESIBA once daily were positive for anti-insulin antibodies (AIA) at least once during the studies, including 89.7% that were positive at baseline. In studies of type 2 diabetes patients, 31.5% of patients who received TRESIBA once daily were positive for AIA at least once during the studies, including 14.5% that were positive at baseline. The antibody incidence rates for type 2 diabetes may be underreported due to potential assay interference by endogenous insulin in samples in these patients. The presence of antibodies that affect clinical efficacy may necessitate dose adjustments

The incidence of anti-insulin degludec antibodies has not been established.

to correct for tendencies toward hyper- or hypoglycemia.

7 DRUG INTERACTIONS

 Table 5 includes clinically significant drug interactions with TRESIBA.

Table 5: Clinically Significant Drug Interactions with TRESIBA

tie 5: Clinically Significant Drug Interactions with TRESIBA				
Drugs That May	Drugs That May Increase the Risk of Hypoglycemia			
	Antidiabetic agents, ACE inhibitors, angiotensin II			
	receptor blocking agents, disopyramide, fibrates,			
	fluoxetine, monoamine oxidase inhibitors, pentoxifylline,			
Drugs:	pramlintide, propoxyphene, salicylates, somatostatin			
	analogs (e.g., octreotide), and sulfonamide antibiotics,			
	GLP-1 receptor agonists, DDP-4 inhibitors, SGLT-2			
	inhibitors			
	Dose reductions and increased frequency of glucose			
Intervention:	monitoring may be required when TRESIBA is co-			
	administered with these drugs.			
Drugs That May	Decrease the Blood Glucose Lowering Effect of TRESIBA			
	Atypical antipsychotics (e.g., olanzapine and clozapine),			
	corticosteroids, danazol, diuretics, estrogens, glucagon,			
D	isoniazid, niacin, oral contraceptives, phenothiazines,			
Drugs:	progestogens (e.g., in oral contraceptives), protease			
	inhibitors, somatropin, sympathomimetic agents (e.g.,			
	albuterol, epinephrine, terbutaline), and thyroid hormones.			
	Dose increases and increased frequency of glucose			
Intervention:	monitoring may be required when TRESIBA is co-			
	administered with these drugs.			
Drugs That May	Increase or Decrease the Blood Glucose Lowering Effect of			
TRESIBA	9			
	Alcohol, beta-blockers, clonidine, and lithium salts.			
Drugs:	Pentamidine may cause hypoglycemia, which may			
	sometimes be followed by hyperglycemia.			
	Dose adjustment and increased frequency of glucose			
Intervention:	monitoring may be required when TRESIBA is co-			
	administered with these drugs.			
Drugs That May	Blunt Signs and Symptoms of Hypoglycemia			

Drugs:	beta-blockers, clonidine, guanethidine, and reserpine
Intervention:	Increased frequency of glucose monitoring may be required when TRESIBA is co-administered with these drugs.

8 USE IN SPECIFIC POPULATIONS

8.1 Pregnancy

Pregnancy Category C

There are no well-controlled clinical studies of the use of insulin degludec in pregnant women. Patients should be advised to discuss with their health care provider if they intend to or if they become pregnant. Because animal reproduction studies are not always predictive of human response, insulin degludec should be used during pregnancy only if the potential benefit justifies the potential risk to the fetus. It is essential for patients with diabetes or a history of gestational diabetes to maintain good metabolic control before conception and throughout pregnancy. Insulin requirements may decrease during the first trimester, generally increase during the second and third trimesters, and rapidly decline after delivery. Careful monitoring of glucose control is essential in these patients.

Subcutaneous reproduction and teratology studies have been performed with insulin degludec and human insulin (NPH) as a comparator in rats and rabbits. In these studies, insulin was given to female rats before mating throughout pregnancy until weaning, and to rabbits during organogenesis. The effect of insulin degludec was consistent with those observed with human insulin as both caused pre- and post-implantation losses and visceral/skeletal abnormalities in rats at an insulin degludec dose of 21 U/kg/day (approximately 5 times the human exposure (AUC) at a human subcutaneous dose of 0.75 U/kg/day) and in rabbits at a dose of 3.3 U/kg/day (approximately 10 times the human exposure (AUC) at a human subcutaneous dose of 0.75 U/kg/day). The effects are probably secondary to maternal hypoglycemia.

8.3 Nursing Mothers

It is unknown whether insulin degludec is excreted in human milk. Because many drugs, including human insulin, are excreted in human milk, caution should be exercised when insulin degludec is administered to a nursing mother. Women with diabetes who are lactating may require adjustments in insulin dose, meal plan, or both.

In rats, insulin degludec was secreted in milk and the concentration in milk was lower than in plasma.

8.4 Pediatric Use

The safety and efficacy of TRESIBA in children and adolescents under the age of 18 have not been established.

8.5 Geriatric Use

- In controlled clinical studies [see Clinical Studies (14)] a total of 77 (7%) of the 1102 TRESIBA -treated patients with type 1 diabetes were 65 years or older and 9 (1%) were 75 years or older. A total of 670 (25%) of the 2713 TRESIBA-treated patients with type 2 diabetes were 65 years or older and 80 (3%) were 75 years or older. Differences in safety or effectiveness were not suggested in subgroup analyses comparing subjects older than 65 years to younger subjects.
 - Nevertheless, greater caution should be exercised when TRESIBA is administered to geriatric patients since greater sensitivity of some older individuals to the effects of TRESIBA cannot be ruled out. The initial dosing, dose increments, and maintenance dosage should be conservative to avoid hypoglycemia. Hypoglycemia may be more difficult to recognize in the elderly.

8.6 Renal Impairment

In clinical studies [see Clinical Studies (14)] a total of 75 (7%) of the 1102 TRESIBA-treated patients with type 1 diabetes had an eGFR less than 60 mL/min/1.73 m² and 1(0.1%) had an eGFR less than 30 mL/min/1.73 m². A total of 250 (9%) of the 2713 TRESIBA-treated patients with type 2 diabetes had an eGFR less than 60 mL/min/1.73 m² and no subjects had an eGFR less than 30 mL/min/1.73 m².

No clinically relevant difference in the pharmacokinetics of TRESIBA was identified in a study comparing healthy subjects and subjects with renal impairment including subjects with end stage renal disease [see Clinical Pharmacology (12.3)]. However, as with all insulin products, glucose monitoring should be intensified and the TRESIBA dosage adjusted on an individual basis in patients with renal impairment.

8.7 Hepatic Impairment

No difference in the pharmacokinetics of TRESIBA was identified in a study comparing healthy subjects and subjects with hepatic impairment (mild, moderate, and severe hepatic impairment) [see Clinical Pharmacology (12.3)]. However, as with all insulin products, glucose monitoring should be intensified and the TRESIBA dosage adjusted on an individual basis in patients with hepatic impairment.

10 OVERDOSAGE

An excess of insulin relative to food intake, energy expenditure, or both may lead to severe and sometimes prolonged and life-threatening hypoglycemia and hypokalemia [see Warnings and Precautions (5.3,5.6)]. Mild episodes of hypoglycemia usually can be treated with oral glucose. Adjustments in drug dosage, meal patterns, or exercise may be needed. More severe episodes of hypoglycemia with coma, seizure, or neurologic impairment may be treated with intramuscular/subcutaneous glucagon or concentrated intravenous glucose. After apparent clinical recovery from hypoglycemia, continued observation and additional carbohydrate intake may be necessary to avoid reoccurrence of hypoglycemia. Hypokalemia must be corrected appropriately.

11 DESCRIPTION

TRESIBA (insulin degludec injection) is a long-acting basal human insulin analog for subcutaneous injection. Insulin degludec is produced by a process that includes expression of recombinant DNA in *Saccharomyces cerevisiae* followed by chemical modification.

Insulin degludec differs from human insulin in that the amino acid threonine in position B30 has been omitted and a side-chain consisting of glutamic acid and a C16 fatty acid has been attached (chemical name: LysB29(N ϵ -hexadecandioyl- γ -Glu) des(B30) human insulin). Insulin degludec has a molecular formula of $C_{274}H_{411}N_{65}O_{81}S_6$ and a molecular weight of 6103.97. It has the following structure:

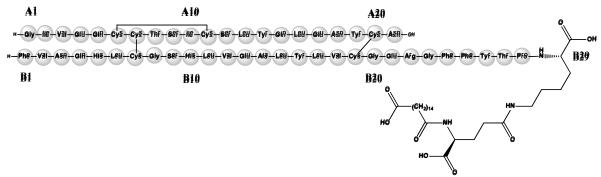


Figure 1: Structural Formula of TRESIBA

TRESIBA is a sterile, aqueous, clear, and colorless solution that contains insulin degludec 100 units/mL (U-100) or 200 units/mL (U-200).

Inactive ingredients for the 100 units/mL are: glycerol 19.6 mg/mL, phenol 1.50 mg/mL, metacresol 1.72 mg/mL, zinc 32.7 mcg/mL and water for injection.

Inactive ingredients for the 200 units/mL are glycerol 19.6 mg/mL, phenol 1.50 mg/mL, metacresol 1.72 mg/mL, zinc 71.9 mcg/mL and water for injection.

TRESIBA has a pH of approximately 7.6. Hydrochloric acid or sodium hydroxide may be added to adjust pH.

12 CLINICAL PHARMACOLOGY

12.1 Mechanism of Action

The primary activity of insulin, including TRESIBA, is regulation of glucose metabolism. Insulin and its analogs lower blood glucose by stimulating peripheral glucose uptake, especially by skeletal muscle and fat, and by inhibiting hepatic glucose production. Insulin also inhibits lipolysis and proteolysis, and enhances protein synthesis. TRESIBA forms multi-hexamers when injected into the subcutaneous tissue resulting in a subcutanous insulin degludec depot. The protracted time action profile of TRESIBA is predominantly due to delayed absorption of insulin degludec from the subcutaneous tissue to the systemic circulation and to a lesser extent due to binding of insulin-degludec to circulating albumin.

12.2 Pharmacodynamics

The glucose-lowering effect of TRESIBA after 8 days of once-daily dosing was measured in a euglycemic glucose clamp study enrolling 21 patients with type 1 diabetes. Figure 2 shows the

pharmacodynamic effect of TRESIBA over time following 8 once-daily subcutaneous injections of 0.4 U/kg of TRESIBA in patients with type 1 diabetes.

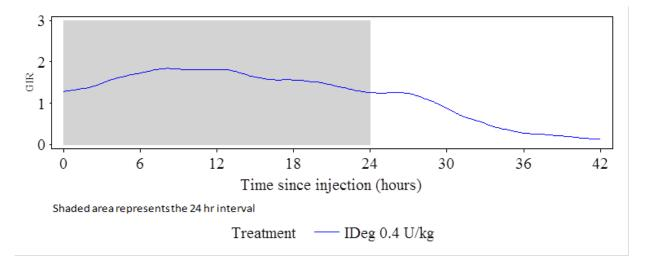


Figure 2: Mean GIR profile for 0.4 U/kg dose of TRESIBA (steady state) in patients with Type 1 diabetes mellitus

The mean maximum glucose lowering effect (GIR_{max}) of a 0.4 U/kg dose of TRESIBA was 2.0 mg/kg/min, which was observed at a median of 12 hours post-dose. The glucose lowering effect of TRESIBA lasted at least 42 hours after the last of 8 once-daily injections.

In patients with type 1 diabetes mellitus, the steady-state, within subjects, day-to-day variability in total glucose lowering effect was 20% with TRESIBA (within-subject coefficient of variation for $AUC_{GIR,\tau,SS}$).

The total glucose-lowering effect of TRESIBA over 24 hours measured in a euglycemic clamp study after 8 days of once-daily administration in patients with type 1 diabetes increases approximately in proportion to the dose for doses between 0.4 U/kg to 0.8 U/kg.

The total glucose-lowering effect of 0.4 U/kg of TRESIBA U-100 and 0.4 U/kg of TRESIBA U-200, administered at the same dose, and assessed over 24 hours in a euglycemic clamp study after 8 days of once-daily injection was comparable.

12.3 Pharmacokinetics

Absorption

In patients with type 1 diabetes, after 8 days of once daily subcutaneous dosing with 0.4 U/kg of TRESIBA, maximum degludec concentrations of 4472 pmol/L were attained at a median of 9 hours (t_{max}). After the first dose of TRESIBA, median onset of appearance was around one hour.

Total insulin degludec concentration (i.e., exposure) increased in a dose proportional manner after subcutaneous administration of 0.4 U/kg to 0.8 U/kg TRESIBA. Total and maximum

- insulin degludec exposure at steady state are comparable between TRESIBA U-100 and TRESIBA U-200 when each is administered at the same U/kg dose.
- Insulin degludec concentration reach steady state levels after 3-4 days of TRESIBA administration [see Dosage and Administration (2.2)].
- 586 Distribution

582

585

590

597

598 599

602

604

605

606

607

608

609 610

611

612

613

614615

616

- The affinity of insulin degludec to serum albumin corresponds to a plasma protein binding of >99% in human plasma. The results of the *in vitro* protein binding studies demonstrate that there is no clinically relevant interaction between insulin degludec and other protein bound drugs.
- 591 Elimination
- The half-life after subcutaneous administration is determined primarily by the rate of absorption from the subcutaneous tissue. On average, the half-life at steady state is approximately 25 hours independent of dose. Degradation of TRESIBA is similar to that of insulin human; all metabolites formed are inactive. The mean apparent clearance of insulin degludec is 0.03 L/kg (2.1 L/h in 70 kg individual) after single subcutaneous dose of 0.4 U/kg.

Specific Populations

As with other insulin preparations, TRESIBA should always be titrated according to individual requirements.

603 Geriatrics-

Pharmacokinetic and pharmacodynamic response of TRESIBA in 13 younger adult (18−35 years) and 14 geriatric (≥65 years) subjects with type 1 diabetes following two 6 day periods of once-daily subcutaneous dosing with 0.4 U/kg dose of TRESIBA or insulin glargine. On average, the pharmacokinetic and pharmacodynamic properties of TRESIBA at steady state were similar in younger adult and geriatric subjects, albeit with greater between subject variability among the geriatric subjects.

Gender-

- The effect of gender on the pharmacokinetics of TRESIBA was examined in an across-trial analysis of the pharmacokinetic and pharmacodynamic studies. Overall, there were no clinically relevant differences in the pharmacokinetic properties of insulin degludec between female and male subjects.
- 617 Obesity-
- The effect of BMI on the pharmacokinetics of TRESIBA was explored in a cross-trial analysis of pharmacokinetic and pharmacodynamic studies. For subjects with type 1 diabetes, no relationship between exposure of TRESIBA and BMI was observed. For subjects with type 1 and type 2 diabetes a trend for decrease in glucose-lowering effect of TRESIBA with increasing BMI was observed.

623 624

- Race and Ethnicity-626
- TRESIBA has been studied in a pharmacokinetic and pharmacodynamic study in Black or 627
- African American subjects not of Hispanic or Latino origin (n=18), White subjects of Hispanic 628
- or Latino origin (n=22) and White subjects not of Hispanic or Latino origin (n=23) with type 2 629
- diabetes mellitus. There were no statistically significant differences between the racial and 630
- ethnic groups investigated. 631

632 633 Pregnancy-

636

649

650

657

658

659

660 661

671

- The effect of pregnancy on the pharmacokinetics and pharmacodynamics of TRESIBA has not 634
- been studied [see Use in Specific Populations (8.1)]. 635
- Renal Impairment-637
- TRESIBA pharmacokinetics was studied in 32 subjects (n=4-8/group) with normal or impaired 638
- 639 renal function/end-stage renal disease following administration of a single subcutaneous dose
- (0.4U/kg) of TRESIBA. Renal function was defined using creatinine clearance (Clcr) as follows: 640
- ≥90 mL/min (normal), 60-89 mL/min (mild), 30-59 mL/min (moderate) and <30 mL/min 641
- 642 (severe). Subjects requiring dialysis were classified as having end-stage renal disease (ESRD).
- Total (AUC_{IDeg.0-120h.SD}) and peak exposure of TRESIBA were on average about 10-25% and 13-643
- 27% higher, respectively in subjects with mild to severe renal impairment except subjects with 644
- 645 ESRD who showed similar exposure as compared to subjects with normal renal function. No
- systematic trend was noted for this increase in exposure across different renal impairment 646
- 647 subgroups. Hemodialysis did not affect clearance of TRESIBA (CL/F_{IDeg,SD}) in subjects with
- ESRD [see Use in Specific Populations (8.6)]. 648
 - Hepatic Impairment-
- TRESIBA has been studied in a pharmacokinetic study in 24 subjects (n=6/group) with normal 651
- or impaired hepatic function (mild, moderate, and severe hepatic impairment) following 652
- administration of a single subcutaneous dose (0.4U/kg) of TRESIBA. Hepatic function was 653
- defined using Child-Pugh Scores ranging from 5 (mild hepatic impairment) to 15 (severe hepatic 654
- 655 impairment). No differences in the pharmacokinetics of TRESIBA were identified between
- healthy subjects and subjects with hepatic impairment [see Use in Specific Populations (8.7)]. 656

NONCLINICAL TOXICOLOGY 13

13.1 Carcinogenesis, Mutagenesis, Impairment of Fertility

Standard 2-year carcinogenicity studies in animals have not been performed to evaluate the

- carcinogenic potential of insulin degludec. In a 52-week study including human insulin (NPH insulin) as comparator (6.7 U/kg/day), Sprague-Dawley rats were dosed subcutaneously with
- 662
- insulin degludec at 3.3, 6.7, and 10 U/kg/day, resulting in 5 times the human exposure (AUC) 663
- when compared to a human subcutaneous dose of 0.75 U/kg/day. Human insulin was dosed at 664
- 6.7 U/kg/day. No treatment-related increases in incidences of hyperplasia, benign or malignant 665
- tumors were recorded in female mammary glands from rats dosed with insulin degludec and no 666
- treatment related changes in the female mammary gland cell proliferation were found using 667
- BrdU incorporation. Further no treatment related changes in the occurrence of hyperplastic or 668
- neoplastic lesions were seen in other tissues in animals dosed with insulin degludec when 669
- 670 compared to vehicle or human insulin.

672 Genotoxicity testing of insulin degludec was not performed.

In a combined fertility and embryo-fetal study in male and female rats, treatment with insulin degludec up to 21 U/kg/day (approximately 5 times the human subcutaneous dose of 0.75 U/kg/day, based on U/body surface area) prior to mating and in female rats during gestation had no effect on mating performance and fertility.

14 CLINICAL STUDIES

The efficacy of TRESIBA administered once-daily either at the same time each day or at any time each day in patients with type 1 diabetes and used in combination with a mealtime insulin was evaluated in three randomized, open-label, treat-to-target, active-controlled, trials. The efficacy of TRESIBA administered once-daily either at the same time each day or at any time each day in patients with type 2 diabetes and used in combination with a mealtime insulin or in combination with common oral anti-diabetic agents was evaluated in six randomized, open-label, treat-to-target active-controlled trials.

Patients treated with TRESIBA achieved levels of glycemic control similar to those achieved with LANTUS (insulin glargine 100 U/mL) and LEVEMIR (insulin detemir) and achieved statistically significant improvements compared to sitagliptin.

14.1 Type 1 Diabetes – Adult

TRESIBA Administered at the Same Time each Day in Combination with a Rapid-Acting Insulin Analog at Mealtimes

698 Study A

The efficacy of TRESIBA was evaluated in a 52-week randomized, open-label, multicenter trial in 629 patients with type 1 diabetes mellitus (Study A). Patients were randomized to TRESIBA once-daily with the evening meal or insulin glargine U-100 once-daily according to the approved labeling. Insulin aspart was administered before each meal in both treatment arms.

The mean age of the trial population was 43 years and mean duration of diabetes was 18.9 years. 58.5% were male. 93% were White, 1.9% Black or African American. 5.1% were Hispanic. 8.6% of patients had eGFR<60 mL/min/1.73m². The mean BMI was approximately 26.3 kg/m².

At week 52, the difference in HbA_{1c} reduction from baseline between TRESIBA and insulin glargine U-100 was -0.01% with a 95% confidence interval of [-0.14%; 0.11%] and met the prespecified non-inferiority margin (0.4%). See Table 6, Study A.

Study B

The efficacy of TRESIBA was evaluated in a 26-week randomized, open-label, multicenter trial in 455 patients with type 1 diabetes mellitus (Study B). Patients were randomized to TRESIBA or insulin detemir once-daily in the evening. After 8 weeks, insulin detemir could be dosed

twice-daily. 67.1% used insulin detemir once daily at end of trial. 32.9% used insulin detemir twice daily at end of trial. Insulin aspart was administered before each meal in both treatment arms.

720 721 722

723

724

718

719

The mean age of the trial population was 41.3 years and mean duration of diabetes was 13.9 years. 51.9% were male. 44.6% were White, 0.4% Black or African American. 4.4% were Hispanic. 4.4% of patients had eGFR<60 mL/min/1.73m². The mean BMI was approximately 23.9 kg/m².

725 726 727

728

At week 26, the difference in HbA_{1c} reduction from baseline between TRESIBA and insulin determir was -0.09% with a 95% confidence interval of [-0.23%; 0.05%] and met the prespecified non-inferiority margin (0.4%). See Table 6, Study B.

729 730 731

732

733

TABLE 6: Results at Week 52 in a Trial Comparing TRESIBA to Insulin glargine U-100 (Study A) and Week 26 in a Trial Comparing TRESIBA to Insulin detemir (Study B) in Patients with Type 1 Diabetes Mellitus receiving Insulin aspart at Mealtimes

Study A Study B TRESIBA + Insulin TRESIBA + Insulin detemir + Insulin glargine U-Insulin 100 + Insulin Insulin aspart aspart aspart aspart 472 157 302 153 HbA_{1c} (%) 7.7 Baseline 7.7 8.0 8.0 End of trial 7.3 7.3 7.3 7.3 Adjusted mean change -0.36 -0.34-0.71 -0.61 from baseline* -0.01 [-0.14;0.11] -0.09 [-0.23;0.05] Estimated treatment difference [95%CI] TRESIBA - Insulin glargine U-100 **Proportion Achieving** 39.8% 42.7% 41.1% 37.3% $HbA_{1c} < 7\%$ at Trial End FPG (mg/dL) Baseline 174 178 171 165 End of trial 149 131 141 161 Adjusted mean change -27.6 -21.6 -43.3 -13.5 from baseline Daily basal insulin dose Baseline mean 28 U 26 U 22 U 22 U $29 U^1$ $31 \mathrm{U}^{1}$ $25 \, \mathrm{U}^2$ $29 U^{2}$ Mean dose at end of study Daily bolus insulin dose 29 U 29 U Baseline mean 28 U 31 U

Mean dose at end of	$32 \mathrm{~U^1}$	35 U ¹	$36 \mathrm{U}^2$	$41 \mathrm{~U}^2$
study				

At Week 52

In Study B, there were 6.3% of subjects in the TRESIBA and 9.8% Insulin detemir arms for whom data was missing at the time of the HbA_{1c} measurement.

Study C: TRESIBA Administered at the Same Time each Day or at Any Time each Day in Combination with a Rapid-Acting Insulin Analog at Mealtimes

The efficacy of TRESIBA was evaluated in a 26-week randomized, open-label, multicenter trial in 493 patients with type 1 diabetes mellitus. Patients were randomized to TRESIBA injected once-daily at the same time each day (with the main evening meal), to TRESIBA injected once daily at any time each day or to insulin glargine U-100 injected once-daily according to the approved labeling. The any time each day TRESIBA arm was designed to simulate a worst-case scenario injection schedule of alternating short and long, once daily, dosing intervals (i.e., alternating intervals of 8 to 40 hours between doses). TRESIBA in this arm was dosed in the morning on Monday, Wednesday, and Friday and in the evening on Tuesday, Thursday, Saturday, and Sunday. Insulin aspart was administered before each meal in both treatment arms.

The mean age of the trial population was 43.7 years and mean duration of diabetes was 18.5 years. 57.6% were male. 97.6% were White, 1.8% Black or African American. 3.4% were Hispanic. 7.4% of patients had eGFR<60 mL/min/1.73 m^2 . The mean BMI was approximately 26.7 kg/ m^2 .

At week 26, the difference in HbA_{1c} reduction from baseline between TRESIBA administered at alternating times and insulin glargine U-100 was 0.17% with a 95% confidence interval of [0.04%; 0.30%] and met the pre-specified non-inferiority margin (0.4%). See Table 7.

Table 7: Results at Week 26 in a Trial Comparing TRESIBA Dosed Once Daily at the Same and at Alternating Times Each Day to Insulin glargine U-100 in Patients with Type 1 Diabetes Mellitus receiving Insulin aspart at mealtimes

	TRESIBA at the same time each day + Insulin aspart	TRESIBA at alternating times + Insulin aspart	Insulin glargine U-100 + Insulin aspart
N	165	164	164
HbA _{1c} (%)			
Baseline	7.7	7.7	7.7
End of trial	7.3	7.3	7.1
Adjusted mean change from baseline*	-0.41	-0.40	-0.57

²At Week 26

The change from baseline to end of treatment visit in HbA_{1c} was analysed using ANOVA with treatment, region, sex, and anti-diabetic treatment at screening as fixed effects, and age and baseline HbA_{1c} as covariates. In Study A, there were 14.8% of subjects in the TRESIBA and 11.5% Insulin glargine arms for whom data was missing at the time of the HbA_{1c} measurement.

Estimated treatment difference [95%CI]			
		0.17 [0.0	04;0.30]
TRESIBA alternating - Insulin			-
glargine U-100			
Proportion Achieving HbA _{1c}	37.0%	37.2%	40.9%
< 7% at Trial End			
FPG (mg/dL)			
Baseline	179	173	175
End of trial	133	149	151
Adjusted mean change from	-41.8	-24.7	-23.9
baseline			
Daily basal insulin dose			
Baseline mean	28 U	29 U	29 U
Mean dose at end of study	32 U	36 U	35 U
Daily bolus insulin dose			
Baseline mean	29 U	33 U	32 U
Mean dose at end of study	27 U	30 U	35 U

The change from baseline to end of treatment visit in HbA_{1c} was analysed using ANOVA with treatment, region, sex, and anti-diabetic treatment at screening as fixed effects, and age and baseline HbA_{1c} as covariates. In Study C, there were 15.8% and 15.9% of subjects in the TRESIBA (same time and alternating times respectively) and 7.9% Insulin glargine arms for whom data was missing at the time of the HbA_{1c} measurement.

14.2 Type 2 Diabetes – Adult

Study D: TRESIBA Administered at the Same Time each Day as an Add-on to Metformin with or without a DPP4-inhibitor in Insulin Naïve Patients

The efficacy of TRESIBA was evaluated in a 52-week randomized, open-label, multicenter trial that enrolled 1030 insulin naïve patients with type 2 diabetes mellitus inadequately controlled on one or more oral antidiabetic agents (OADs). Patients were randomized to TRESIBA once-daily with the evening meal or insulin glargine U-100 once-daily according to the approved labeling. Metformin alone (82.5%) or in combination with a DPP4 inhibitor (17.5%) was used as background therapy in both treatment arms.

The mean age of the trial population was 59.1 years and mean duration of diabetes was 9.2 years. 61.9% were male. 88.4% were White, 7.1% Black or African American. 17.2% were Hispanic. 9.6% of patients had eGFR<60 mL/min/1.73m². The mean BMI was approximately 31.1 kg/m².

At week 52, the difference in HbA1c reduction from baseline between TRESIBA and insulin glargine U-100 was 0.09% with a 95% confidence interval of [-0.04%; 0.22%] and met the prespecified non-inferiority margin (0.4%); See Table 8.

Table 8: Results at Week 52 in a Trial Comparing TRESIBA to Insulin glargine U-100 in Patients with Type 2 Diabetes Mellitus on OAD(s)*

TRESIBA + OAD(s)*	Insulin glargine U-100 +
	OAD(s)*

N	773	257
HbA _{1c} (%)		
Baseline	8.2	8.2
End of trial	7.1	7.0
Adjusted mean change from baseline**	-1.06	-1.15
Estimated treatment	0.09 [-0	.04;0.22]
difference [95%CI]		
TRESIBA - Insulin		
glargine U-100		
Proportion Achieving	51.7%	54.1%
HbA _{1c} < 7% at Trial End		
FPG (mg/dL)		
Baseline	174	174
End of trial	106	115
Adjusted mean change	-68.0	-60.2
from baseline		
Daily insulin dose		
Baseline mean (starting	10 U	10 U
dose)		
Mean dose after 52 weeks	56 U	58 U

OAD: oral antidiabetic agent

Study E: TRESIBA U-200 Administered at the Same Time each Day as an Add-on to Metformin with or without a DPP4-inhibitor in Insulin Naïve Patients

The efficacy of TRESIBA U-200 was evaluated in a 26-week randomized, open-label, multicenter trial in 457 insulin naïve patients with type 2 diabetes mellitus inadequately controlled on one or more oral antidiabetic agents (OADs) at baseline. Patients were randomized to TRESIBA U-200 once-daily with the evening meal or insulin glargine U-100 once-daily according to the approved labeling. Both treatment arms were receiving metformin alone (84%) or in combination with a DPP4 inhibitor (16%) as background therapy.

The mean age of the trial population was 57.5 years and mean duration of diabetes was 8.2 years. 53.2% were male. 78.3% were White, 13.8% Black or African American. 7.9% were Hispanic. 7.5% of patients had eGFR $<60 \text{ mL/min/1.73m}^2$. The mean BMI was approximately 32.4 kg/m².

At week 26, the difference in HbA_{1c} reduction from baseline between TRESIBA U-200 and insulin glargine U-100 was 0.04% with a 95% confidence interval of [-0.11%; 0.19%] and met the pre-specified non-inferiority margin (0.4%). See Table 9.

^{**}The change from baseline to end of treatment visit in HbA_{1c} was analysed using ANOVA with treatment, region, sex, and anti-diabetic treatment at screening as fixed effects, and age and baseline HbA_{1c} as covariates. In Study D, there were 20.6% of subjects in the TRESIBA and 22.2% Insulin glargine arms for whom data was missing at the time of the HbA_{1c} measurement.

Table 9: Results at Week 26 in a Trial Comparing TRESIBA U-200 to Insulin glargine U-100 in Patients with Type 2 Diabetes Mellitus on OAD(s)*

	TRESIBA U-200 + Met ±	Insulin glargine U-100 +
	DPP-4	Met ± DPP-4
N	228	229
HbA _{1c} (%)		
Baseline	8.3	8.2
End of trial	7.0	6.9
Adjusted mean change	-1.18	-1.22
from baseline**		
Estimated treatment	0.04 [-0.	11;0.19]
difference [95%CI]		
TRESIBA - Insulin		
glargine U-100		
Proportion Achieving	52.2%	55.9%
$HbA_{1c} < 7\%$ at Trial End		
FPG (mg/dL)		
Baseline	172	174
End of trial	106	113
Adjusted mean change	-71.1	-63.5
from baseline		
Daily insulin dose		
Baseline mean	10 U	10 U
Mean dose after 26 weeks	59 U	62 U

^{*}OAD: oral antidiabetic agent

Study F: TRESIBA Administered at the Same Time each Day in Insulin Naïve Patients as an Add-on to One or More of the Following Oral Agents: Metformin, Sulfonylurea, Glinides or Alpha-Glucosidase inhibitors

The efficacy of TRESIBA was evaluated in a 26-week randomized, open-label, multicenter trial in Asia in 435 insulin naïve patients with type 2 diabetes mellitus inadequately controlled on one or more oral antidiabetic agents (OADs) at baseline. Patients were randomized to TRESIBA once-daily in the evening or insulin glargine U-100 once-daily according to the approved labeling. Pre-trial oral antidiabetes agents were continued as background therapy except for DPP-4 inhibitors or thiazolidinediones in both treatment arms.

The mean age of the trial population was 58.6 years and mean duration of diabetes was 11.6 years. 53.6% were male. All patients were Asian. 10.9% of patients had eGFR<60 mL/min/1.73m². The mean BMI was approximately 25.0 kg/m².

The change from baseline to end of treatment visit in HbA_{1c} was analysed using ANOVA with treatment, region, sex, and anti-diabetic treatment at screening as fixed effects, and age and baseline HbA_{1c} as covariates. In Study E, there were 12.3% of subjects in the TRESIBA and 12.7% Insulin glargine arms for whom data was missing at the time of the HbA_{1c} measurement.

At week 26, the difference in HbA_{1c} reduction from baseline between TRESIBA and insulin glargine U-100 was 0.11% with a 95% confidence interval of [-0.03%; 0.24%] and met the prespecified non-inferiority margin (0.4%). See Table 10.

Table 10: Results at Week 26 in a Trial Comparing TRESIBA to Insulin glargine U-100 in

Patients with Type 2 Diabetes Mellitus on OAD(s)*

846

848

849

850

851 852

853

854

855856

857858

859

860

861

862

863

	TRESIBA + OAD(s)*	Insulin glargine U-100 + OAD(s)*
N	289	146
HbA _{1c} (%)		
Baseline	8.4	8.5
End of trial	7.2	7.1
Adjusted mean change from	-1.42	-1.52
baseline**		
Estimated treatment		
difference [95%CI]	0.11.57	0.02
	0.11 [-0	0.03; 0.24]
TRESIBA - Insulin glargine		
U-100		
Proportion Achieving HbA _{1c}	40.8%	48.6%
< 7% at Trial End		
FPG (mg/dL)		
Baseline	152	156
End of trial	100	102
Adjusted mean change from	-54.6	-53.0
baseline		
Daily insulin dose		
Baseline mean (starting dose)	9 U	9 U
Mean dose after 26 weeks	19 U	24 U

OAD: oral antidiabetic agent

Study G: TRESIBA Administered at the Same Time each Day or Any Time each Day as an Addon to One and up to Three of the Following Oral Agents: Metformin, Sulfonylurea or Glinides or Pioglitazone

The efficacy of TRESIBA was evaluated in a 26-week randomized, open-label, multicenter trial in 687 patients with type 2 diabetes mellitus inadequately controlled on basal insulin alone, oral antidiabetic agents (OADs) alone or both basal insulin and OAD. Patients were randomized to TRESIBA injected once-daily at the same time each day (with the main evening meal), to TRESIBA injected once daily at any time each day or to insulin glargine U-100 injected once-

daily according to the approved labeling. The any time each day TRESIBA arm was designed to simulate a worst-case scenario injection schedule of alternating short and long, once daily,

^{**}The change from baseline to end of treatment visit in HbA_{1c} was analysed using ANOVA with treatment, region, sex, and anti-diabetic treatment at screening as fixed effects, and age and baseline HbA_{1c} as covariates. In Study F, there were 10% of subjects in the TRESIBA and 6.8% Insulin glargine arms for whom data was missing at the time of the HbA_{1c} measurement.

dosing intervals (i.e., alternating intervals of 8 to 40 hours between doses). TRESIBA in this arm was dosed in the morning on Monday, Wednesday, and Friday and in the evening on Tuesday, Thursday, Saturday, and Sunday. Up to three of the following oral antidiabetes agents (metformin, sulfonylureas, glinides or thiazolidinediones) were administered as background therapy in both treatment arms.

The mean age of the trial population was 56.4 years and mean duration of diabetes was 10.6 years. 53.9% were male. 66.7% were White, 2.5% Black or African American. 10.6% were Hispanic. 5.8% of patients had eGFR<60 mL/min/1.73m². The mean BMI was approximately 29.6 kg/m².

At week 26, the difference in HbA_{1c} reduction from baseline between TRESIBA at alternating times and insulin glargine U-100 was 0.04% with a 95% confidence interval of [-0.12%; 0.20%]. This comparison met the pre-specified non-inferiority margin (0.4%). See Table 11.

Table 11: Results at Week 26 in a Trial Comparing TRESIBA at same and alternating times to Insulin glargine U-100 in Patients with Type 2 Diabetes Mellitus on OAD(s)**

TRESIBA	TRESIBA	Insulin glargine
		U-100 ±
	times \pm OAD(s)*	OAD(s)*
OAD(s)*		
228	229	230
8.4	8.5	8.4
7.3	7.2	7.1
-1.03	-1.17	-1.21
	0.04 [-0.1	2;0.20]
-().13	
40.8%	38.9%	43.9%
158	162	163
105	105	112
-54.2	-55.0	-47.5
21 U	19 U	19 U
45 U	46 U	44 U
	at the same time each day ± OAD(s)* 228 8.4 7.3 -1.03 -(40.8% 158 105 -54.2	at the same time each day ± OAD(s)* at alternating times ± OAD(s)* 228 229 8.4 8.5 7.3 7.2 -1.03 -1.17 0.04 [-0.1] 40.8% 38.9% 158 162 105 105 -54.2 -55.0 21 U 19 U

*OAD: oral antidiabetic agent

**The change from baseline to end of treatment visit in HbA_{1c} was analysed using ANOVA with treatment, region, sex, and anti-diabetic treatment at screening as fixed effects, and age and baseline HbA_{1c} as covariates. In Study G, there were 11.4% subjects for TRESIBA (both same time and alternating times) and 11.7% Insulin glargine arms for whom data was missing at the time of the HbA_{1c} measurement.

Study H: TRESIBA Administered at the Same Time each Day in Combination with a Rapid-Acting Insulin Analog at Mealtimes

The efficacy of TRESIBA was evaluated in a 52-week randomized, open-label, multicenter trial in 992 patients with type 2 diabetes mellitus inadequately controlled on premix insulin, bolus insulin alone, basal insulin alone, oral antidiabetic agents (OADs) alone or any combination thereof. Patients were randomized to TRESIBA once-daily with the main evening meal or insulin glargine U-100 once-daily according to the approved labeling. Insulin aspart was administered before each meal in both treatment arms. Up to two of the following oral antidiabetes agents (metformin or pioglitazone) were used as background therapy in both treatment arms.

The mean age of the trial population was 58.9 years and mean duration of diabetes was 13.5 years. 54.2% were male. 82.9% were White, 9.5% Black or African American. 12.0% were Hispanic. 12.4% of patients had eGFR<60 mL/min/1.73m². The mean BMI was approximately 32.2 kg/m².

At week 52, the difference in HbA_{1c} reduction from baseline between TRESIBA and insulin glargine U-100 was 0.08% with a 95% confidence interval of [-0.05%; 0.21%] and met the prespecified non-inferiority margin (0.4%). See Table 12.

Table 12: Results at Week 52 in a Trial Comparing TRESIBA to Insulin glargine U-100 in Patients with Type 2 Diabetes Mellitus receiving Insulin aspart at mealtimes and OADs*

	TRESIBA + Insulin aspart ± OAD(s)*	Insulin glargine U- 100 + Insulin aspart ± OAD(s)*
N	744	248
HbA _{1c} (%)		
Baseline	8.3	8.4
End of trial	7.1	7.1
Adjusted mean change from baseline**	-1.10	-1.18
Estimated treatment difference [95%CI] TRESIBA - Insulin glargine U-100	0.08 [-0.	05;0.21]
Proportion Achieving HbA _{1c} < 7% at Trial End	49.5%	50.0%
FPG (mg/dL)		
Baseline	166	166
End of trial	122	127
Adjusted mean change	-40.6	-35.3

from baseline		
Daily basal insulin dose		
Baseline mean	42 U	41 U
Mean dose after 52 weeks	74 U	67 U
Daily bolus insulin dose		
Baseline mean	33 U	33 U
Mean dose after 52 weeks	70 U	73 U

OAD: oral antidiabetic agent

Study I: TRESIBA Administered at Any Time each Day as an Add-on to One or Two of the Following Oral Agents: Metformin, Sulfonylurea, or Pioglitazone

The efficacy of TRESIBA was evaluated in a 26-week randomized, open-label, multicenter trial in 447 patients with type 2 diabetes mellitus inadequately controlled on one or more oral antidiabetic agent (OADs) at baseline. Patients were randomized to TRESIBA once-daily at any time of day or sitagliptin once-daily according to the approved labeling. One or two of the following oral antidiabetes agents (metformin, sulfonylurea or pioglitazone) were also administered in both treatment arms.

The mean age of the trial population was 55.7 years and mean duration of diabetes was 7.7 years. 58.6% were male. 61.3% were White, 7.6% Black or African American. 21.0% were Hispanic. 6% of patients had eGFR<60 mL/min/1.73m². The mean BMI was approximately 30.4 kg/m².

At the end of 26 weeks, TRESIBA provided greater reduction in mean HbA1c compared to sitagliptin (p < 0.001). See Table 13.

Table 13: Results at Week 26 in a Trial Comparing TRESIBA to Sitagliptin in Patients with Type 2 Diabetes Mellitus on OADs*

	TRESIBA + OAD(s)*	Sitagliptin + OAD(s)*
N	225	222
HbA _{1c} (%)		
Baseline	8.8	9.0
End of trial	7.2	7.7
Adjusted mean change from baseline**	-1.52	-1.09
Estimated treatment difference [95%CI] TRESIBA - Sitagliptin	-0.43 [-0.63	1;-0.24] ¹
Proportion Achieving HbA _{1c} < 7% at Trial End	40.9%	27.9%
FPG (mg/dL)		

^{**}The change from baseline to end of treatment visit in HbA_{1c} was analysed using ANOVA with treatment, region, sex, and anti-diabetic treatment at screening as fixed effects, and age and baseline HbA_{1c} as covariates.

In Study H, there were 16.1% of subjects in the TRESIBA and 14.5% Insulin glargine arms for whom data was missing at the time of the HbA_{1c} measurement.

Baseline	170	179
End of trial	112	154
Adjusted mean change	-61.4	-22.3
from baseline		
Daily insulin dose		
Baseline mean	10 U	N/A
Mean dose after 26 weeks	43 U	N/A

OAD: oral antidiabetic agent

16 HOW SUPPLIED/STORAGE AND HANDLING

16.1 How Supplied

935

936

937

938

939

940

941 942

943

944

945

946 947

948

949

950

951

952

953954

955

958959

960

964

TRESIBA is available as a clear and colorless solution in the following package sizes (see Table 14).

Table 14 Presentations of TRESIBA

TRESIBA	Total	Concentration	Total units	NDC	Max dose	Dose	Pack
	volume		available in	number	per	increment	Siz
			presentation		injection		_
U-100 FlexTouch	3 mL	100 units/mL	300 Units	0169-	80 Units	1 Unit	5 pens
				2660-15			
U-200 FlexTouch	3 mL	200 units/mL	600 Units	0169-	160 Units	2 Unit	3 pens
				2550-13			

16.2 Recommended Storage

Unused TRESIBA should be stored between 36°F to 46°F (2°C and 8°C). Do not store in the freezer or directly adjacent to the refrigerator cooling element. Do not freeze. Do not use TRESIBA if it has been frozen.

Unopened FlexTouch disposable prefilled pen:

Not in-use (unopened) TRESIBA disposable prefilled pen should be stored in a refrigerator (36°F - 46°F [2°C - 8°C]). Discard after expiration date.

Open (In-Use) FlexTouch disposable prefilled pen:

- The in-use TRESIBA FlexTouch pen should NOT be refrigerated but should be kept at room
- temperature (below 86°F [30°C]) away from direct heat and light. The opened (in-use)
- TRESIBA FlexTouch pen may be used for up to 56 days (8 weeks) after being opened, if it is

kept at room temperature.

The storage conditions are summarized in Table 15:

The change from baseline to end of treatment visit in HbA_{1c} was analysed using ANOVA with treatment, region, sex, and anti-diabetic treatment at screening as fixed effects, and age and baseline HbA_{1c} as covariates.

In Study I, there were 20.9% of subjects in the TRESIBA and 22.5% Sitagliptin arms for whom data was missing at the time of the HbA_{1c} measurement.

¹p <0.001; 1-sided p-value evaluated at 2.5% level for superiority

Table 15: Storage Conditions for TRESIBA FlexTouch

	Not in-use (unopened)	Not in-use (unopened)	In-use (opened)
	Refrigerated (36°F - 46°F [2°C - 8°C])	Room Temperature (below 86°F [30°C])	Room Temperature (below 86°F [30°C])
3 mL TRESIBA U-100 FlexTouch	Until expiration date	56 days (8 weeks)	56 days (8 weeks) (Do not refrigerate)
3 mL TRESIBA U-200 FlexTouch	Until expiration date	56 days (8 weeks)	56 days (8 weeks) (Do not refrigerate)

17 PATIENT COUNSELING INFORMATION

See FDA-Approved Patient Labeling (Patient Information and Instructions for Use)

Never Share a TRESIBA FlexTouch Pen Between Patients

Advise patients that they should never share a TRESIBA FlexTouch, pen device with another person, even if the needle is changed, because doing so carries a risk for transmission of blood-borne pathogens [see Warnings and Precautions (5.1)].

Hyperglycemia or Hypoglycemia

Inform patients that hypoglycemia is the most common adverse reaction with insulin. Inform patients of the symptoms of hypoglycemia. Inform patients that the ability to concentrate and react may be impaired as a result of hypoglycemia. This may present a risk in situations where these abilities are especially important, such as driving or operating other machinery. Advise patients who have frequent hypoglycemia or reduced or absent warning signs of hypoglycemia to use caution when driving or operating machinery.

Advise patients that changes in insulin regimen can predispose to hyper- or hypoglycemia. Advise patients that changes in insulin regimen should be made under close medical supervision [see Warnings and Precautions (5.2)].

Medication errors

Inform patients to always check the insulin label before each injection [see Warnings and Precautions (5.4)]. TRESIBA FlexTouch pen is available in concentrations of 100 units/mL or 200 units/mL.

Inform patients that the dose counter of TRESIBA FlexTouch pen shows the number of units of TRESIBA to be injected. NO dose re-calculation is required [see Dosage and Administration (2.2)].

Instruct patients that when injecting TRESIBA, they must press and hold down the dose button until the dose counter shows 0 and then keep the needle in the skin and count slowly to 6. When the dose counter returns to 0, the prescribed dose is not completely delivered until 6 seconds later. If the needle is removed earlier, they may see a stream of insulin coming from the needle tip. If so, the full dose will not be delivered (a possible under-dose may occur by as much as 20%), and they should increase the frequency of checking their blood glucose levels and possible additional insulin administration may be necessary.

1004 1005 1006

1007

1008 1009

998

999

1000

1001

1002

1003

• If 0 does not appear in the dose counter after continuously pressing the dose button, the patient may have used a blocked needle. In this case they would **not** have received **any** insulin – even though the dose counter has moved from the original dose that was set.

1010 1011

• If the patient did have a blocked or damaged needle, instruct them to change the needle as described in Step 15 of the Instructions for Use and repeat all steps in the IFU starting with a new needle and the Section Preparing your TRESIBA FlexTouch Pen. Make sure the patient selects the full dose needed.

1013 1014

1012

If patients routinely do not hold the needle under the skin as recommended, the patient may need to slightly increase the dialed insulin dose to achieve the patient's glycemic targets.

1015 1016

Instruct patients to not re-use needles. A new needle must be attached before each injection. 1017 Reuse of needles increases the risk of blocked needles which may cause under-dosing or 1018

1019 overdosing.

1020 1021

Instruct Patients to never use a syringe to remove TRESIBA from the FlexTouch disposable insulin prefilled pen.

1022 1023 1024

Administration

- 1025 TRESIBA must only be used if the solution is clear and colorless with no particles visible.
- Patients must be advised that TRESIBA must NOT be diluted or mixed with any other insulin or 1026 solution [see Dosage and Administration (2.1)]. 1027

1028

1029

1030 1031

1032

1033

1034

Management of Hypoglycemia and Handling of Special Situations

Patients should be instructed on self-management procedures including glucose monitoring, proper injection technique, and management of hypoglycemia and hyperglycemia. Patients must be instructed on handling of special situations such as intercurrent conditions (illness, stress, or emotional disturbances), an inadequate or skipped insulin dose, inadvertent administration of an increased insulin dose, inadequate food intake, and skipped meals [see Warnings and *Precautions* (5.3)].

1035 1036 1037

Refer patients to the TRESIBA "Patient Information" for additional information about the potential side effects of insulin therapy, including lipodystrophy (and the need to rotate injection sites within the same body region), weight gain, allergic reactions, and hypoglycemia.

1039 1040 1041

1038

Women of Reproductive Potential

Advise patients to inform their health care professional if they are pregnant or are contemplating 1042 1043 pregnancy.

1044	
1045	
1046	
1047	Rx Only
1048	
1049	Date of Issue:
1050	Version:
1051	
1052	Novo Nordisk [®] , TRESIBA [®] , FlexTouch [®] , LEVEMIR [®] , NOVOLOG [®] , NovoFine [®] and NovoTwist [®]
1053	are registered trademarks of Novo Nordisk A/S.
1054	
1055	© 20XX Novo Nordisk
1056	
1057	TRESIBA® is covered by US Patent No. 7,615,532 and other patents pending.
1058	FlexTouch® is covered by US Patent Nos. 6,899,699, 7,686,786, 8,672,898, 8,684,969,
1059	8,920,383, D724,721, D734,450 and other patents pending.
1060	
1061	Manufactured by:
1062	Novo Nordisk A/S
1063	DK-2880 Bagsvaerd, Denmark
1064	
1065	For information about TRESIBA contact:
1066	Novo Nordisk Inc.
1067	800 Scudders Mill Road
1068	Plainsboro, NJ 08536
1069	
1070	1-800-727-6500
1071	
1072	www.novonordisk-us.com

Patient Information TRESIBA® (tre-SI-bah)

(insulin degludec injection)

Do not share your TRESIBA FlexTouch insulin delivery device with other people, even if the needle has changed. You may give other people a serious infection, or get a serious infection from them.

What is TRESIBA?

- TRESIBA is a man-made insulin that is used to control high blood sugar in adults with diabetes mellitus.
- TRESIBA is not for people with diabetic ketoacidosis (increased ketones in the blood or urine).
- TRESIBA is available in 2 concentrations: The 100 units/mL pen can be injected from 1 to 80 units in a single injection, in increments of 1 unit. The 200 units/mL pen can be injected from 2 to 160 units in a single injection, in increments of 2 units.
- It is not known if TRESIBA is safe and effective in children under 18 years of age.

Who should not take TRESIBA?

Do not take TRESIBA if you:

- are having an episode of low blood sugar (hypoglycemia).
- have an allergy to TRESIBA or any of the ingredients in TRESIBA.

Before taking TRESIBA, tell your healthcare provider about all your medical conditions including, if you are:

- pregnant, planning to become pregnant, or are breastfeeding.
- taking new prescription or over-the-counter medicines, vitamins, or herbal supplements.

Before you start taking TRESIBA, talk to your healthcare provider about low blood sugar and how to manage it.

How should I take TRESIBA?

- Read the Instructions for Use that come with your TRESIBA.
- Take TRESIBA exactly as your healthcare provider tells you to.
- Do not do any conversion of your dose. The dose counter always shows the selected dose in units. Both the 100 units/mL and 200 units/mL TRESIBA FlexTouch pens are made to deliver your insulin dose in units.
- Know the type and strength of insulin you take. Do not change the type of insulin you take unless your healthcare provider tells you to. The amount of insulin and the best time for you to take your insulin may need to change if you take different types of insulin.
- If you miss or are delayed in taking your dose of TRESIBA:
 - o Take your dose as soon as you remember then continue with your regular dosing schedule.
 - o Make sure there are at least 8 hours between your doses.
- Check your blood sugar levels. Ask your healthcare provider what your blood sugars should be and when you should check your blood sugar levels.
- Do not reuse or share your needles with other people. You may give other people a serious infection or get a serious infection from them.
- **Never** inject TRESIBA into a vein or muscle.
- **Never** use a syringe to remove TRESIBA from the FlexTouch pen.

What should I avoid while taking TRESIBA?

While taking TRESIBA do not:

- Drive or operate heavy machinery, until you know how TRESIBA affects you.
- Drink alcohol or use prescription or over-the-counter medicines that contain alcohol.

What are the possible side effects of TRESIBA?

TRESIBA may cause serious side effects that can lead to death, including:

- Low blood sugar (hypoglycemia). Signs and symptoms that may indicate low blood sugar include:
 - o dizziness or light-headedness o blurred vision o anxiety, irritability, or mood changes

sweating

- slurred speech
- o hunger

confusion

- shakiness
- o headache

- fast heart beat
- Low potassium in your blood (hypokalemia).
- Heart failure. Taking certain diabetes pills called thiazolidinediones or "TZDs" with TRESIBA may cause heart failure in some people. This can happen even if you have never had heart failure or heart problems before. If you already have heart failure, it may get worse while you take TZDs with TRESIBA. Your healthcare provider should monitor you closely while you are taking TZDs with TRESIBA. Tell your healthcare provider if you have any new or worse symptoms of heart failure including shortness of breath, tiredness, swelling of your ankles or feet and sudden weight gain. Treatment with

TZDs and TRESIBA may need to be adjusted or stopped by your healthcare provider if you have new or worse heart failure.

Your insulin dose may need to change because of:

- change in level of physical activity or exercise
- increased stress change in diet illness

weight gain or loss

Common side effects of TRESIBA may include:

serious allergic reactions (whole body reactions), reactions at the injection site, skin thickening or pits at the injection site (lipodystrophy), itching, rash, swelling of your hands and feet, and weight gain.

Recent emergency medical help if you have:

• trouble breathing, shortness of breath, fast heartbeat, swelling of your face, tongue, or throat, sweating, extreme drowsiness, dizziness, confusion.

These are not all the possible side effects of TRESIBA. Call your doctor for medical advice about side effects. You may report side effects to FDA at 1-800-FDA-1088.

General information about the safe and effective use of TRESIBA.

Medicines are sometimes prescribed for purposes other than those listed in a Patient Information leaflet. You can ask your pharmacist or healthcare provider for information about TRESIBA that is written for health professionals. Do not use TRESIBA for a condition for which it was not prescribed. Do not give TRESIBA to other people, even if they have the same symptoms that you have. It may harm them.

What are the ingredients in TRESIBA?

Active Ingredient: insulin degludec

Inactive Ingredients: zinc, metacresol, glycerol, phenol, and water for injection. Hydrochloric acid or sodium hydroxide may be added.

Manufactured by: Novo Nordisk A/S DK-2880 Bagsvaerd, Denmark

For more information, go to www.novonordisk-us.com or call 1-800-727-6500.

This Patient Information has been approved by the U.S. Food and Drug Administration

Revised: 09/2015

Instructions for Use

TRESIBA® (tre-SI-bah) FlexTouch® Pen 100 units/mL

(insulin degludec injection)

- Do not share your TRESIBA FlexTouch Pen with other people, even if the needle is changed. You may give other people a serious infection, or get a serious infection from them.
- TRESIBA FlexTouch Pen 100 units/mL ("Pen") is a prefilled disposable pen containing 300 units of TRESIBA (insulin degludec injection) 100 units/mL insulin. You can inject from 1 to 80 units in a single injection. The units can be increased by 1 unit at a time.
- This Pen is not recommended for use by the blind or visually impaired without the assistance of a person trained in the proper use of the product.

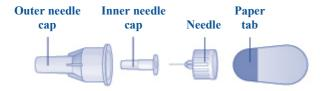
Supplies you will need to give your TRESIBA injection:

- TRESIBA FlexTouch Pen
- a new NovoFine or NovoTwist needle
- · alcohol swab
- a sharps container for throwing away used Pens and needles. See "After your injection" at the end of these instructions.

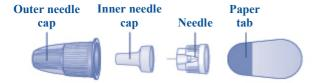
Preparing your TRESIBA FlexTouch Pen:

- · Wash your hands with soap and water.
- Before you start to prepare your injection, check the TRESIBA FlexTouch Pen label to make sure you are taking the right type of insulin. This is especially important if you take more than 1 type of insulin.
- TRESIBA should look clear and colorless. **Do not** use TRESIBA if it is cloudy or colored.
- Do not use TRESIBA past the expiration date printed on the label or 56 days after you start using the Pen.
- Always use a new needle for each injection to help ensure sterility and prevent blocked needles.
 Do not reuse or share needles with another person. You may give other people a serious infection, or get a serious infection from them.

NovoFine®



NovoTwist®

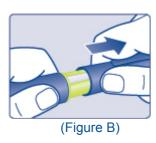




(Figure A)

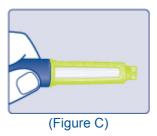
Step 1:

• Pull Pen cap straight off (See Figure B).



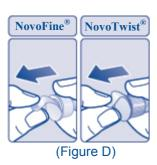
Step 2:

• Check the liquid in the Pen (See Figure C). TRESIBA should look clear and colorless. Do not use it if it looks cloudy or colored.



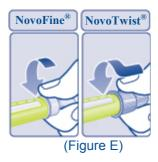
Step 3:

- · Select a new needle.
- Pull off the paper tab from the outer needle cap (See Figure D).



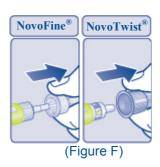
Step 4:

• Push the capped needle straight onto the Pen and twist the needle on until it is tight (See Figure E).




Step 5:

• Pull off the outer needle cap. **Do not** throw it away (See Figure F).



Step 6:

• Pull off the inner needle cap and throw it away (See Figure G).



(Figure G)

Priming your TRESIBA FlexTouch Pen:

Step 7:

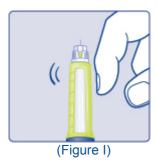
• Turn the dose selector to select 2 units (See Figure H).



(Figure H)

Step 8:

• Hold the Pen with the needle pointing up. Tap the top of the Pen gently a few times to let any air bubbles rise to the top (See Figure I).



Step 9:

- Hold the Pen with the needle pointing up. Press and hold in the dose button until the dose counter shows "0". The "0" must line up with the dose pointer.
- A drop of insulin should be seen at the needle tip (See Figure J).
- o If you **do not** see a drop of insulin, repeat steps 7 to 9, no more than 6 times.
- o If you still do not see a drop of insulin, change the needle and repeat steps 7 to 9.



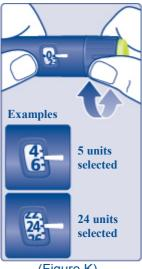
Selecting your dose:

Step 10:

TRESIBA FlexTouch Pen 100 units/mL is made to deliver the number of insulin units that your healthcare provider prescribed. Do not perform any dose conversion.

Check to make sure the dose selector is set at 0.

- Turn the dose selector to select the number of units you need to inject. The dose pointer should line up with your dose (See Figure K).
 - o If you select the wrong dose, you can turn the dose selector forwards or backwards to the correct
 - o The even numbers are printed on the dial.
 - o The odd numbers are shown as lines.



(Figure K)

• The TRESIBA FlexTouch Pen insulin scale will show you how much insulin is left in your Pen (See Figure L).



- To see how much insulin is left in your TRESIBA FlexTouch Pen:
 - o Turn the dose selector until it stops. The dose counter will line up with the number of units of insulin that is left in your Pen. If the dose counter shows 80, there are at least 80 units left in your Pen.
 - If the dose counter shows less than 80, the number shown in the dose counter is the number of units left in your Pen.

Giving your injection:

- Inject your TRESIBA exactly as your healthcare provider has shown you. Your healthcare provider should tell you if you need to pinch the skin before injecting.
- TRESIBA can be injected under the skin (subcutaneously) of your upper legs (thighs), upper arms, or stomach area (abdomen).
- · Change (rotate) your injection sites within the area you choose for each dose. Do not use the same injection site for each injection.

Step 11:

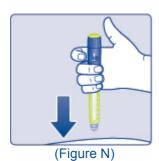
• Choose your injection site and wipe the skin with an alcohol swab (See Figure M). Let the injection site dry before you inject your dose.



(Figure M)

Step 12:

- Insert the needle into your skin (See Figure N).
 - o **Make sure you can see the dose counter. Do not** cover it with your fingers, this can stop your injection.



Step 13:

- Press and hold down the dose button until the dose counter shows "0" (See Figure O).
 - o The "0" must line up with the dose pointer. You may then hear or feel a click.



(Figure O)

- Keep the needle in your skin after the dose counter has returned to "0" and slowly count to 6 (See Figure P).
- o When the dose counter returns to "0", you will not get your full dose until 6 seconds later.
- o If the needle is removed before you count to 6, you may see a stream of insulin coming from the needle tip.
- o If you see a stream of insulin coming from the needle tip you will not get your full dose. If this happens you should check your blood sugar levels more often because you may need more insulin.

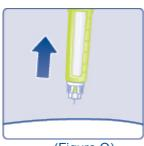


(Figure P)

Step 14:

• Pull the needle out of your skin (See Figure Q).

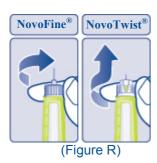
o If you see blood after you take the needle out of your skin, press the injection site lightly with a piece of gauze or an alcohol swab. Do not rub the area.



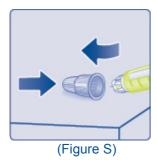
(Figure Q)

Step 15:

- Carefully remove the needle from the Pen and throw it away (See Figure R).
 - o Do not recap the needle. Recapping the needle can lead to needle stick injury.



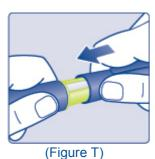
If you do not have a sharps container, carefully slip the needle into the outer needle cap (See Figure S). Safely remove the needle and throw it away as soon as you can.



o **Do not** store the Pen with the needle attached. Storing without the needle attached helps prevent leaking, blocking of the needle, and air from entering the Pen.

Step 16:

Replace the Pen cap by pushing it straight on (See Figure T).



After your injection:

- Put your used TRESIBA FlexTouch Pen and needles in a FDA-cleared sharps disposal container right away after use. Do not throw away (dispose of) loose needles and Pens in your household trash.
- If you do not have a FDA-cleared sharps disposal container, you may use a household container that is:
 o made of a heavy-duty plastic
 - o can be closed with a tight-fitting, puncture-resistant lid, without sharps being able to come out
 - o upright and stable during use
 - o leak-resistant
 - o properly labeled to warn of hazardous waste inside the container
- When your sharps disposal container is almost full, you will need to follow your community guidelines for the right way to dispose of your sharps disposal container. There may be state or local laws about how you should throw away used needles and syringes. Do not reuse or share needles or syringes with another person. For more information about the safe sharps disposal, and for specific information about sharps disposal in the state that you live in, go to the FDA's website at: http://www.fda.gov/safesharpsdisposal.
- Do not dispose of your used sharps disposal container in your household trash unless your community guidelines permit this. Do not recycle your used sharps disposal container.

How should I store my TRESIBA FlexTouch Pen?

Before use:

- Store unused TRESIBA FlexTouch Pens in the refrigerator at 36°F to 46°F (2°C to 8°C).
- Do not freeze TRESIBA. Do not use TRESIBA if it has been frozen.
- Unused Pens may be used until the expiration date printed on the label, if kept in the refrigerator.

Pen in use:

- Store the Pen you are currently using out of the refrigerator below 86°F.
- Keep TRESIBA away from heat or light.

Reference ID: 3825141

• The TRESIBA FlexTouch Pen you are using should be thrown away after 56 days, even if it still has insulin left in it and the expiration date has not passed.

General Information about the safe and effective use of TRESIBA.

- Keep TRESIBA FlexTouch Pens and needles out of the reach of children.
- Always use a new needle for each injection.
- **Do not** share TRESIBA FlexTouch Pens or needles with other people. You may give other people a serious infection, or get a serious infection from them.

This Instructions for Use has been approved by the U.S. Food and Drug Administration.

Manufactured by:

Novo Nordisk A/S DK-2880 Bagsvaerd, Denmark

Revised: 09/2015





For more information go to www.TRESIBA.com

© 201X Novo Nordisk



Reference ID: 3825141

Instructions for Use

TRESIBA® (tre-SI-bah) FlexTouch® Pen 200 units/mL

(insulin degludec injection)

- Do not share your TRESIBA FlexTouch Pen with other people, even if the needle is changed. You may give other people a serious infection, or get a serious infection from them.
- TRESIBA FlexTouch Pen 200 units/mL ("Pen") is a prefilled disposable pen containing 600 units of TRESIBA (insulin degludec injection) 200 units/mL insulin. You can inject from 2 to 160 units in a single injection. The units can be increased by 2 units at a time.
- This Pen is not recommended for use by the blind or visually impaired without the assistance of a person trained in the proper use of the product.

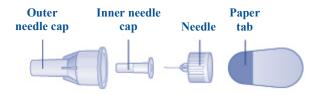
Supplies you will need to give your TRESIBA injection:

- TRESIBA FlexTouch Pen
- a new NovoFine or NovoTwist needle
- alcohol swab
- a sharps container for throwing away used Pens and needles. See "After your injection" at the end of these instructions.

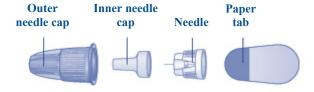
Preparing your TRESIBA FlexTouch Pen:

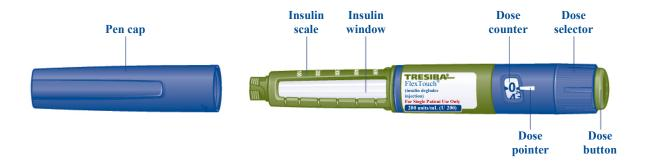
- Wash your hands with soap and water.
- Before you start to prepare your injection, check the TRESIBA FlexTouch Pen label to make sure you are taking the right type of insulin. This is especially important if you take more than 1 type of insulin.
- TRESIBA should look clear and colorless. Do not use TRESIBA if it is cloudy or colored.
- **Do not** use TRESIBA past the expiration date printed on the label or 56 days after you start using the Pen.
- Always use a new needle for each injection to help ensure sterility and prevent blocked needles. Do not reuse or share needles with another person. You may give other people a serious infection, or get a serious infection from them.

NovoFine[®]



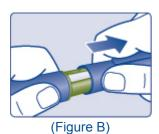
NovoTwist®





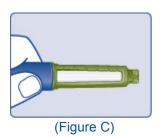
Step 1:

• Pull Pen cap straight off (See Figure B).



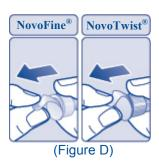
Step 2:

• Check the liquid in the Pen (See Figure C). TRESIBA should look clear and colorless. Do not use it if it looks cloudy or colored.



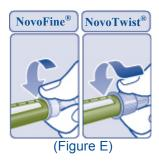
Step 3:

- · Select a new needle.
- Pull off the paper tab from the outer needle cap (See Figure D).



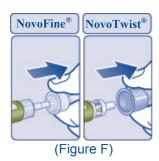
Step 4:

• Push the capped needle straight onto the Pen and twist the needle on until it is tight (See Figure E).



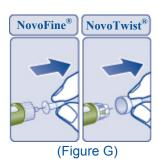
Step 5:

• Pull off the outer needle cap. **Do not** throw it away (See Figure F).



Step 6:

• Pull off the inner needle cap and throw it away (See Figure G).



Priming your TRESIBA FlexTouch Pen:

Step 7:

Turn the dose selector to **select 2 units** (See Figure H).



(Figure H)

Step 8:

Hold the Pen with the needle pointing up. Tap the top of the Pen gently a few times to let any air bubbles rise to the top (See Figure I).



Step 9:

- Hold the Pen with the needle pointing up. Press and hold in the dose button until the dose counter shows "0". The "0" must line up with the dose pointer.
- A drop of insulin should be seen at the needle tip (See Figure J).
 - o If you **do not** see a drop of insulin, repeat steps 7 to 9, no more than 6 times.
 - o If you **still do not** see a drop of insulin, change the needle and repeat steps 7 to 9.



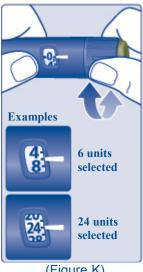
Selecting your dose:

Step 10:

TRESIBA FlexTouch Pen 200 units/mL is made to deliver the number of insulin units that your healthcare provider prescribed. Do not perform any dose conversion.

Check to make sure the dose selector is set at 0.

- Turn the dose selector to select the number of units you need to inject. The dose pointer should line up with your dose (See Figure K).
 - olf you select the wrong dose, you can turn the dose selector forwards or backwards to the correct dose.
 - oEach line on the dial is an even number.



(Figure K)

 The TRESIBA FlexTouch Pen insulin scale will show you how much insulin is left in your Pen (See Figure L).



(Figure L)

- To see how much insulin is left in your TRESIBA FlexTouch Pen:
 - Turn the dose selector until it stops. The dose counter will line up with the number of units
 of insulin that is left in your Pen. If the dose counter shows 160, there are at least 160
 units left in your Pen.
 - If the dose counter shows less than 160, the number shown in the dose counter is the number of units left in your Pen.

Giving your injection:

- Inject your TRESIBA exactly as your healthcare provider has shown you. Your healthcare provider should tell you if you need to pinch the skin before injecting.
- TRESIBA can be injected under the skin (subcutaneously) of your upper legs (thighs), upper arms, or stomach area (abdomen).
- Change (rotate) your injection sites within the area you choose for each dose. Do not use the same injection site for each injection.

Step 11:

• Choose your injection site and wipe the skin with an alcohol swab (See Figure M). Let the injection site dry before you inject your dose.



(Figure M)

Step 12:

- Insert the needle into your skin (See Figure N).
 - Make sure you can see the dose counter. Do not cover it with your fingers, this can stop your injection.



(Figure N)

Step 13:

- Press and hold down the dose button until the dose counter shows "0" (See Figure O).
 - The "0" must line up with the dose pointer. You may then hear or feel a click.



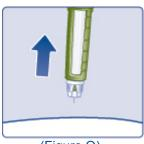
(Figure O)

- Keep the needle in your skin after the dose counter has returned to "0" and slowly count to 6 (See Figure P).
 - When the dose counter returns to "0", you will not get your full dose until 6 seconds later.
 - If the needle is removed before you count to 6, you may see a stream of insulin coming from the needle tip.
 - If you see a stream of insulin coming from the needle tip you will not get your full dose.
 If this happens you should check your blood sugar levels more often because you may need more insulin.



Step 14:

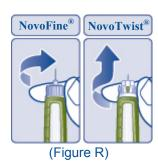
- Pull the needle out of your skin (See Figure Q).
 - o If you see blood after you take the needle out of your skin, press the injection site lightly with a piece of gauze or an alcohol swab. **Do not** rub the area.



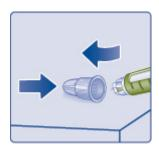
(Figure Q)

Step 15:

- Carefully remove the needle from the Pen and throw it away (See Figure R).
 - o **Do not** recap the needle. Recapping the needle can lead to needle stick injury.



• If you **do not** have a sharps container, carefully slip the needle into the outer needle cap (See Figure S). Safely remove the needle and throw it away as soon as you can.

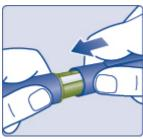


(Figure S)

 Do not store the Pen with the needle attached. Storing without the needle attached helps prevent leaking, blocking of the needle, and air from entering the Pen.

Step 16:

Replace the Pen cap by pushing it straight on (See Figure T).



(Figure T)

After your injection:

- Put your used TRESIBA FlexTouch Pen and needles in a FDA-cleared sharps disposal container right away after use. Do not throw away (dispose of) loose needles and Pens in your household trash.
- If you do not have a FDA-cleared sharps disposal container, you may use a household container that is:
 - o made of a heavy-duty plastic
 - can be closed with a tight-fitting, puncture-resistant lid, without sharps being able to come out
 - o upright and stable during use
 - o leak-resistant
 - o properly labeled to warn of hazardous waste inside the container
- When your sharps disposal container is almost full, you will need to follow your community guidelines for the right way to dispose of your sharps disposal container. There may be state or local laws about how you should throw away used needles and syringes. Do not reuse or share needles or syringes with another person. For more information about the safe sharps disposal, and for specific information about sharps disposal in the state that you live in, go to the FDA's website at: http://www.fda.gov/safesharpsdisposal.
- Do not dispose of your used sharps disposal container in your household trash unless your community guidelines permit this. Do not recycle your used sharps disposal container.

How should I store my TRESIBA FlexTouch Pen?

Before use:

- Store unused TRESIBA FlexTouch Pens in the refrigerator at 36°F to 46°F (2°C to 8°C).
- Do not freeze TRESIBA. Do not use TRESIBA if it has been frozen.
- Unused Pens may be used until the expiration date printed on the label, if kept in the refrigerator.

Pen in use:

- Store the Pen you are currently using out of the refrigerator below 86°F.
- · Keep TRESIBA away from heat or light.
- The TRESIBA FlexTouch Pen you are using should be thrown away after 56 days, even if it still
 has insulin left in it and the expiration date has not passed.

General Information about the safe and effective use of TRESIBA.

- Keep TRESIBA FlexTouch Pens and needles out of the reach of children.
- Always use a new needle for each injection.
- **Do not** share TRESIBA FlexTouch Pens or needles with other people. You may give other people a serious infection, or get a serious infection from them.

This Instructions for Use has been approved by the U.S. Food and Drug Administration.

Manufactured by:

Novo Nordisk A/S DK-2880 Bagsvaerd, Denmark

Revised: 09/2015





For more information go to www.TRESIBA.com

© 201x Novo Nordisk

