

For head, neck, and small prep areas Surgical Solution Applicator is sterile if package is intact Non-sterile Solution

Patient Preoperative Skin Preparation Isopropyl Alcohol (70% v/v) Solution

[™]b16∂e1UZ

esU elpniS

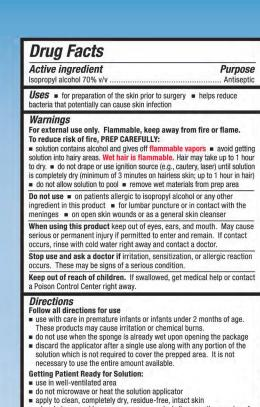
Single Use

ZuraGard[™]

Isopropyl Alcohol (70% v/v) Solution **Patient Preoperative Skin Preparation**

Non-sterile Solution Applicator is sterile if package is intact Surgical Solution For head, neck, and small prep areas

> BLUE **10.5 mL APPLICATORS**



when hair removal is necessary, use a surgical clipper on the mon

If a wet shave is used, thoroughly remove all so

Drug Facts (continued) ating the Applicator: package: do not touch sponge pplicator with the sponge down. Depress the end cap/butt release the antiseptic, solution will flow into the sponge. en Applying Solution tely wet the treatment area with antiseptic ry surgical sites (such as the abdomen or arm): se repeated back-and-forth strokes for 30 seconds noist surgical sites (such as inguinal fold): se repeated back-and-forth strokes for 2 minutes to not allow solution to pool; tuck prep towels to absorb solution, ar avoid getting solution into hairy areas. Wet hair is flammable. Hair may take up to 1 hour to dry. After Applying Solution: reduce the risk of fire, wait until solution is completely dr ninimum of 3 minutes on hairless skin; up to 1 hour in hair)
 While Waiting for Solution to Completely Dry:

 a do not drape or use ignition source (e.g., cautery, laser)

 check for pooled solution. Use sterile gauze to soak up pooled solution
 Do not blot or wipe away because it may remove solution from skin. ove wet materials from prep area. Replace if necessary. r Solution is Completely Dry: o reduce the risk of fire, begin draping and/or using cautery only after solution is completely dry and all wet materials are removed f incise drapes are used, apply directly to dry prep

ply dressing following standard practices

Other information = store between $15-30^{\circ}C$ (59-86°F) = avoid free ind excessive heat above $40^{\circ}C$ ($104^{\circ}F$) = the tint will slowly fade from

Inactive ingredients citric acid, methylene blue, methylparabe propylparaben, purified water USP, trisodium citrate

Questions? call 1-800-###-#### (M-F 8AM-5PM CST).

ap and water, or alcohol may be used to remove tint if desired

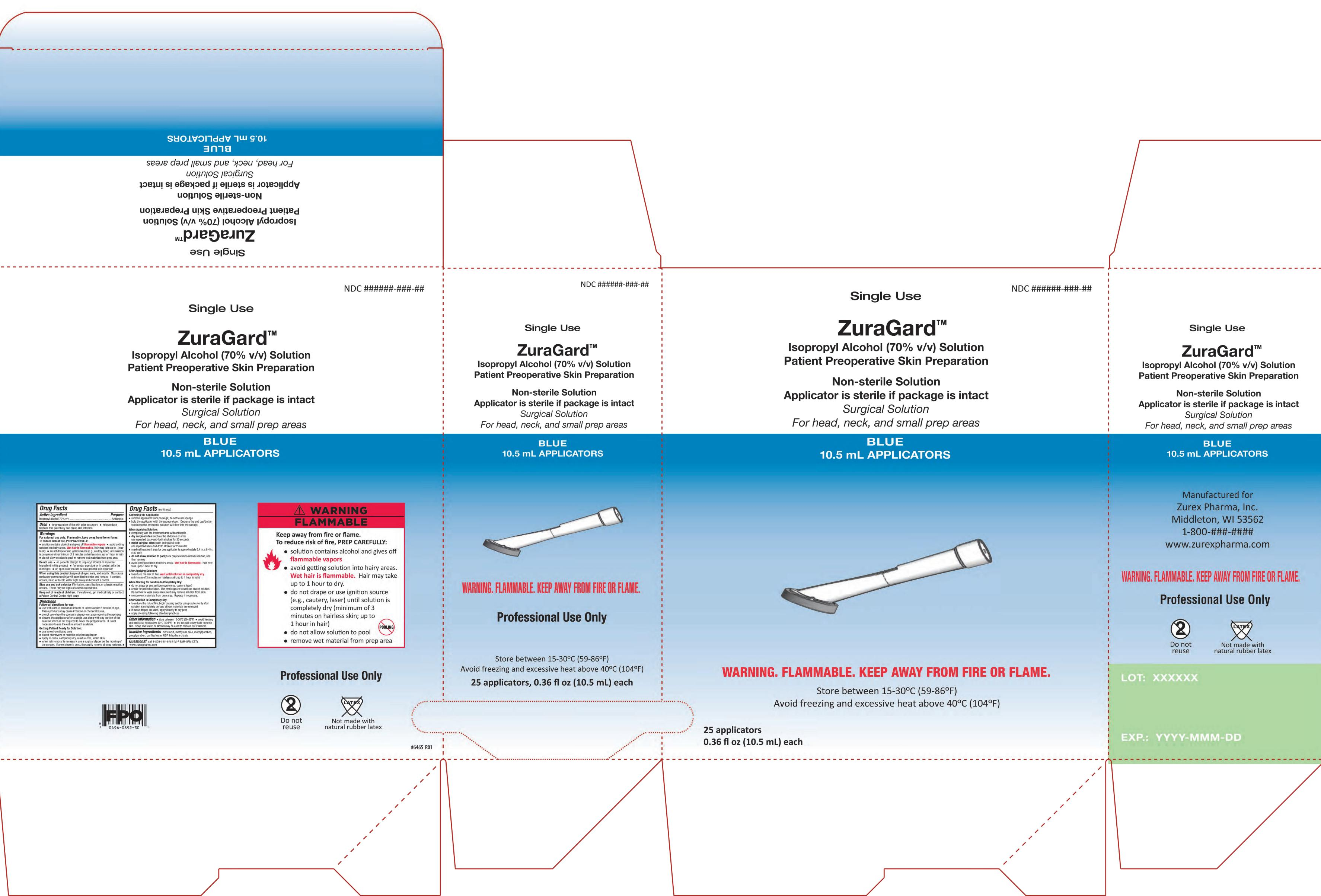
FLAMMABLE Keep away from fire or flame. To reduce risk of fire, PREP CAREFULLY: • solution contains alcohol and gives off flammable vapors • avoid getting solution into hairy areas.

- Wet hair is flammable. Hair may take up to 1 hour to dry. • do not drape or use ignition source
- (e.g., cautery, laser) until solution is completely dry (minimum of 3 minutes on hairless skin; up to 1 hour in hair)
- do not allow solution to pool • remove wet material from prep area

Professional Use Only







NDC ######-###-##

Single Use

ZuraGard[™] Isopropyl Alcohol (70% v/v) Solution **Patient Preoperative Skin Preparation**

Non-sterile Solution Applicator is sterile if package is intact Surgical Solution For head, neck, and small prep areas

> BLUE **10.5 mL APPLICATORS**

Manufactured for Zurex Pharma, Inc. Middleton, WI 53562 1-800-###-#### www.zurexpharma.com

NARNING. FLAMMABLE. KEEP AWAY FROM FIRE OR FLAME.

Professional Use Only



reuse



LOT: XXXXXX

EXP.: YYYY-MMM-DD

Single Use NDC ######-###-###

ZuraGardTM Isopropyl Alcohol (70% v/v) Solution Patient Preoperative Skin Preparation

Non-sterile Solution Applicator is sterile if package is intact Surgical Solution For head, neck, and small prep areas

BLUE

10.5 mL (0.36 fl oz) APPLICATOR WARNING, FLAMMABLE. KEEP AWAY FROM FIRE OR FLAME.

Active ingredient	Purpose
sopropyl alcohol 70% v/v	Antisepti
Uses - or preparation o the skin prior to surg	ery - helps reduce bacteria that potentially can cause skin in ection
PREP CAREFULLY: • solution contains alcohol and gives o flammat flammable. Hair may take up to 1 hour to dry - c	ep away from fire or flame. To reduce risk of fire, ole vapors - avoid getting solution into hairy areas Wet hair is do not drape or use ignition source (e g , cautery, laser) until solutior less skin up to 1 hour in hair) - do not allow solution to pool - remov
Do not use • on patients allergic to isopropyl alcohol or any o with the meninges • on open skin wounds or as a	other ingredient in this product - or lumbar puncture or in contact a general skin cleanser
When using this product keep out o eyes, ear to enter and remain contact occurs, rinse with	s, and mouth May cause serious or permanent injury i permitted cold water right away and contact a doctor
condition	ation, or allergic reaction occurs hese may be signs o a serious
Keep out o reach o children. swallowed, g	et medical help or contact a Poison Control Center right away
chemical burns do not use when the sponge is already wet upon discard the applicator a ter a single use along w prepped area t is not necessary to use the en Getting Patient Ready or Solution: use in well-ventilated area do not microwave or heat the solution applicator apply to clean, completely dry, residue- ree, int when hair removal is necessary, use a surgical thoroughly remove all soap residues Activating the Applicator: remove applicator rom package do not touch	with any portion of the solution which is not required to cover the tire amount available or act skin I clipper on the morning of the surgery a wet shave is used,
 completely wet the treatment area with antisep dry surgical sites (such as the abdomen or arm moist surgical sites (such as inguinal old) use maximal treatment area or one applicator is ap do not allow solution to pool tuck prep towels t avoid getting solution into hairy areas Wet hai A ter Applying Solution: 	 use repeated back-and- orth strokes or 30 seconds repeated back-and- orth strokes or 2 minutes oproximately 8 4 in x 8 4 in (457 cm²) to absorb solution, and then remove ir is flammable. Hair may take up to 1 hour to dry
 do not drape or use ignition source (e g , caute check or pooled solution Use sterile gauze to remove solution rom skin remove wet materials rom prep area Replace A ter Solution is Completely Dry: 	ry, laser) soak up pooled solution Do not blot or wipe away because it may i necessary using cautery only a ter solution is completely dry and all wet

apply dressing ollowing standard practices	
Other information - store between 15-30°C (59-86°) - ave (104°) - the tint will slowly ade rom the skin Soap and water, or alc	cold reezing and excessive heat above 40°C cohol may be used to remove tint i desired
Inactive ingredients citric acid, methylene blue, methylpa trisodium citrate	araben, propylparaben, puri ied water USP,
Questions? call 1 800 ### #### (M F 8AM 5PM CST) www zurexpharma com
,	S0010v05



Single Use

NDC ######-###-##

ZuraGard™

Isopropyl Alcohol (70% v/v) Solution Patient Preoperative Skin Preparation

Non-sterile Solution

Applicator is sterile if package is intact

Surgical Solution For head, neck, and small prep areas

BLUE

10.5 mL (0.36 fl oz) APPLICATOR

Professional Use Only



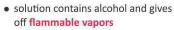
natural rubber latex

A WARNING

Do not

reuse

Keep away from fire or flame. To reduce risk of fire, PREP CAREFULLY:



- avoid getting solution into hairy areas. Wet hair is flammable. Hair may take up to 1 hour to dry.
- do not drape or use ignition source (e.g., cautery, laser) until solution is completely dry (minimum of 3 minutes on hairless skin; up to 1 hour in hair)

hour in hair)
do not allow solution to pool

remove wet material from prep area

Manufactured for Zurex Pharma, Inc. Middleton, WI 53562

69000l Rev01

Drug Facts

Active ingredient Isopropyl alcohol 70% v/v .

Uses = for preparation of the skin prior to surgery = helps reduce bacteria that potentially can cause skin infection

Warnings

For external use only. Flammable, keep away from fire or flame. To reduce risk of fire, PREP CAREFULLY:

solution contains alcohol and gives off flammable vapors = avoid getting solution into hairy areas. Wet hair is flammable. Hair may take up to 1 hour to dry. = do not drape or use ignition source (e.g., cautery, laser) until solution is completely dry (minimum of 3 minutes on hairless skin; up to 1 hour in hair) = do not allow solution to pool = remove wet materials from prep area

Do not use
on patients allergic to isopropyl alcohol or any other ingredient in this product
for lumbar puncture or in contact with the meninges
on open skin wounds or as a general skin cleanser

When using this product keep out of eyes, ears, and mouth. May cause serious or permanent injury if permitted to enter and remain. If contact occurs, rinse with cold water right away and contact a doctor.

Stop use and ask a doctor if irritation, sensitization, or allergic reaction occurs. These may be signs of a serious condition.

Keep out of reach of children. If swallowed, get medical help or contact a Poison Control Center right away.

Directions

Follow all directions for use

- use with care in premature infants or infants under 2 months of age. These products may cause irritation or chemical burns.
- do not use when the sponge is already wet upon opening the package
- discard the applicator after a single use along with any portion of the solution which is not required to cover the prepped area. It is not necessary to use the entire amount available.

Getting Patient Ready for Solution:

- use in well-ventilated area
- do not microwave or heat the solution applicator
- apply to clean, completely dry, residue-free, intact skin
- when hair removal is necessary, use a surgical clipper on the morning of the surgery. If a wet shave is used, thoroughly remove all soap residues.

Activating the Applicator:

- remove applicator from package; do not touch sponge
- hold the applicator with the sponge down. Depress the end cap/button to release the antiseptic, solution will flow into the sponge.

When Applying Solution:

- completely wet the treatment area with antiseptic
- dry surgical sites (such as the abdomen or arm): use repeated back-and-forth strokes for 30 seconds
- moist surgical sites (such as inguinal fold):
- use repeated back-and-forth strokes for 2 minutes
- maximal treatment area for one applicator is approximately 8.4 in. x 8.4 in. (457 cm²)
- do not allow solution to pool; tuck prep towels to absorb solution, and then remove
- avoid getting solution into hairy areas. Wet hair is flammable. Hair may take up to 1 hour to dry.

After Applying Solution:

- to reduce the risk of fire, wait until solution is completely dry
- (minimum of 3 minutes on hairless skin; up to 1 hour in hair)

While Waiting for Solution to Completely Dry:

- do not drape or use ignition source (e.g., cautery, laser)
 check for pooled solution. Use sterile gauze to soak up pooled solution.
- Do not blot or wipe away because it may remove solution from skin.
- remove wet materials from prep area. Replace if necessary.
 After Solution is Completely Days

After Solution is Completely Dry:

- to reduce the risk of fire, begin draping and/or using cautery only after solution is completely dry and all wet materials are removed
- if incise drapes are used, apply directly to dry prep
- apply dressing following standard practices

Other information = store between $15-30^{\circ}C$ ($59-86^{\circ}F$) = avoid freezing and excessive heat above $40^{\circ}C$ ($104^{\circ}F$) = the tint will slowly fade from the skin. Soap and water, or alcohol may be used to remove tint if desired.

Inactive ingredients citric acid, methylene blue, methylparaben, propylparaben, purified water USP, trisodium citrate

Questions? call 1-800-###-#### (M-F 8AM-5PM CST). www.zurexpharma.com

Purpose

This is a representation of an electronic record that was signed electronically. Following this are manifestations of any and all electronic signatures for this electronic record.

/s/

THERESA M MICHELE 04/26/2019 02:38:27 PM

(