CENTER FOR DRUG EVALUATION AND RESEARCH

APPLICATION NUMBER:


215712Orig1s000


LABELING



Reference ID: 4954360





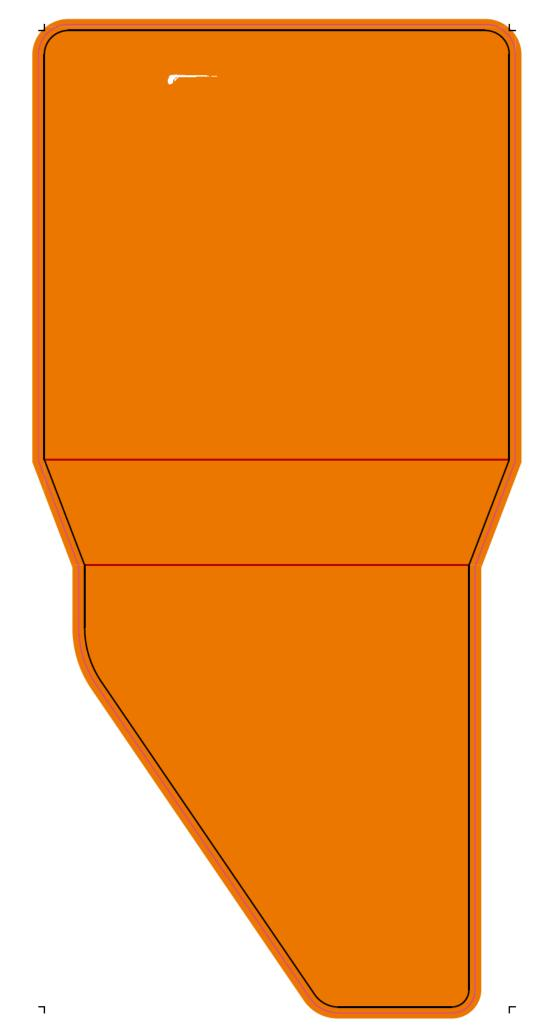


SPRAYS 0.34 FL. OZ. (10.0 mL)

Reference ID: 4954360











72A00 SY J1

A GETTING STARTED



NASONEX™ 24HR Allergy works best at relieving your allergy symptoms when you get a full dose. Here's how to get started, in five easy steps.

1 SHAKE



Shake spray bottle well.



Remove cap.

2 PRIME

Do this when:

- Starting a new bottle
 Bottle has not been used in one week
- Just cleaned nozzle
 Otherwise go to step 3



Aim away from face. Grasp spray bottle as shown. Pump until fine mist appears. Pumped ten times and still no mist? Spray nozzle may be clogged. See KEEP IT CLEAN, other side.

NOTE: There is enough medicine in the bottle to allow for priming sprays plus the number of sprays labeled on the bottle.

3 BLOW



Blow nose gently to clear nostrils.

4 AIM



Close one nostril and put tip of spray nozzle in other nostril.



Put just the tip into your nose.

Aim slightly away from center of nose.

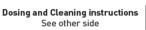
5 BREATHE AND SPRAY



While sniffing gently, press down on spray nozzle once or twice laccording to dosing instructions]. You'll feel a light mist in your nose. Breathe out through your mouth.

Repeat in other nostril.

Wipe spray nozzle with clean tissue and replace cap.



SIDE 1

B DIRECTIONS FOR USE

NASONEX™ 24HR Allergy works best when you use it daily. Here's how to get started.

Children age 2-11



An adult should supervise use Use one spray in each nostril once daily.

Check with your child's doctor if child needs to use NASONEX for longer than two months a year.



Users age 12 or older



Use two sprays in each nostril every day.

WARNING: Do not spray in your eyes. Only for use in your nose.

Other important information for use

- Do not use more than directed.
- If you forget a dose, do **not** double the next dose.
- Do not spray into eyes or mouth.
- If you get the spray in your eyes, rinse well with water.
 If allergy symptoms do not improve after one week, stop using and talk
- to a doctor.
- Do not share this bottle with anyone else as this may spread germs.
- Discard 75 days after first use of the product.

KEEP IT CLEAN

A clean spray nozzle helps ensure a full dose. Clean it weekly, or if it's clogged. Don't try to unblock nozzle with pin or sharp object – that can damage it.



Remove spray nozzle by grasping at base and pulling up.



Rinse under running tap water, and dry at room temperature.



Aim away from your face and gently, but firmly, replace spray nozzle.



If spray nozzle is clogged, soak in warm water. Then repeat steps 2 and 3.

Questions or comments? Call toll-free 1-800-864-9649

Store between 20°-25°C (68°-77°F) Nasonex, the Nasonex logo, the bottle and cap designs, and other design elements are trademarks of Merck Sharp & Dohme Corporation or its affiliates and used under license.

Distributed By **Perrigo**®

Allegan, MI 49010 ©2022. All rights reserved.

SIDE 2

This is a representation of an electronic record that was signed
electronically. Following this are manifestations of any and all
electronic signatures for this electronic record.

/s/

NUSHIN F TODD 03/17/2022 11:49:28 AM